

/2018

ACCESSORIES + APPAREL



# SMOOTHEST BILLINEST

#### THERE IS A **RANGER® FOR YOU**

On the farm, ranch, hunt or the trail, RANGER® fits your needs and lifestyle. Whether it's just you, or your whole crew. RANGER® has seating options for up to six people with no compromise in cargo bed capacity or payload.

#### **INDUSTRY LEADER IN UTILITY SXS**

Every RANGER® we engineer is validated through decades of industry-leading innovation that's driven by customer-influenced design and quality that puts us ahead of the rest.

#### **ULTIMATE** VERSATILITY

Industry-exclusive accessories like the new RANGER Pro Shield™ Cab System and easy-to-install Lock & Ride® accessories mean you can quickly change your RANGER® from a utility work horse to your companion on the hunt or trail.

#### **BUILT TO GET MORE DONE**

RANGER® offers powerful and efficient ProStar® engine options with class-leading towing and payload capability. With its best-in-class ground clearance and legendary ride characteristics, it works hard when you need it most - in any scenario.

# **FIND YOUR MODEL**



RANGER" 570 FIII I-ST7F



RANGER XP 1000 EPS







HIGH LIFTER EDITION



RANGER XP" 1000 EPS

**FULL-SIZE** 

RANGER" DIESEL







XP 1000 FPS



RANGER" DIESEL CREW

# **02** POLARIS ENGINEERED

06 FULL-SIZE

**08** CAB SYSTEMS

18 ROOFS

20 WINDSHIELDS & REAR PANELS

24 DOORS

28 CAR COMFORT

**30** AUDIO

36 STORAGE

39 COOLERS

40 HUNT

44 BUMPERS & GUARDS

46 570 FULL-SIZE ACCESSORIES

### MID-SIZE









RANGER CREW

- 48 MID-SIZE
- **52** CAB SYSTEM
- **56** ROOFS
- 57 noors
- **58** WINDSHIELDS & REAR PANELS
- **62** CAB COMFORT
- **63** BUMPERS & GUARDS
- 64 STORAGE
- **66** HUNT
- 68 COOLERS

### **COMMON ACCESSORIES**



POLARIS" PRO HD SERIES WINCHES



GLACIER" PLOW BLADES - POLY NEW RIGID" LIGHTING



72 PLOWS

78 WHEELS & TIRES

84 LIGHTING

88 OIL/LUBRICANTS/GARAGE

90 GARAGE

98 APPAREL

ACCESSORIES & APPAREL

ENGINEERED WITH

# EXCEPTIONAL

Ensuring Polaris Engineered Accessories<sup>™</sup> fit and work in sync with your machine is the most critical phase of testing and validation. With seamless integration, you can trust that any Polaris<sup>®</sup> accessory you install will enhance your interaction beyond your expectations.





# **DESIGNED**

Only Polaris Engineered Accessories™ are conceived, designed and fabricated in lockstep with the Polaris RANGER® development process. As the vehicle progresses from concept to production, so do the accessories. This ensures a perfect fit and optimal performance.

# TESTED

The Polaris® testing process is rigorous and unforgiving. We put vehicle and accessories through extreme conditions both in the lab and out in the field – in all environments and in locations spanning the continent. If it doesn't pass our standards, it's not ready for your Polaris® vehicle. This means only the best accessories make it to production.

# **TRUSTED**

Developing the best, most premium accessories in the industry is our passion. Polaris® combines decades of industry-leading experience, innovation and off-road expertise. You can have confidence in your Polaris Engineered Accessories™, because we know the lifestyle and live it every day.

# **POLARIS® PARTNERS WITH THE BEST**

We choose our partners carefully, selecting only the best in off-road. Every accessory is rigorously tested and validated by Polaris® standards, to ensure seamless integration and performance.











# ENGINEERED FOR MORE

Leaders never stop pushing for more. An unrelenting pursuit of innovation, performance and unyielding dependability defines *RANGER*° as the Hardest Working. Smoothest Riding.° utility vehicle in the world. Developed and tested along with the 2018 *RANGER* XP° 1000, Polaris Engineered Accessories<sup>™</sup> are designed for seamless integration and simple installation, so riders can leverage the full capabilities of the machine and maximize effeciencies to get more done, year-round.



#### **INTEGRATED** WINCH

Designated mounting points and pre-wired contactors ensure a perfect fit and the strongest place to attach the Polaris Engineered" winch - the most dependable winch for your *RANGER*". With wiring built right into the vehicle, we made this the easiest *RANGER*" winch ever made to install.



#### INTEGRATED PLOW MOUNT

The attachment points for the best-in-class Polaris Glacier® Plow System are integrated right at the factory and feature an innovative drive-up and go installation process.



#### THE TIGHTEST **SEALING CAB**

With the profile channels engineered into the roll cage, body plastics molded to seal and cab accessories designed to keep the elements out, the *RANGER* Pro Shield™ Cab System offers an industry-leading, 3x better dust seal.



#### CARGO BOX VERSATILITY

Lock & Ride® mounting locations allow for limitless customization to let you work the way you want.



#### PLUG & PLAY ELECTRICAL

A revolution in electrical accessory integration, the Polaris Pulse<sup>™</sup> Electrical System allows for a simple plug & play approach for adding power to Polaris Engineered Accessories<sup>™</sup>.






# FUILLSIZE

#### **WORK HARD AND GET IT DONE with**

Polaris Engineered Accessories<sup>™</sup> for your *RANGER*°.

Start with the ultimate in all-season performance and comfort with the best cab components in the industry. Then add in lighting, wheels, tires, a winch, Glacier° plows and more. Find everything you need to outfit your trusted partner for the task at hand.









# BUILD ALL-TERRAIN AND ALL-SEASON PROTECTION THAT NEVER QUITS

POLARIS" CAB SYSTEMS ARE DESIGNED WITH YOUR RANGER" to be the tightest fitting, tightest sealing cab in the industry. With thousands of ways to configure, there is a cab for every  $\textit{RANGER}^{\text{o}}$  to help you gain all-season protection, comfort



Look for RANGER Pro Shield™ Cab System components for ultimate protection and comfort.









**ROOFS** P. 18-19

WINDSHIELDS P. 20-23

REAR PANELS P. 20-23

**DOORS** P. 24-27











INTRODUCING

# RANGER PRO SHIELD

CAB SYSTEM

Designed and engineered alongside the new RANGER XP® 1000, the RANGER Pro Shield™ Cab System exceeds expectations. Each Polaris Engineered<sup>™</sup> cab component has two decades of innovation built into it, and offers the industry's tightest seal in every environment.". Its evolutionary fit and finish complement Lock & Ride® modularity to provide a superior experience every day, year-round, no matter the weather.



Only cab components with the RANGER Pro Shield™ nameplate assemble to provide the industry-leading best dust, water and noise reduction.

# **SUPERIOR INTEGRATION**

#### A FRAME DESIGNED FOR A CAB

All RANGER® cab components fit perfectly to the contours of the RANGER XP® 1000 profile tube cab frame, floor and body panels, allowing for a 360° gasket seal, seamless fit and installation providing unprecedented protection from the elements.

#### 360° GASKET SEALS

Gaskets lining the perimeter of each RANGER Pro Shield™ cab component seal out drafts, dust and moisture from the interior.

#### LOCK & RIDE®

With exclusive Lock & Ride® easy-on, easy-off installation technology. add or remove cab components quickly and efficiently without tools.






BETTER DUST SEAL



RANGER XP® 1000



MIL-STD 810G 510.5 DUST TEST

MIL-STD 810G 506.5 RAIN TEST

3 X BETTER DUST SEAL

15X BETTER RAIN SEAL

WIND TUNNEL TEST

**EX**BETTER NOISE REDUCTION



12

YEAR ROUND COMFORT WITH THE

# RANGER PRO SHIELD SYSTEM









### RANGER PRO SHIELD" CAB COMPONENTS on the RANGER XP® 1000 represent

the best of the best, and keep you going regardless of the weather. Different venting options, from windshields to doors to rear panels, keep you comfortable all day long, in any season, because there are no vacation days when there's work to be done.

#### FEATURED RANGER PRO SHIELD™ CAB COMPONENTS

A. TIP-OUT WINDSHIELD - GLASS 2882874

R LOCK & RIDE PREMTIIM RONE - POLY 288291

C. LOCK & RIDE REAR PANEL-SLIDING GLASS 2879015

D. CRANK WINDOW DOORS - POLY 2882561

E. EXTERIOR DOOR ACCENT PANELS - SUNSET RED METALLIC 2882870-520

14











**KEEP GOING FROM DAWN 'TIL DONE, IN ANY SEASON** with a Polaris *RANGER*° Cab. Outfit your machine with cab components and stay comfortable and out of the elements. From *RANGER*° ClearView Doors to a Lock & Ride° Flip-Down Windshield in Hard Coat Poly, get the visibility necessary to tackle any task in any season.

#### FEATURED RANGER® CAB COMPONENTS

A. LOCK & RIDE FLIP-DOWN WINDSHIELD - HARD COAT POLY 2881919

B. HD ROOF - STEEL 2879881

C. LOCK & PIDE REAR PANEL - POLY 2879134

D. RANGER\* CLEARVIEW DOORS 2882188

# OVERHEAD

# PROTECTION

» BLACK • 2882912

» CAMO • 2882913

LOCK & BIDE

\* TNCLLINES ROOF LINER

TO SHIELD AGAINST DRIVING RAIN OR THE BLISTERING SUN,

a roof is the first must-have of the Polaris Engineered™ cab components. Choose from poly, steel or canvas, and get on your way with protective peace of mind.

# PREMIUM ROOF - POLY ANALY XP 900 '13–18, XP 570 '15–16, **XP 1000 '18**, XP 1000 '17, XP 1000 HL '18, DIESEL '15–17

#### ROOF LINERS

POLY

Get a touch of premium comfort, reduce cab noise and hide wiring. Add a roof liner to your sport roof for

added fit and finish.

Lightweight, durable and

impact-resistant. A poly roof

can take the abuse of a tough trail and still protect.

XP 900 '13–18, XP 570 '15–16, **XP 1000 '18**, XP 1000 '17, XP 1000 HL '18, DIESEL '15–17



» 2882914

XP 900 '13-18, XP 570 '15-16, XP 1000 '18, XP 1000 '17 XP 1000 HI '18 DIESEL '15-17

\* WORKS WITH 2882911, 2882912, 2882913



SEE AUDIO OPTIONS ON P. 30

#### LOCK & RIDE PREMIUM ROOF **CREW - POLY**

» CAMO PREMIUM • 2883243 CREW XP 900 '15-18, CREW XP 570 '15-16 CREW XP 1000 '17-18, CREW DIESEL '16-17 \* ROOF LINER INCLUDED WITH CAMO

PREMIUM & SPORT ROOF FEATURES

SPORT ROOF CREW - POLY TOPSELLER

» BLACK • 2883242

CREW XP 900 '15-18, CREW XP 570 '15-16, CREW XP 1000 '17-18, CREW DIESEL '16-17

#### PREMIUM ROOF CREW LINER

CREW XP 900 '14-18, CREW XP 570 '15-16,



# **PLUG & PLAY**

ADD POWER TO YOUR ROOF - P. 86 ONLY ON XP 1000

## STEEL

For the ultimate in strength and protection.

### **CANVAS**

Lightweight and easy to clean. Canvas roofs install simply and store easily.

### **HD ROOF - STEEL**

#### » 2879881


XP 900 '13-18, XP 570 '15-16, XP 1000 '18. XP 1000 '17, XP 1000 HL '18, DIESEL '14–17, CREW XP 1000 '17–18

\* ROOF LINER INCLUDED

#### LOCK & RIDE

**LIGHTWEIGHT ROOF - CANVAS** 

XP 900 '13–18, XP 570 '15–16, **XP 1000 '18**, XP 1000 '17, XP 1000 HL '18, DIESEL '14–17,



#### **HD ROOF CREW - STEEL**

CREW XP 900 '14-18, CREW XP 570 '15-16, CREW XP 1000 '17-18, CREW DIESEL '16-17

#### LOCK & RIDE

LIGHTWEIGHT **ROOF CREW - CANVAS** 

CREW XP 900 '14-18, CREW XP 570 '15-16,



WORK BEACON LIGHT READY


POLARIS PULSE INTEGRATION

PULSE



#### **SEALED COVERAGE**

Just as roof shingles overlap for seamless coverage, roofs extend over other cab components to add even more protection against the elements, delivering the best fit and the best seal.



#### **KEEP MOISTURE MOVING**

Keep precipitation moving with integrated roof water channels that direct water away from the cab even when you're stationary.



#### **PREMIUM FINISH & OUIETER RIDE**

Roof liners provide a clean look by hiding wiring, and absorb noise for a quieter ride.



#### **REVOLUTIONARY** INSTALLATION


Lock & Ride® roofs install directly into mounting points in the cab



# **ULTIMATE CLARITY** WITH GLASS

#### FOR THE ULTIMATE IN SCRATCH RESISTANCE AND CLARITY,

nothing beats glass. It has the most optical clarity of any windshield material, so you can keep riding regardless of the weather. Reduce the dust swirl from the windshield and roof by adding a rear panel to keep the cab clean and comfortable.



# WINDSHIELDS



#### TIP-OUT WINDSHIELD - GLASS TOPSELLER

- Offers 3 positions-open, closed
- Tip-out design allows for partial
- · Gas shocks assist in easy opening
- 36Ω° gasket for reliable protection and comfort
- » // 2882874

XP 1000 '18

**AVAILABLE FALL 2017** 



- · Automotive-style curved glass
- Scratch-resistant safety glass
- · Improved interior sound dampening and optimized visibility
- · Bolt-on design installs directly on
- Designated mounting locations

#### » 2882189

XP 900 '13-18, XP 570 '15-16, XP 900 13-18, XP 570 15-16, XP 1000 17, XP 1000 HL 18, DIESEL 14-17, CREW XP 900 14-18, CREW XP 570 15-16, CREW XP 1000 17-18



LOCK & RIDE FULL WINDSHIELD - GLASS TOPSELLER



XP 900 '13–18, XP 570 '15–16, **XP 1000 '18**, XP 1000 '17, XP 1000 HL '18, DIESEL '14–17, CREW XP 900 '14–18, CREW XP 570 '15–16, CREW XP 1000 '17–18

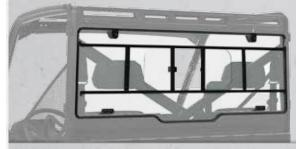


# **REAR PANELS**



#### **REDUCE IN-CAB DUST SWIRL BY ADDING A REAR PANEL**

With a windshield and roof installed, turbulent air develops behind the cab. Add a rear panel to reduce dust intrusion from this swirl.



#### **REAR PANEL - SLIDING GLASS**

Sliding window provides ventilation, cab comfort and access to cargo in rear box

XP 900 '13–18, XP 570 '15–16, **XP 1000 '17**, XP 1000 '17, XP 1000 HL '18, DIESEL '14–17, CREW XP 900 '14–18, CREW XP 570 '15–16, CREW XP 1000 '17–18, CREW DIESEL '16–17





REAR PANEL - GLASS TOP SELLER

XP 900 '13–18, XP 570 '15–16, *XP 1000 '18*, XP 1000 '17, XP 1000 HL '18, DIESEL '14–17, CREW XP 900 '14–18, CREW XP 570 '15–16, CREW XP 1000 '17–18, CREW DIESEL '16–17



#### POLARIS ENGINEERED™ ADVANTAGES



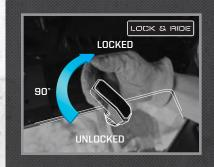
#### **AIRTIGHT GASKET SEAL**

RANGER® windshields feature a 360° gasket seal, preventing moisture and dust from entering



#### **MULTI-FUNCTION FEATURES**

Venting options are useful for controlling airflow into the cab. This allows you to regulate the temperature inside. A low-profile exterior framework on the windshields gives an unobstructed field of vision.



#### **REVOLUTIONARY** INSTALLATION

Every Lock & Ride® windshield utilizes a unique clamp that secures your windshield with the perfect amount of hold for rough trail conditions, yet still allows for easy, tool-less removal.

# DURABLE

# POLY PROTECTION

LIGHT AND FLEXIBLE, poly is impact-resistant, providing long-term value and protection. Whether you choose hard coat, a general poly windshield, or rear panel, you can hit the trail or job site with confidence, protection and durability.

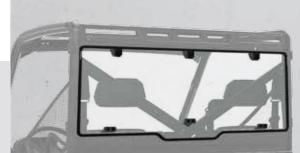






#### **REDUCE IN-CAB DUST SWIRL BY ADDING A REAR PANEL**

With a windshield and roof installed, turbulent air develops behind the cab. Add a rear panel to reduce dust intrusion from this swirl.



## REAR PANEL - POLY TOP SELLER

- · Strong, thick polycarbonate provides outstanding impact and scratch resistance
- Installs in contours of cab frame with 360° gasketing for outstanding protection, comfort, fit and finish

XP 900 '13–18, XP 570 '15–16, *XP 1000 '18*, XP 1000 '17, XP 1000 HL '18, DIESEL '14–17, CREW XP 900 '14–18, CREW XP 570 '15–16, CREW XP 1000 '17–18, CREW DIESEL '16–17

PRO SHIELD

## LOCK & RIDE REAR PANEL - CANVAS

- Heavy-duty cinch-tight buckles for a snug, secure fit
- Panel installs easily into integrated mounting locations

XP 900 '13-18, XP 570 '15-16, XP 1000 '17, XP 1000 HL '18, DIESEL '14–17, CREW XP 900 '14–18, CREW XP 570 '15–16, CREW XP 1000 '17–18, CREW DIESEL '16–17



#### **VENTING OPTIONS**

Venting options are useful for controlling airflow into the cab. This allows you to regulate the temperature inside.

POLARIS ENGINEERED™

ADVANTAGES

**AIRTIGHT GASKET SEAL** 

RANGER® windshields feature

a 360° gasket seal, preventing

moisture and dust from entering



#### **REVOLUTIONARY INSTALLATION**

Every Lock & Ride® windshield utilizes a unique clamp that secures your windshield with the perfect amount of hold for rough trail conditions, yet still allows for easy, tool-less removal.

# **WINDSHIELDS**



#### LOCK & RIDE FLIP-DOWN TIP-OUT WINDSHIELD - POLY WINDSHIELD - HARD COAT POLY

- · 3-position adjustable to control cab airflow · Two venting options: fully sealed, flip-down or
- · New improved handle maximum ventilation

remove upper half for some protection with

#### » 2881919

XP 900 '13-18, XP 570 '15-16, XP 1000 '17, XP 1000 HL '18, DIESEL '14-17, CREW XP 900 '14-18, CREW XP 570 '15-16, CREW XP 1000 '17-18, CREW DIESEL '16-17

#### » 2883261 XP 1000 '18

RANGER



#### LOCK & RIDE

» 2880091

#### FULL WINDSHIELD VENTED -HARD COAT POLY

XP 900 '13–18, XP 570 '15–16, **XP 1000 '18**, XP 1000 '17, XP 1000 HL '18, DIESEL '14–17, CREW XP 900 '14–18,

**WIPER READY** 

CREW XP 570 '15-16. CREW XP 1000 '17-18

- · Frameless design for maximum visibility
- · Added vents for airflow on a hot day or defrosting on a cold day

XP 900 '13–18, XP 570 '15–16, **XP 1000 '18**, XP 1000 '17, XP 1000 HL '18, DIESEL '15–17, CREW XP 900 '15–18, CREW XP 570 '15-16, CREW XP 1000 '17-18, CREW

## **FULL WINDSHIELD - POLY**

· Frameless design for maximum visibility

#### » HARD COAT 2883300

#### » GENERAL PURPOSE 2883278

XP 900 '13–18, XP 570 '15–16, **XP 1000 '18**, XP 1000 '17, XP 1000 HL '18, DIESEL '15–17, CREW XP 900 '15–18, CREW XP 570 '15–16, CREW XP 1000 '17–18, CREW DIESEL '16–17

HALF WINDSHIELD - POLY

· Deflects air flow from straight on, but still provides air flow in the cab

LOCK & RIDE FLIP-DOWN WINDSHIELD -

upper half for some protection with maximum ventilation

· Two venting options: fully sealed, flip-down or remove

HARD COAT POLY

#### » **// N=W** 2883301

XP 1000 '18 » 2879135

XP 900 '13-18, XP 570 '15-16, **XP 1000 '18**, XP 1000 '17, XP 1000 HL '18, DIESEL '15-17, CREW XP 900 '15-18, CREW XP 570 '15-16, CREW XP 1000 '17-18, CREW DIESEL '16-17

# THE BEST CAB

# COMPLETED

**GET UNMATCHED PERFORMANCE AND THE BEST SEAL with the** RANGER Pro Shield™ Cab System door line. This is more than just another door. It offers premium features like high-quality latches that feel secure and stay secure, integrated storage, venting options, configuration for audio components and much more. Experience a new level of interior comfort.

# **PREMIUM** POLY

Constructed of heavy-duty 2.54 cm tube frames and injection-molded rigid plastic, these doors have the overall rigidity to maintain a perfect seal while traversing rough terrain. Interior/exterior handles help doors shut securely.

#### **DOORS ALSO FEATURE:**

- · Built-in storage
- Pre-designated mounts for speakers
- · Integrated panels allowing for color matching or customization
- · TPE liner for easy cleaning

#### POWER WINDOW DOORS - POLY NEW

- Switches mounted on the door
- » BLACK 2882562

# CRANK WINDOW DOORS - POLY NEW

- · Crank windows
- » BLACK 2882561

## HALF DOORS -

- Built in storage compartment

POLY NEW

# RANGER® HUNTER DOORS NEW

- Premium Polaris Pursuit<sup>\*</sup> Camo pattern offers extensive camo coverage
- » POLARIS PURSUIT® CAMO 2883229

# RANGER® CLEARVIEW DOORS NEW

A PERFECT FIT FOR

THE PERFECT SEAL

Polaris Engineered™ cab components fit perfectly into the contours of the cab

sealing performance.

frame, with a 360° gasket seal, and feature

floor panels designed to deliver unmatched

» CLEAR/BLACK • 2882901

# CANVAS

Lightweight, durable protection with adjustable zipper ventilation and seethrough bottom panel.

#### **ZIP WINDOW DOORS**

- CANVAS NIIV
- 1.3 cm Tubular Steel Frame
- » BLACK 2882902
- » POLARIS PURSUIT° CAMO 2882903 XP 1000 '18







#### **PREMIUM FEATURES**

Automotive-like finish, solid latches, audio-ready, courtesy lights, storage and more.

#### QUIETER AT IDLE



#### SOUND DAMPENING **DOOR LINERS**

Select doors come standard with sound-absorbing liners to help reduce in-cab noise.



#### **VENTILATION OPTIONS**

Choose from multiple window options - power, crank, hinged and zippers to find the perfect amount of ventilation.



#### **INTEGRATED CONTROLS**

Latch and window controls are integrated where they should be, on



#### **REVOLUTIONARY INSTALL**

Adding or removing your doors is as simple as dropping them in and pulling them off. Easy, convenient and takes only seconds to remove the restraint rubber strap.

#### **ADD MORE TO YOUR DOORS**

Select doors are set up for speaker installation right from the factory. Add style to the door by installing an accent panel that matches your vehicle's color.

(Available only for Power, Crank & Half doors)

SEE AUDIO OPTIONS - p. 30-33





- · Replace stock gloss black accent panel
- · Painted plastic & clear-coated for UV
- · Install easily with a single screw
- » SUNSET RED METALLIC 2882870-520
- » SUEDE METALLIC 2882870-577
- » I POLARIS PURSUIT° CAMO 2882870-587
- » III TITANIUM METALLIC 2882870-632
- » SAGE GREEN 2882870-560
- XP 1000 '18 (ALL COLORS)



# COMPLETE YOUR CAB SYSTEM

Heavy-duty tube frames with hard molded shells and cab seal systems for the best all-weather protection



#### **POWER WINDOW DOORS - POLY**

- Premium interior door liner
- · Includes cab seal system
- » BLACK 2880503

XP 900 '13-18, XP 570 '15-16, XP 1000 '17, XP 1000 HL '18, DIESEL '14-17



#### **HINGED WINDOW DOORS - POLY**

- · Sound-dampening, washable premium liner
- · Includes cab seal system
- » BLACK 2881253

» POLARIS® PURSUIT® CAMO • 2881460

XP 900 '13-18, XP 570 '15-16, XP 1000 '17, XP 1000 HL '18, DIESEL '14–17, CREW XP 900 '14–18, CREW XP 570 '15–16, CREW XP 1000 '17–18, CREW DIESEL '16–17XP 570 '15–16, CREW XP 1000 '17–18, CREW DIESEL '16–17



#### **FIXED WINDOW REAR DOORS - POLY**

- · Sound-dampening, washable premium liner
- · Includes cab seal system

CREW XP 570 '15–16, CREW XP 1000 '17–18,

» BLACK • 2879641

» POLARIS° PURSUIT° CAMO • 2880641

CREW XP 900 '14-18, CREW XP 570 '15-16, CREW XP 1000 '17-18, CREW DIESEL '16-17

## **POLY REAR** DOOR LINERS · Quickly and easily add comfort, class and noise reduction to crew rear poly · Features a soft-touch liner and contour to match our factory front door liners » 2882197 CREW XP 900 '14-18

# CANVAS

Lightweight, durable protection with adjustable zipper ventilation and see-through bottom panel



#### **ZIP WINDOW DOORS -**CANVAS TOP SELLER

- Durable UV-protected vinyl material features see-through bottom panel and adjustable zippered
- » BLACK 2878853

» POLARIS® PURSUIT® CAMO • 2882195

XP 900 '13-18, XP 570 '15-16, XP 1000 '17, XP 1000 HL '18, DIESEL '14-17, CREW XP 900 '14-18, CREW XP 570 '15-16, CREW XP 1000 '17-18, CREW DIESEL '16-17



#### **ZIP WINDOW REAR DOORS - CANVAS**

- Durable UV protected vinyl material features Polaris Pursuit® Camo pattern
- » BLACK 2879899

» POLARIS° PURSUIT° CAMO ·2882196

CREW XP 900 '14-18, CREW XP 570 '15-16 CREW XP 1000 '17-18, CREW DIESEL '16-17

# Select doors come standard with sound-absorbing liners to help reduce in-cab noise.

#### UNPRECEDENTED **VENTILATION OPTIONS**

**PREMIUM FEATURES** 

QUIETER AT IDLE

storage and more.

AAAAAAA Polaris"

SOUND DAMPENING **DOOR LINERS** 

Choose from multiple window options -including power, hinged and zipper windows. This allows you to find the perfect amount of ventilation and temperature regulation.



#### **RANGER**° CLEARVIEW DOORS

- Made of clear poly for maximum visibility
- Adjustable pivoting windows provide six ventilation
- » CLEAR/BLACK 2882188

XP 900 '13-18, XP 570 '15-16, XP 1000 '17, XP 1000 HL '18, DIESEL '14-17

# STEEL

Keeps debris out of the cab while maintaining an open-air riding experience

#### HALF DOORS - STEEL

- Keep the trail debris out while maintaining great airflow into
- · Heavy-duty steel frame with slam latch fits perfectly to the
- » BLACK 2879797

XP 900 '13-18, XP 570 '15-16, XP 1000 '17, XP 1000 HL '18, DIESEL '14-17





#### REVOLUTIONARY **INSTALLATION**

Adding or removing your doors is as simple as dropping them in and pulling them off. Easy, convenient, and takes only seconds to remove the restraint rubber strap.

CONVENIENCE **FEATURES** 

(ELECTRIC POWER STEERING)

XP 900 '13-18, XP 570 '15-16, XP 1000 '17, XP 1000 HL '18, DIESEL '14-17, CREW XP 900 '14-18. CREW XP 570 '15-16 CREW XP 1000 '17-18 CREW DIESEL '16-17

CAB SEAL SYSTEM

· Included in all poly door kits

XP 1000 HL '18, DIESEL '14-17

**NOISE REDUCTION** 

XP 900 '13-18, XP 570 '15-16, XP 1000 '17,

XP 900 '13-18, XP 570 '15-16, XP 1000 '17, XP 1000 HL '18, DIESEL '14–17, CREW XP 900 '14–18, CREW XP 570 '15–16, CREW

XP 1000 '17-18, CREW DIESEL '16-17

XP 570 '16, EV '11-14, CREW 570-4 '14.

CREW 500-4 '13, 800 '13-14, 570 '14, 570 FULL SIZE '17-18, 500-4 '11,

XP 1000 '17, XP 1000 HL '18, EV '15-18,

EV LI-ION '18. EV LI ION '16. ETX '15-16.

CREW XP 1000 '17–18, CREW DIESEL '16–17, CREW 570–4 '15–18,

XP 900 '13-18, XP 570 '15-16, XP 1000 '17, XP 1000 HL '18, DIESEL '14-17,

CREW DIESEL '13–17, CREW 570–4 '14, CREW 500–4 '13, 800 '13–14, 570 '14,

570 FULL SIZE '17–18, 500–4 '11, 500 '11–13, 400 '11–14

CREW XP 900 '14-18, CREW XP 570 '15-16.

DIESEL '14–17, CREW XP 900 '14–18, CREW XP 570 '15–16,

**REVERSE WARNING** 

- 2 & 3 SEAT

» 2883253 AN=W

ארי חחחו יוא

**SYSTEM** 

HORN NULSE

» 2882764 ANSW

500 '11-13, 400 '11-14

570 '15-18, 500 '17-18

XP 900 '13-18, XP 570 '15-16,

XP 1000 '18

2875048

» 2879273

**ALERT** 

» 2883246 **4N=V=** 

XP 1000 '18 » 2876228

» 2881508

» 2879385

**EPS SYSTEM** 

» 5880083





#### WINDSHIELD WIPER & WASHER SYSTEM TOPSELLER

- 17" mounted winer and washer kit included
- Rocker switch to turn on wiper or spray wash fluid
- » #N=W# 2882754
- XP 1000 '18
- XP 1000 '17. XP 1000 HL '18. A Requires 2882904 DIESEL '14-17, CREW XP 900 '14-18, PULSE tlectrical System CREW XP 570 '15-16 CREW XP 1000 '17-18

CREW DIESEL '16-17 ▲ Requires Battery Connection Cable

Refillable reservoir under

approximately 2 liters

Mounting hardware and

XP 900 '13-18, XP 570 '15-16,

front hood holds

wiring included

» 2879754



#### 8-VENT HEATER & DEFROST SYSTEM TOP SELLER

- Easily control the climate inside your cab in any season
- Helps defrost windshields and keeps you warm or cool
- » **///** 2882753

XP 1000 '18 **AVAILABLE FALL 2017** 



#### » 2880023

speeds

XP 900 '13-18, XP 570 15-16, XP 1000 HL '18 XP 1000 '17 DIESEL '14-17 CREW XP 900 '14-18, CREW XP 570, '15-16 CREW XP 1000 '17-18 CREW DIESEL '16-17

Requires Battery Connection Cable

· Three different fan

Heat and fan dash

mounted controls

Manual vents



#### POLARIS® REMOTE GARAGE **DOOR OPENER BY HOMELINK®**

 HomeLink® technology allows you to control up to two garage doors

#### » 2882082

XP 900 '13–18, XP 570 '15–16, **XP 1000 '18**, XP 1000 '17, XP 1000 HL '18, DIESEL '14–17, CREW XP 900 '14–18, CREW XP 570 '15–16, CREW XP 1000 '17, CREW DIESEL '13–17, CREW 570–'16–17, CREW 570 FULL SIZE '18, 800 '13–14, 570 FULL SIZE '17-18, CREW 570 FULL SIZE '18, 800 '13-14, 570 FULL SIZE '17-18

A Requires Battery Connection Cable



#### **POLARIS RANGER XP® FULL-SIZE SEATSAVER™ - SPLIT BENCH SEAT**

- » **/** REALTREE XTRA® CAMO 2883244-587
- » // CARHARTT BROWN 2883244-218
- » **//**| \*// CARHARTT\* GRAVEL 2883244-458 XP 1000 '18
- » REALTREE XTRA° CAMO 2882352-587
- » CARHARTT° BROWN 2882352-218
- » CARHARTT° GRAVEL 2882352-458

XP 900 '13-17, XP 570 '15-16, XP 1000 '17, XP 1000 HL '18, DIESEL '14-17, CREW XP 900 '14-18, CREW XP 570 '15-16, CREW XP 1000

#### **FULL-SIZE SEATSAVER**™-**FULL BENCH SEAT**

- » REALTREE XTRA® CAMO 2882351-587
- » CARHARTT° BROWN 2882351-218
- » CARHARTT° GRAVEL 2882351-458

XP 900 '13-18 XP 570 '15-16 XP 1000 '17 DIESEL '14-17 CREW XP 900 '14–18, CREW XP 570 '15–16, CREW XP 1000

- · Can be removed to use as a flashlight in and around
- lighting options
- want to save your night vision for
- · Blue light is ideal for night hunting without sacrificing
- · Battery-operated and recharges when the vehicle is

#### **MULTI-FUNCTION CAB LIGHT** NEW

- your vehicle
- · LED dome light provide, white, red, green and blue
- Red light is great for reading maps or any activity you
- · Green light is perfect for navigating in the dark without disturbing game
- your night vision, or night fishing, since it doesn't produce any glare when shined through the water
- » 2882871

XP 1000 '18

#### **HEATED SEAT SYSTEM 3 PASSENGER**

- Increase your comfort in the colder months with heated seats
- · Installs into stock seats
- » 2883262 **///** XP 1000 '18
- » 2879271

XP 900 '13-18, XP 570 '15-16, XP 1000 '17, XP 1000 HL '18, DIESEL '14-17, CREW XP 900 '14–18, CREW XP 570 '15–16 CREW XP 1000 '17–18, CREW DIESEL '16–17 ♠ Requires Battery Connection Cable

FLOOR MATS - 3 SEAT NINE

**MULTI-COLOR FUNCTIONALITY** 

» 2882780 XP 1000 '18

PULSE |



### **DOME LIGHT**

• Fits Poly and Premium Roofs only

#### » 2879270

XP 900 '13-18, XP 570 '15-16, XP 1000 '18, XP 1000 '17, XP 1000 HL '18, DIESEL '14–17, CREW XP 900 '14–18, CREW XP 570 '15–16 CREW XP 1000 '17–18, CREW DIESEL '13–17, CREW 570 '16–17, CREW 570 FULL SIZE '18, 800 '13–14, 570 FULL SIZE '17–18, CREW 570 FULL SIZE '18, 800 '13–14, 570 FULL SIZE '17-18



#### **GATED SHIFTER**

CREW XP 1000 '17-18,

· Creates positive shift points between forward and reverse gears

Eliminates accidental shifts to park or high-range

Reduces stress on shift linkage and driveline components

#### » 2880834

XP 900 '13-18, XP 570 '15-16, XP 1000 '17, XP 1000 HL '18, DIESEL '14-17, CREW XP 900 '14-18, CREW XP 570 '15-16, CREW XP 1000 '17-18 CREW DIESEL '16-17

### WATCH.





## **REAR VIEW CAMERA MIRROR**

- Mirror automatically switches to a 10.2 cm back-up display when shifting to reverse
- 2881483

XP 900 '13-18, XP 570 '15-16, XP 1000 '17, XP 1000 HL '18, DIESEL '14-17, CREW XP 900 '14-18, CREW XP 570 '15–16, CREW XP 1000 '17–18, CREW DIESEL '13–17, CREW 570 '16–17. CREW 570 FULL SIZE '18, 800 '13–14. 570 FULL SIZE '17–18, CREW 570 FULL SIZE '18, 800 '13–14, 570 FULL SIZE '17-18

Requires Battery Connection Cable

#### **WIDE ANGLE REAR VIEW MIRROR**

- Large 6.4 cm x 35.6 cm adjustable convex mirrored surface gives you a full-spectrum view
- » 2881439

XP 900 '13-18, XP 570 '15-16, XP 1000 '18, XP 1000 '17, XP 1000 HL '18 DIESEL '14-17. CREW XP 900 '14-18. CREW XP 1000 '17–18, CREW DIESEL '16–17

#### **LARGE REAR VIEW** MIRROR TOP SELLER

XP 900 '13-18, XP 570 '15-16, XP 1000 '18,

XP 1000 '17, XP 1000 HL '18, DIESEL '14-17 CREW XP 900 '14-18 CREW XP 570 '15-16 CREW XP 1000 '17–18, CREW DIESEL '13–17, CREW 570-'16-17 CREW 570 FULL SIZE '18, 800 '13-14, 570 FULL SIZE '17-18. CREW 570 FULL SIZE '18, 800 '13-14, 570 FULL SIZE '17-18



#### **HEAD UNITS + SPEAKERS**

These solutions get you well on your way to hitting the trails with your favorite tunes. Each features head units, allowing you to control audio delivery. Both the Dash Stereo and Visor Stereo are all-in-one solutions that can serve as the base and expanded system with more speakers.



#### BLUETOOTH<sup>®</sup>, APPLE<sup>®</sup> CONTROL, AM/FM DASH STEREO & 2 X 5.25" (5 X 13 CM) SPEAKERS BY MB QUART®

- · All-in-one solution for giving your vehicle a performance-ready sound
- AM/FM tuner with external antenna for reliable reception
- · Powerful 45-watt x 4 channel amplifier
- Two off-road grade 5.25" (13 cm) speakers
- » 2882750

XP 1000 '18

### USB input and Bluetooth compatible

- System mounts into pre-designated mounting locations in the vehicle dash
- · Easily add on other components to customize system

XP 900 '13-18, XP 570 '15-16, XP 1000 '17, XP 1000 HL '18, DIESEL '14-17, CREW XP 900 '14-18, CREW XP 570 '15-16, CREW XP 1000



#### BLUETOOTH', APPLE' CONTROL, AM/ FM VISOR STEREO 8 4 X 6.5" (10 X 16.5 CM) SPEAKERS BY MB QUART®

- One-sten audio solution for your off-road vehicle audio system
- · AM/FM/USB/Bluetooth stereo · Integrated 300-watt amplifier
- titanium dome tweeters Remote mount USB/3.5mm input

• Four 6.5" (16.5 cm) off-road grade

coaxial speakers with .75" (1.9 cm)

- plug for a dash panel
- · Includes all of the necessary mounting hardware and new plug for wiring

### » 2882888

XP 1000 '18

### **SPEAKERS**

Your RANGER is ready for work, but is it ready to entertain? From a simple two-speaker setup to complete system with audio pods and a subwoofer-BUILD IT YOUR WAY.



#### 2 X 6.5" (5 X 16.5 CM) 2-WAY **REAR ROOF SPEAKERS** BY MB QUART®

- · Enhance any audio system in your RANGER\*
- Two 6.5" (16.5 cm) off-road grade coaxial speakers with .75" (1.9 cm) titanium dome tweeters
- Installs in the rear corners of the roof with simple hand
- · Connects to either the Dash Audio Kit or the Premium Audio Visor

· Kit includes

mounting

hardware/harness

simple hand tools

and installs in

minutes using

XP 900 '13–18, XP 570 '15–16, **XP 1000 '18**, XP 1000 '17, XP 1000 HL '18, DIESEL '15-17



# 2 X 6.5" (5 X 16.5 CM) 2-WAY

- Uncompromising sound quality &
- Two 6.5" (16.5 cm) off-road grade cnaxial speakers with .75" (1.9 cm)
- tweeters
- » 2882889

XP 1000 '18

#### **DOOR SPEAKERS BY** 4 X 6.5" (10 X 16.5 CM) 2-WAY VISOR SPEAKERS BY MB QUART® MB QUART® #N=W

- · One-step audio solution for your off-road vehicle audio system
- Integrated 300-att amplifier
- Four 6.5" (16.5 cm) off-road grade coaxial speakers with .75" (1.9 cm) titanium
- Remote mount USB/3.5mm input plug for mounting in the dash panel
- Installs easily under the RANGER\* roof using simple hand tools
- · 4 switch blanks offer convenient locations for additional switched accessories
- » 2882891

XP 1000 '18



LOUD

# SYSTEM KITS HEAD UNIT: DASH STEREO & SPEAKERS

ROOF + DOOR + VISOR SPEAKERS



**HEAD UNIT** 

2882750 Dash Radio

SPEAKERS

2882876 Rear Roof Speakers 2882889 Door Speakers 2882891 Visor Speakers

HARNESSES

2882904 POLARIS PULSE" ROOF 6 2883408 Amplifier

TOTAL:

XP 1000 '18 REQUIRES 2882911, 2882912 OR 2882913

**REAR ROOF + DOOR SPEAKERS** 



**HEAD UNIT** 

2882750 Dash Radio

SPEAKERS

2882876 Rear Roof Speakers 2882889 Door Speakers

HARNESSES

2883408 Amplifier

TOTAL:

XP 1000 '18

DOOR + VISOR SPEAKERS



**HEAD UNIT** 

2882750 Dash Radio

**SPEAKERS** 

2882889 Door Speakers 2882891 Visor Speakers

**HARNESSES** 

2882904 POLARIS PULSE" ROOF 6

REQUIRES 2882911, 2882912 OR 2882913

TOTAL:

XP 1000 '18

**REAR ROOF + VISOR SPEAKERS** 



**HEAD UNIT** 

2882750 Dash Radio

SPEAKERS

2882876 Rear Roof Speakers 2882891 Visor Speakers

**HARNESSES** 

2882904 POLARIS PULSE" ROOF 6

REOUIRES 2882911. 2882912 OR 2882913

**VISOR SPEAKERS** 



**HEAD UNIT** 

2882750 Dash Radio

**SPEAKERS** 

2882891 Visor Speakers

TOTAL:

XP 1000 '18

HARNESSES

2882904 POLARIS PULSE" ROOF 6

REOUIRES 2882911, 2882912 OR 2882913

**REAR ROOF SPEAKERS** 



**HEAD UNIT** 

Dash Radio 2882750

Dash Radio 2882030

2882750 Dash Radio

**SPEAKERS** 

2882889 Door Speakers

**HARNESSES** 

**HEAD UNIT** 

**DOOR SPEAKERS** 

SPEAKERS

2882876 Rear Roof Speakers

**HARNESSES** 

None Required

TOTAL:

**Battery Connection** 2879388

TOTAL:

None Required

TOTAL:

XP 900 '13-18, XP 570 '15-16, XP 1000 '17, XP 1000 '18 2882912 OR 2882913 XP 1000 HL '18, DIESEL '14-17

XP 1000 '18 REOUIRES 2882911, 2882912 OR 2882913

XP 1000 '18

**HEAD UNIT** 

2882750 Dash Radio

**DASH STEREO + SPEAKERS** 

HARNESS

None Required

TOTAL:

XP 900 '13-18, XP 570 '15-16, XP 1000 '17, XP 1000 HL '18, DIESEL '14-17

**HEAD UNIT** 

2882030 Dash Radio

HARNESS

2879388 Battery Connection

TOTAL:

CREW XP 900 '14-18, CREW XP 570 '15-16, CREW XP 1000 '17, CREW DIESEL '16-17

**HEAD UNIT** 

2882030 Dash Radio

HARNESS

2879685 Rattery Connection

TOTAL:

# **HEAD UNIT: VISOR STEREO**

REQUIRES 2882911, 2882912 OR 2882913

LOUDEST

REAR ROOF + DOOR SPEAKERS



**HEAD UNIT** 

2882888 Visor Unit

SPEAKERS 2882876 Rear Roof Speakers

2882889 Door Speakers

HARNESSES

2882904 POLARIS PULSE" ROOF 6

TOTAL:

XP 1000 '18

**DOOR SPEAKERS** 



**HEAD UNIT** 

2882888 Visor Unit

SPEAKERS

2882889 Door Speakers

HARNESSES

TOTAL:

XP 1000 '18

2882904 POLARTS PULSE" RODE 6

9911 2882912 NR 2882913

**REAR ROOF SPEAKERS** 



**HEAD UNIT** 

2882888 Visor Unit

**SPEAKERS** 

2882876 Rear Roof Speakers

**HARNESSES** 

TOTAL:

XP 1000 '18

2882904 POLARIS PULSE" ROOF 6

**VISOR STEREO** 

TOTAL:

XP 1000 '18



→ LOUD

**HEAD UNIT** 


2882888 Visor Unit

2882904 POLARIS PULSE" ROOF 6

HARNESSES

TOTAL:

REQUIRES 2882911, 2882912 OR 2882913











NO MATTER WHAT THE DAY CALLS FOR, HAUL IT ALL with Polaris Engineered™ storage accessories. Featuring Lock & Ride® technology, accessories can be easily added or removed, reconfiguring the cargo bed within moments to tackle the task at hand.

#### FEATURED RANGER XP® 1000 ACCESSORIES

A. RANGER® CLEARVIEW DOORS 2882901

B. LOCK & RIDE SPORT ROOF-POLY 2882911

C. LOCK & RIDE FULL VENTED WINDSHIELD -HARD COAT POLY 2883266

D. LOCK & RIDE REAR PANEL - POLY 2879134

E. PRO HD 4,500 LB. WINCH 2882715

F. PRO ARMOR® WHEEL & TIRE SET: PRESERVE™ 27" WITH BUCKLE ACCENT 2883203

G. LOCK & RIDE TOOL RACK 2881533

H. LOCK & RIDE CARGOMAX SYSTEM 2882177

I. LOCK & RIDE CARGO BOX 2883279

# DONETHE RIGHT WAY

POLARIS ENGINEERED ACCESSORIES" deliver the versatility to haul more, tow more and do more all day long.



#### **TIP-DOWN HEADACHE RACK**

- · Rack tips down for additional storage solutions with space below and multiple tie-down points
- · Lightweight and heavy-duty rack protects the cab of your RANGER® and lets you haul even more
- · Works with Lock & Ride" Bed Rails

#### » 2881531

XP 900 '13–18, XP 570 '15–16, **XP 1000 '18**, XP 1000 '17, XP 1000 HL '18, DIESEL '14–17, CREW XP 900 '14–18, CREW XP 570 '15–16, CREW XP 1000 '17–18, CREW DIESEL '16–17, 570 FULL SIZE '17–18

#### LOCK & RIDE **CARGOMAX SYSTEM**

- · Comes standard with a support bar that ties the two sides together for a sturdy cargo hold.
- Designed to attach to the Lock & Ride® Tip-Down Headache Rack for additional support and three-sided containment
- · Adjustable utility hooks provide more options for hanging tools, cords or gear
- · Two sides and a support bar included

#### » 2882177

XP 900 '13-18, XP 570 '15-16, **XP 1000 '18**, XP 1000 '17, XP 1000 HL '18, DIESEL '14–17, CREW XP 900 '14–18, CREW XP 570 '15–16, CREW XP 1000 '17–18, CREW DIESEL '13-17, CREW 570 '16-17, CREW 570 FULL SIZE '18, 800 '13-14, 570 FULL SIZE '17-18, CREW 570 FULL SIZE '18, 800 '13-14, 570 FULL SIZE '17-18



#### LOCK & RIDE

EXCLUSIVELY AVAILABLE ON POLARIS' VEHICLES. LOCK & RIDE' ACCESSORIES LET YOU OUICKLY CHANGE FROM ONE TASK TO ANOTHER WITH HUNDREDS OF OPTIONS.







WITH THE FLIP OF A LEVER, LOCK & RIDE® PLUNGERS USE OUTWARD PRESSURE TO EXPAND FOR A SECURE FIT.







#### **BED EXTENDER/DIVIDER**

- · Extend or divide the cargo box
- · Installs in any location in the box
- » 2882752

XP 1000 '18 ■N=N=

» 2879117

cargo

XP 900 '13-18, XP 570 '15-16, XP 1000 '17, XP 1000 HL '18, DIESEL '14-17, CREW XP 900 '14–18, CREW XP 570 '15–16, CREW XP 1000 '17–18, CREW DIESEL '13–17, CREW 570–6 '17, CREW 570 FULL SIZE '18, 800 '13-14

Multiple tie-down points

available to secure

- Front curve helps keep cargo in place when traveling

- » 2882690

XP 1000 '18 **■**N='N

#### FRONT HOOD STORAGE RACK

- · Provides additional
  - Fully integrated pivots to gain under-hood access
  - » 2881459

XP 900 '13-18, XP 570 '15-16, XP 1000 '17, XP 1000 HL '18, DIESEL '14-17, CREW XP 900 '14-18, CREW XP 570 '15-16, CREW XP 1000 '17-18, CREW DIESEL '16-17



#### **CARGO BED MAT**

- Non-slip surface to better secure loads & keep cargo
- » 2882751


XP 1000 '18 » 2881484

XP 900 '13-18, XP 570 '15-16, XP 1000 '17, XP 1000 HL '18, DIESEL '14–17, CREW XP 900 '14–18, CREW XP 570 '15–16, CREW XP 1000 '17–18, CREW DIESEL '16–17, 570 FULL SIZE

#### LOCK & RIDE BED RAILS

- · Heavy-duty steel construction with a rugged powder-
- Features several additional tie-down points for load securing options

XP 900 '13-18, XP 570 '15-16, XP 1000 '18, XP 1000 '17, XP 1000 HL '18, DIESEL '14–17, CREW XP 900 '14–18, CREW XP 570 '15–16, CREW XP 1000 '17–18, CREW DIESEL '16–17, CREW 570-6 '17, CREW 570 FULL SIZE '18, 570 FULL SIZE '17-18



#### LOCK & RIDE CARGO BED **ENCLOSURE SYSTEM**

- · Haul more with your *RANGER*" and keep your items or gear protected from the
- · Builds with Lock & Ride" anchors so it can store flat when not in use
- Top can be used as a tonneau cover
- » 2881312

XP 900 '13–18, XP 570 '15–16, **XP 1000 '18**, XP 1000 '17, XP 1000 HL '18, DIESEL '14–17, CREW XP 900 '14–18, CREW XP 570 '15–16, CREW XP 1000 '17–18, CREW DIESEL '16–17, 570



#### LOCK & RIDE CARGO BOX

- Enough room to store all the tools you need to get the job done
- · Internal organizational dividers keep gear from rolling around
- · Easily detaches from vehicle

#### » **// 1// 2883279**

XP 1000 '18. XP 900 '13-18. XP 570 '15-16. XP 1000 HL '18. XP 1000 '18. XP 1000 '17, , DIESEL '15-18, CREW XP 900 '15-18, CREW XP 570 '15-16, CREW XP 1000 '17-18, CREW DIESEL '16-18



#### LOCK & RIDE SPARE TIRE MOUNT

· Be ready for an unexpected flat with a spare that's conveniently along for the ride

#### » 2881529

XP 900 '13-18, XP 570 '15-16, XP 1000 HL '18, XP 1000 '17, CREW XP 900 '14-18, CREW XP 570 '15-16, CREW XP, 1000 '17-18, CREW 570-6 '17, CREW 570 FULL SIZE '18, 570 FULL SIZE '17-18



#### LOCK & RIDE TOOL RACK

- · Carry up to five tools with additional tie-down points
- Attach on the inside or outside of the cargo bed

#### » 2881533

XP 900 '13-18, XP 570 '15-16, **XP 1000 '18**, XP 1000 '17, XP 1000 HL '18, DIESEL '14-17, CREW XP 900 '14-18, CREW XP 570 '15-16, CREW XP 1000 '17-18, CREW XP 1000 '17-18, CREW DIESEL '13-17, CREW 570 '16-17 CREW 570 FULL SIZE '18, 800 '13-14, 570 FULL SIZE '17-18, CREW 570 FULL SIZE '18, 800 '13-14, 570 FULL SIZE '17-18



#### RANGER® GEAR VAULT

- · Rugged roto-molded construction
- Designed for a perfect fit in the cargo hed for the Full-Size RANGER\*, can also be used
- Two easy-to-pull handles with locking middle handle
- · Sliding drawer features two adjustable dividers that can be arranged or completely removed to meet your hauling needs
- Integrated top depressions allow for an exact fit for the Lock & Ride" Dog Kennel, Polaris Northstar" Coolers (28.4 & 56.8 L), 18.9 L buckets and more

XP 900 '13–18, XP 570 '15–16, **XP 1000 '18**, XP 1000 '17, XP 1000 HL '18, DIESEL '14–17, CREW XP 900 '14–18, CREW XP 570 '15–16, CREW XP 1000 '17–18, CREW DIESEL '16–17, CREW 570–6 '17, CREW 570 FULL SIZE '18, 570 FULL SIZE '17-18



## **CHAINSAW MOUNT**

XL SOFT SIDE

» 2881428

· Can be secured to the outside of the bed wall so your chainsaw is within reach at all times

#### » 2879354

XP 900 '13-18, XP 570 '15-16, **XP 1000 '18**, XP 1000 '17, XP 1000 HL '18, DIESEL '14-17, CREW XP 900 '14-18, CREW XP 570 '15-16 CREW XP 1000 '17-18, CREW DIESEL '13-17, CREW 570 '16-17, CREW 570 FULL SIZE '18, 800 '13-14. 570 FULL SIZE '17-18. CREW 570 FULL SIZE '18, 800 '13-14, 570 FULL SIZE '17-18

#### FIRE EXTINGUISHER **HOLDER**

XL TOOL BAG

» 2881129

- · Only holds a 3.25" (8.25 cm) diameter extinguisher
- Ouick release strap allows for easy use

#### » 2882158

XL TRAIL BAG

» 2881130

XP 900 '13-18, XP 570 '15-16. XP 1000 '18, XP 1000 '17, XP 1000 HL '18, DIESEL '14–17, CREW XP 900 '14-18 CREW XP 570 '15-16. CREW XP 1000 '17–18, CREW DIESEL '13–17, CREW 570 '16–17, CREW 570 FULL SIZE '18, 800 '13–14, 570 FULL SIZE '17–18, CREW 570 FULL SIZE '18, 800 '13-14, 570 FULL SIZE '17-18

#### RIDE & REPAIR **ESSENTIALS KIT**

» 2881207

ALL RANGER® MODELS

**RANGE BAG** 

» 2881131



Divider doubles as a cutting board

**DIVIDERS** 

» 2882184 • 56.8 LITER

COMES WITH

» 2882186 • 28.4 LITER

COMES WITH ONE DIVIDER



to partitio

Polaris Northstar® coolers survive just

about anything - from extreme heat to

a full-on bear attack. Ice will stay cold for hours on end, and anything inside

will stay locked up tight.

28.4 L



Firm



Airtight

gasket along

cold air in

the lid keep







56.8 L



99.4 L



\* P#LARIS

NORTHSTAR<sup>®</sup>

COOLER

99.4 L NEW FALL AVAILABILITY

**POLARIS** NORTHSTAR®

COOLER

» GRAPHITE • 2883426

» DESERT • 2883392

» **NEW** GRAPHITE

» DESERT • 2881259

» NEW GRAPHITE

18.9 L SOFTSIDE NEW

TUMBLERS NEW NOT SHOWN

28.4, 56.8, 99.4 LITER FEATURES

Integrated tiedown cleats easily

secure to any off<sup>.</sup>

road vehicle, hoat.

or truck

» DESERT • 2881315

» GRAPHITE • 2883390

» 887 ML • 2883394

» 591 ML • 2883393

Carry a fully

and ease

56.8 L

2883425

28.4 L

2883424

POLARIS NORTHSTAR® COOLER ACCESSORIES WIRE BASKET

> » 2882185 • 56.8 LITER • **s**ноwn » 2882438 · 28.4 LITER

Large,



SEAT CUSHION

» 2882179 • 56.8 LITER • SHOWN

» 2882507 • 28.4 LITER COOLER WHEELS

» 2882180 • 56.8 LITER



BOXES

TIE-DOWN

» 2882187

QUICKSTRAP

ALL COOLERS, POLARIS



» 2859047-01 • RED

ALL COOLERS » 2859047-02 • BLACK

ALL COOLERS

39



#### LOCK & RIDE DOG KENNEL

- · Drain holes in the bottom
- Rubber feet seamlessly fit in the indentations of the RANGER\* Gear Vault for a secure fit
- · Use the Lock & Ride® QuickStrap to secure to the cargo bed
- · Lightweight with a molded handle in the top for easy carrying





· Ouick-release barrel

scope-equipped rifles

Accommodates

straps

#### **IN-CAB GUN MOUNT**

- Gives you instant gun access in the field
- Mounts securely to the Easily removable floor and adjusts up to
- · Robust, molded aun butt holder at base

45° forward

- » 2883263
- XP 1000 '18

» 2881537 XP 900 '13-18, XP 570 '15-16, XP 1000 '17, XP 1000 HL '18, EV '15-18, EV.LI-ION '18, EV LI ION '16, ETX '15-16, DIESEL '14-17, CREW XP 900 '14-18, CREW XP 570 '15-16, CREW XP 1000 '17, CREW 570-4 '15-18, 570 '15-18,



### LOCK & RIDE GUN RACK 6

- Adjustable to store guns at an angle or vertical (shown at angle)
- Holds 6 rifles or shotguns securely with soft rubber v-grips
- · Stock is secured in place with a soft molded rubber inlay along the bottom of the rack
- Rack can be adjusted into 3 positions based on firearm height
- » 2882159

XP 900 '13-18, XP 570 '15-16, XP 1000 '18, XP 1000 '17, XP 1000 HL '18, DIESEL '14-17, CREW XP 900 '14-18, CREW XP 570 '15-16, CREW XP 1000 '17-18, CREW DIESEL '16-17, CREW 570-6 '17, CREW 570 FULL SIZE '18, 570 FULL SIZE '17-18



#### POLARIS' PURSUIT' CAMO **SXS FIELD COVER**

- side while in the field
- » 2882160

XP 900 '13–18, XP 570 '15–16, **XP 1000 '18**, XP 1000 '17,



Polaris® is proud to partner with Kolpin Outdoors®, an industry leader in off-road accessories and the premier name in gun boots and mounts. Our exclusive line of Kolpin® accessories are designed to fit and tested to work perfectly with your Polaris RANGER®.



- · Padded interior, dustproof, water-resistant
- » BLACK 2872677
- » MOSSY OAK® BREAK-UP 2872677-419

FITS POLARIS® LOCK & RIDE® **GUN BOOT MOUNT** 



#### LOCK & RIDE DUAL **GUN BOOT® MOUNT**

- Mounted low along the top of the cargo box against the cab
- · Securely holds 2 gun boots (sold separately)
- » 2877036

XP 900 '13-18, XP 570 '15-16, **XP 1000 '18**, XP 1000 '17, XP 1000 HL '18, DIESEL '14–17, CREW XP 900 '14-18 CREW XP 570 '15-16 CREW XP 1000 '17–18, CREW DIESEL '16–17, CREW 570-6 '17, CREW 570 FULL SIZE '18, 570 FULL SIZE '17-18



#### RATCHETING RHINO **GRIP® XL BY KOLPIN®**

» 2881575

LOCK & RIDE

» 2881574

BY KOLPIN®

ALL RANGER® MODELS



#### • Mounted low along the top of the cargo box

• Securely holds 2 gun boots (sold separately)

LOCK & RIDE DUAL

**GUN BOOT**° **MOUNT II** 

- » 2876148-458

XP 900 '13-18 XP 570 '15-16 **XP 1000 '18**, XP 1000 '17, XP 1000 HL '18, DIESEL '14-17, CREW XP 900 14–18, CREW XP 570 '15–16, CREW XP 1000 '17-18, CREW DIESEL '16-17, SIZE '18, 570 FULL SIZE '17-18



#### LOCK & RIDE SINGLE **GUN BOOT® MOUNT**

- · Mounted high to accommodate dog kennels and other cargo (not included)
- Securely holds 1 boot (sold separately)
- » 2881049

XP 900 '13-18, XP 570 '15-16, **XP 1000 '18**, XP 1000 '17, XP 1000 HL '18, DIESEL '14–17, CREW XP 900 '14-18. CREW XP 570 '15-16. CREW XP 1000 '17–18, CREW DIESEL '16–17, CREW 570-6 '17, CREW 570 FULL SIZE '18, 570 FULL SIZE '17–18



- Full-coverage camo print cover hides your side-by-
- · Lightweight material protects your RANGER\* from inclement weather

XP 1000 HL '18, GENERAL '16–18, EV '11–18, EV LI-ION' 18, EV LI ION '16, ETX '15–16, DIESEL '14–17, CREW XP 1000 '17, CREW 500–4 '13, 800 '13–14, 570 '14–18, 570 FULL SIZE '17-18, 500 '11-18, 400 '11-14



#### **RUBBER STRAPS**

RHINO GRIP® XL

ALL RANGER® MODELS

» 2881621

ALL RANGER® MODELS


# STAY ON GUARD

#### THE BEST WAY TO PROTECT

your RANGER® is with durable, rugged Polaris® bumpers and guards. Engineered for heavy-duty use, these items are your best line of defense against unexpected encounters, and will keep you going strong even when on the toughest job.









#### ROCK GUARD WITH STEP #\\|=\|\|=\|\|=

- · Reliable, hard-working protection for edges of vehicle
- · Integrated step with boot scraper
- Mounts directly to the frame, instead of underneath, for maximum ground clearance
- · Black e-coat and durable black powdercoated finish
- » 2882530

XP 1000 '18

#### **XP ROCK GUARD WITH STEP**

- Durable, stamped plate steel construction
- · Provides additional protection to side of vehicle
- · Integrated boot scraper helps keep interior clean
- » 3-SEAT 2878843

XP 900 '13-18, XP 570 '15-16, XP 1000 '17, XP 1000 HL '18, DIESEL '14-17

» 6-SEAT •2879622

CREW XP 900 '14-18, CREW XP 570 '15-16, CREW XP 1000 '17-18, CREW DIESEL '16-17

#### STANDARD BRUSHGUARDS

PERFECT FOR: INCREASED PROTECTION AROUND LIGHTING AND FENDERS









» FRONT • 2882531

» REAR • 2882529





13/4" (4.4 cm) DIAMETER STEEL TUBE CONSTRUCTION



» REAR • 2878840 XP 900 '13–18, XP 570 '15–16, XP 1000 '17, XP 1000 H± '18, DIESEL '14–17, CREW XP 900 '14–18, CREW XP 570 '15–16, CREW XP 1000 '17–18,

#### **EXTREME BRUSHGUARDS**

PERFECT FOR: MAXIMUM PROTECTION, INTEGRATED MOUNTING POINTS







» REAR • 2878842

XP 900 '13-18, XP 570 '15-16, XP 1000 '17, DIESEL '14-17, CREW XP 900 '14-18, CREW XP 570 '15-16, CREW XP 1000 '17-18, CREW DIESEL '16-17

#### HMW SKID PLATE

- Strong, ¼" (6.35 mm) thick lightweight HMW (high molecular weight) polyethylene construction withstands off-road impacts, protecting vehicle components
- Molded specifically for the *RANGER* XP" underbody for sure fit & low-profile presence
- Bolts quickly & easily into designated, integrated installation
- XP 900 '13-18, XP 570 '15-16, XP 1000 '17, XP 1000 HL '18, DIESEL

#### HMW A-ARM GUARDS

- Strong, ¼" (6.35 mm) thick, durable, lightweight HMW (high molecular weight) polyethylene construction helps protect against off-road
- ded specifically for the RANGER
- » **NEW** FRONT 2882784
- XP 1000 '18
- » FRONT 2880553
- » REAR 2880554

XP 900 '13–18, XP 570 '15–16, XP 1000 '17, XP 1000 HL '18, DIESEL '14–17, CREW XP 900 '14–18, CREW XP 570 '15-16

XP 1000 '18





#### A. T-POST POST HAULER

- · Organize and secure up to 12 T-post type fence
- Receiver hitch-mounted base and under-box bracket supports and secures to your RANGER®

XP 900 '13–18, XP 570 '15–16, XP 1000 '17, XP 1000 HL '18, DIESEL '14–17, CREW XP 900 '14–18, CREW XP 570 '15-16, CREW XP 1000 '17-18

#### B. LOCK & RIDE WIRE SPOOLER

- · Designed for a variety of wire spool sizes, does not work with harhed wire due to size of spools
- Manual crank operated or accepts cordless drill for even easier operation
- · Includes post for mounting a hydraulic or manual fence post driver

#### » 2882157

XP 900 '13-18, XP 570 '15-16, XP 1000 '17, XP 1000 HL '18, DIESEL '14-17, CREW XP 900 '14-18, CREW XP 570 '15–16, CREW XP 1000 '17–18, CREW 570-6 '17, CREW 570 FULL SIZE '18,

XP 1000 '18

**■N#N**■ 2883280

אני חחחו קא

#### **CARGO BOX LIFT**

#### 2882291

XP 900 '13-18 XP 570 '15-16, XP 1000 HL '18, DIESEL '15-17, CREW XP 570 '15-16 CREW XP 1000 '17-18 CREW DIESEL '16-17

### SPORT ROOF TOPSELLER

your work demands.

- · Lightweight, rugged polvethylene construction
- · Offers protection from sun and rain

THE RANGER® 570 FULL-SIZE builds on its legendary reputation for getting the job done. With the industry's most complete

lineup of Polaris Engineered Accessories, it's ready for anything

#### » 2877946

XP 570 '16, 570 FULL SIZE '17-18

#### » CREW • 2878755

CREW XP 900 '14, CREW XP 570 '16, CREW DIESEL '13-14, CREW 570-6 '17, CREW 570 FULL SIZE '18, 800 '13-14

#### **BIMINI SOFT TOP**

XP 570 '16, 570 FULL SIZE '17-18

- · Tight-fitting canvas soft top with easy on/off
- · Lightweight 600 denier, solution-dyed polyester
- » 2876963-067

#### with UV stabilizers

**CANVAS ROOF/REAR PANEL** 

XP 570 '16

CREW DIESEL '13-14, CREW 570-6 '17, CREW 570 FULL SIZE '18, 800 '12-14

· Durable, heat-sealed

resistance

vinyl window for crack

#### » 2877833-067

» 2876961-067

· Constructed from

premium, mold-resistant polyester

# CREW XP 900 '14

#### **BUILD YOUR HITCH SYSTEM**

#### A. 3-POINT HITCH

- · 3-Point Hitch System accommodates an array of attachments
- Rocker-actuated lift system applies 300 lbs. (136 kg) of downward force, improving attachment performance

#### » 2881567

XP 900 '13-18, XP 570 '15-16, XP 1000 '18, XP 1000 '17, XP 1000 HL '18, DIESEL '15-17, CREW XP 900 '15-18, CREW XP 570 '15-16, CREW XP 1000 '17-18, CREW DIESEL '16-17

#### B. 3-POINT HITCH **SYSTEM FRAME** SUPPORT BAR

- Add frame support and stability
- · Transfers torque load from the hitch to your frame
- Easy attachment
- · Required for the 3-Point Hitch System to

### » 2881655

XP 900 '13-18, XP 570 '15-16, XP 1000 '17, XP 1000 HL '18, DIESEL '14-17 CREW XP 900 '14–18, CREW XP 570 '15–16, CREW XP 1000 '17–18

» 2883461

#### C. ACCESSORY TOOL BAR

- · Change between several implements in just minutes
- · Mounts to the 3-Point Hitch

#### » 2881568

XP 900 '13–18, XP 570 '15–16, **XP 1000 '18**, XP 1000 '17, XP 1000 HL '18, DIESEL '15–17, CREW XP 900 '15-18, CREW XP 570 '15-16, CREW XP 1000 '17-18, CREW DIESEL '16-17

**GET TO WORK QUICKLY** with this 3-Point Hitch System and an array of attachments, including a rear blade, rake, disc plow, and more.

#### **ADD ACCESSORIES**

#### **D. 122 CM REAR** BLADE

- Durable 48" x 13" (122 x 33 cm) steel blade with replaceable wear
- · Five-position angle adjustment
- · Easy single-pin mounting and detachment
- » 2881571

#### E. 152 CM LANDSCAPE RAKE

- Heavy-duty, hardened 15/16" (33.3 mm) landscape tines
- Five-position adjustment for desired results
- Wide 60" (152 cm) swath for maximum efficiency
- » 2881570

#### F. 137 CM DISC **PLOW**

- · Live axle features two gangs of four cutting discs each
- · Five adjustment angles to accommodate different soil types and conditions
- · Rugged steel construction and wide 54" (137 cm) design

#### » 2881569

XP 900 '13–18, XP 570 '15–16, XP 1000 '18, XP 1000 '17, XP 1000 HL '18, DIESEL '15–17, CREW XP 900 '15–18, CREW XP 570 '15–16, CREW XP 1000 '17-18, CREW DIESEL '16-17



#### **POLY WINDSHIELD**

- · Optical-grade, 5.9 mm-thick polycarbonate for outstanding protection and visibility
- » GENERAL PURPOSE 2876958

XP 570 '16, CREW XP 900 '14, CREW DIESEL '13-14, 800 '13-14 570 FULL SIZE '17-18

» HARD COAT • 2879489

CREW XP 900 '14, CREW XP 570 '16, CREW DIESEL '13-14 CREW 570-6 '17 CREW 570 FULL SIZE '18, 800 '13-14

#### HALF WINDSHIELD

- Durable, optical-grade 4.5 mm-thick polycarbonate for impact-resistance
- · Half-height design delivers improved airflow for hot/

#### » 2878756

XP 570 '16. CREW XP 900 '14, CREW XP 570 '16, CREW DIESEL '13–14, CREW 570–6 '17, CREW 570 FULL SIZE '18, 800 '13–14, 570 FULL SIZE '17–18

- dusty conditions
- · Retains sporty, rugged look

· Constructed from thick. impact resistant

**POLY REAR PANEL** 

- · Scratch-resistant for years of clear vision
- a quieter ride Contoured design eliminates perimeter framework for full rearward visibility

· Delivers protection

from the elements and

#### » 2878165

XP 570 '16, CREW XP 900 '14, CREW XP 570 '16, CREW DIESEL '13-14



#### RANGER<sup>®</sup> **CANVAS DOORS**

- Constructed from premium, mold-resistant polvester with UV stabilizers
- Durable heat-sealed vinyl window for crack
- Zip-down windows for
- » 2876962-067 XP 570 '16



#### **BRUSHGUARDS**

- · Provides frontal impact
- Durable, scratch resistant black
- · Does not interfere with rear cargo drop gate

· Can be used with

accessory winch or plow

» FRONT • 2881662



- resistance and headlight protection
- powdercoated finish
- » REAR 2881661

XP 570 '16, CREW XP 570 '16, CREW 570-6 '17 CREW 570 FULL SIZE '18, 570 FULL SIZE '17–18








# MILD-SIZE

POWER, COMFORT AND LEGENDARY RANGER®
CAPABILITY combine to haul more, tow more
and do more when you need it the most. Whether
it is on your property, on the hunt, on the trail or
at the work site, a mid-size RANGER® equipped with
Polaris Engineered Accessories™ takes on all tasks.











NO MATTER WHAT THE DAY CALLS FOR, WORK IN COMFORT with Polaris Engineered™ cab components. Add a roof, windshield, rear panel and doors for a complete cab system. With Lock & Ride® capability, cab components can be easily added or removed to reconfigure your *RANGER*® for specific conditions or the season.

#### FEATURED RANGER CREW® 570-4 CAB COMPONENTS

A. LOCK & RIDE FULL WINDSHIELD - GLASS 2881783

B. LOCK & RIDE SPORT ROOF CREW-POLY-BLACK 2883238

C. LOCK & RIDE REAR PANEL - GLASS 2879965

D. LOCK & BIDE ZIP WINDOW DOORS - CANVAS - BLACK 2879963

E. LOCK & RIDE ZIP WINDOW REAR DOORS - CANVAS - BLACK 2879964

51





LOCKED

**90°** TWIST-OF-A-HANDLE INSTALLATION

UNPRECEDENTED INTEGRATION

# **STARTS AT THE FRAME**

Polaris Engineered Accessories<sup>™</sup> are developed in lockstep with your RANGER®, delivering unparalleled integration and functionality. The mounting locations are built right into the cab frame, ensuring all cab components fit perfectly, seal tightly and install easily.

Using the RANGER® chassis channel design, every cab system features a 360°

#### EASY ON

# **EASY OFF**

Once mounted, each Lock & Ride® component of your Polaris® Cab System conveniently installs or removes in seconds with no digging in the toolbox.







CLAMP INSTALLATION

# BUILD ALL-TERRAIN AND ALL-SEASON PROTECTION THAT NEVER QUITS

GAIN ALL-SEASON PROTECTION, COMFORT AND CONFIDENCE for the field, the hunt or beyond with a Polaris® Cab System designed for your RANGER®. With hundreds of ways to configure by mixing and matching roofs, windshields, rear panels and doors, the perfect solution for your needs awaits.









**ROOFS** P. 56

WINDSHIELDS P. 58 & 60

REAR PANELS P. 59 8 61

**DOORS** P. 57












MID-SIZE ROOFS & DOORS

#### POLARIS ENGINEERED™ ADVANTAGES



#### **SEALED COVERAGE**

Just as roof shingles overlap for seamless coverage, roofs extend over other cab components to add even more protection against the elements, delivering the best fit and seal.



#### **KEEP MOISTURE MOVING**

Keep precipitation moving with integrated roof water channels that direct water away from the cab, even when you're stationary.



#### **REVOLUTIONARY** INSTALLATION

Lock & Ride® roofs install directly into mounting points in the cab frame, and are easily installed or removed without tools.

### OVERHEAD

# PROTECTION

TO SHIELD AGAINST DRIVING RAIN OR THE BLISTERING SUN, a roof is the first must-have of the Polaris Engineered Accessories™ line-up. Choose from poly or steel and know that you are protected from the elements with a seamless integrated roof.



Lightweight, durable and impact-resistant. A poly roof can take the abuse of a tight trail and still protect.



#### LOCK & RIDE SPORT ROOF - POLY TOPSELLER

- · Provides shade, superior overhead protection
- · Tough injection-molded design resists distortion
- · Polaris Pursuit" Camo offers effective visual camouflage
- » 2-SEAT BLACK 2883236
  - » 2-SEAT POLARIS PURSUIT® CAMO 2883237 •
  - EV LI-ION '18, EV LI ION '16, EV '15-18, ETX '15-16, 570 '15-18, 500 '17-18
  - » CREW BLACK 2883238 •

**STEEL** For the ultimate in strength and protection.

#### LOCK & RIDE HD ROOF - STEEL

- · Stout 12-gauge steel construction
- · Powdercoated finish for scratch and corrosion resistance
- · Interior fabric liner provides sound reduction
- » 2-SEAT 2879954 •

EV '15–18, EV LI-ION '18, EV LI ION '16, ETX '15–16, 570 '15–18, 500 '17–18



# COMPLETE YOUR CAB GVGTEM

Heavy-duty tube frames with hard molded shells and cab seal systems for the best all-weather protection



## CANVAS

Lightweight, durable protection with adjustable zipper ventilation and see-through bottom panel.



#### **ZIP WINDOW DOORS** - CANVAS - BLACK

- Durable UV-protected vinyl material
- 7innered window for customizable ventilation
- · Roll down and secure the window for full ventilation

EV '15-18, EV LI-ION '18, EV LI ION '16, ETX '15-16, CREW 570-4 '15-18, 570 '15-18, 500 '17-18



#### **ZIP WINDOW REAR DOORS** - CANVAS - BLACK

- Durable UV-protected vinyl material
- · Zippered window for customizable ventilation
- · Roll down and secure the window for full ventilation
- » 2879964 ·

CREW 570-4 '15-18

#### POLARIS ENGINEERED™ ADVANTAGES



#### PREMIUM FEATURES

Automotive-like finish, solid latches, storage and more.

#### QUIETER AT IDLE



#### SOUND DAMPENING **DOOR LINERS**

Select doors come standard with sound-absorbing liners to help reduce in-cab noise



#### UNPRECEDENTED **VENTILATION OPTIONS**

Choose from multiple window options -including hinged and zip-down windows. This allows you to find the perfect amount of ventilation and temperature



#### REVOLUTIONARY INSTALLATION

Adding or removing your doors is as simple as dropping them in and pulling them off. Easy, convenient, and takes only seconds to remove the restraint rubber strap.

# WITH GLASS

#### FOR THE ULTIMATE IN SCRATCH RESISTANCE AND CLARITY,

nothing beats glass. It has the most optical clarity of any windshield material, and cuts the wind and harsh elements. Couple a rear panel with your windshield to reduce the dust swirl for a clean ride.



#### **AIRTIGHT GASKET SEAL**

POLARIS ENGINEERED™

ADVANTAGES

RANGER® windshields feature a 360° gasket seal preventing moisture and dust from entering the cab.

# **GLASS WINDSHIELDS**



#### **TIP-OUT WINDSHIELD - GLASS**

- $\bullet$  Made of strong, optical-grade laminate safety glass
- Provides optimal visibility and the best protection from wind, inclement weather and off-road hazards
- Minimal perimeter framework for a low profile and full visibility
- Tip-out feature lets riders adjust the windshield to an open position that allows riders to enjoy airflow in the cab

#### » 288178

EV '15-18, EV LI-ION '18, EV LI ION '16, ETX '15-16, CREW 570-4 '15-18, 570 '15-18, 500 '17-18



#### LOCK & RIDE FULL WINDSHIELD - GLASS

- Provides the highest level of scratch resistance
- » 2881783

EV '15-18, EV LI-ION '18, EV LI ION '16, ETX '15-16, CREW 570-4 '15-18, 570 '15-18, 500 '17-18

# **REAR PANEL**



#### **REDUCE IN-CAB DUST SWIRL BY ADDING A REAR PANEL**

With a windshield and roof installed, turbulent air develops behind the cab. Add a rear panel to reduce dust intrusion from this swirl.



#### LOCK & RIDE REAR PANEL - GLASS

- Durable, tempered laminate glass provides a high level of scratch resistance
- » 2879969

EV '15-18, EV LI-ION '18, EV LI ION '16, ETX '15-16, CREW 570-4 '15-18, 570 '15-18, 500 '17-18



#### **MULTI-FUNCTION FEATURES**

Venting options are useful for controlling airflow into the cab.
This allows you to regulate the temperature inside. A low-profile exterior framework on the windshields gives an unobstructed field of vision.



# REVOLUTIONARY INSTALLATION

Every Lock & Ride® windshield utilizes a unique clamp that secures your windshield with the perfect amount of hold for rough trail conditions, yet still allows for easy, tool-less removal.


# DURABLE

# POLY PROTECTION

LIGHT AND FLEXIBLE, poly is impact-resistant, providing long-term value and protection. Whether you choose hard coat, a general poly windshield or rear panel, you can hit the trail or job site with confidence, protection and durability.







**AIRTIGHT GASKET SEAL** 

RANGER® windshields feature a 360° gasket seal, preventing moisture and dust from entering

#### **VENTING OPTIONS**

Venting options are useful for controlling airflow into the cab.



# **REVOLUTIONARY**

Every Lock & Ride® windshield utilizes a unique clamp that secures your windshield with the perfect amount of hold for rough trail conditions, yet still allows for easy,

# **POLY WINDSHIELDS**



#### LOCK & RIDE FLIP-DOWN WINDSHIELD -HARD COAT POLY

- ullet 2 venting options: fully sealed or flip-down/remove upper half for some

EV '15–18, EV LI-ION '18, EV LI ION '16, ETX '15–16, CREW 570–4 '15–18, 570 '15–18, 500 '17–18

# LOCK & RIDE VENTED WINDSHIELD -

- **HARD COAT POLY**
- · Frameless design for maximum visibility
- · Added vents for airflow on a hot day or defrosting on a cold day

EV LI-ION '18, EV LI ION '16, EV '15-18, ETX '15-16, CREW 570-4 '15-18, 570 '15-18,



#### LOCK & RIDE FULL WINDSHIELD -**HARD COAT POLY**

- Durable, optical-grade, 5.9mm-thick polycarbonate offers outstanding rider protection 8 visibility
- · Windshield has minimal perimeter framework for full visibility

EV '15–18, EV LI-ION '18, EV LI ION '16, ETX '15–16, CREW 570–4 '15–18, 570 '15–18, 500 '17–18



#### LOCK & RIDE FULL WINDSHIELD -POLY

- Durable, optical-grade, 5.9 mm thick polycarbonate offers outstanding rider protection & visibility
- · Windshield has minimal perimeter framework for full visibility

EV '15–18, EV LI-ION '18, EV LI ION '16, ETX '15–16, CREW 570–4 '15–18, 570 '15–18, 500 '17–18



#### LOCK & RIDE HALF WINDSHIELD -POLY

- Strong, durable polycarbonate half windshield delivers a combination of protection 8 airflow into the cab
- Half windshield offers protection from rain, sleet, spray, 8 off-road hazards

EV '15–18, EV LI-ION '18, EV LI ION '16, ETX '15–16, CREW 570–4 '15–18, 570 '15–18, 500 '17–18

**REAR PANELS** 

#### **REDUCE IN-CAB DUST SWIRL BY ADDING A REAR PANEL**

With a windshield & roof installed, turbulent air develops behind the cab. Add a rear panel to reduce dust intrusion from this swirl.



#### LOCK & RIDE REAR PANEL - POLY TOP SELLER

- · Strong, 5.9 mm thick polycarbonate provides outstanding impact and scratch

EV '15–18, EV LI-ION '18, EV LI ION '16, ETX '15–16, CREW 570–4 '15–18, 570 '15–18, 500 '17–18



tool-less removal.

### CONVENIENCE **FEATURES**

#### CAB SEAL SYSTEM

» 2 SEAT • 2879385

570/500/ETX '17-18, LI-ION EV & EV '15-18

» CREW - REAR • 2879657

CREW 570 '15-18

#### **EPS SYSTEM (ELECTRIC POWER STEERING)**

- · Enjoy smooth, easy, precise, responsive automotive-quality power steering
- EPS provides a light steering feel in all situations, including low-speed maneuvering through challenging
- » 2879970

CREW 570-4 '15-18, 570 '15-18, 500 '17-18

#### HORN

» 2879273

EV LI-ION '18, EV LI-ION '16, EV '15-18, ETX '15-16, CREW 570-4 '15-18, 570 '15-18, 500 '17-18, '14

#### **AUXILIARY BATTERY KIT**

- · Recommended to use up to two batteries
- » 2880555

EV '15-18, EV LI-ION '18, EV LI ION '16

» 2879031 FV '14 AND PRIOR

REMOTE GARAGE DOOR **OPENER BY HOMELINK®** 

EV '15–18, EV LI-ION '18, EV LI ION '16, ETX '15–16, CREW 570-4 '15–18, 570 '15–18, 500 '17–18'

#### **REVERSE WARNING** ALERT

EV '15–18, EV LI-ION '18, EV LI ION '16, ETX '15–16, CREW 570–4 '15–18, 570 '15–18, 500 '17–18



# FIELD TESTED INTERIOR

ADD SUPERIOR ALL-WEATHER FUNCTIONALITY and comfort to your RANGER® with premium Polaris Engineered Accessories<sup>™</sup>. Keep warm on the coldest of days with a heater kit and improve visibility with a Windshield Wiper and Washer System or Large Rear View Mirror.



8-VENT HEATER & **DEFROST SYSTEM** 

CREW 570-4 '17-18, 570 '17-18, 500 '17



**LARGE REAR VIEW** MIRROR TOP SELLER

EV LI-ION '18, EV LI-ION '16, EV '15-18, ETX '15-16, CREW 570-4 '15-18, 570 '15-18, 500 '17-18

#### **WINDSHIELD WIPER & WASHER SYSTEM**

» 2879968

EV '15–18, EV LI-ION '18, EV LI ION '16, ETX '15–16, CREW 570–4 '15–18, 570 '15–18, 500 '17–18




# PROTECT YOUR RIDE



#### **ROCK GUARDS**

- · Durable, stamped plate steel construction
- · Provides additional protection for side of vehicle
- · Integrated boot scraper helps keep interior clean
- » 2879974

EV '15-18, EV LI-ION '18, EV LI ION '16, ETX '15-16, 570 '15–18, 500 '17–18



#### **ROCK GUARDS CREW**

» 2880333

CREW 570-4 '15-18

#### STANDARD **BRUSHGUARDS**

PERFECT FOR: INCREASED PROTECTION AROUND LIGHTING AND FENDERS







» FRONT • 2879973 • » REAR • 2879972 • EV LI-ION '18, EV LI ION '16, EV '15-18, ETX '15-16, 570 '15-18, 500 '17-18

#### HMW A-ARM GUARDS

- Lightweight HMW (high molecular weight) polyethylene construction protects against
- Molded specifically for the RANGER\* front suspension
- Mounting hardware included

SIDE	PART NUMBER	PRICE
FRONT	2880550	»
REAR	2880551	»











# LOCK & RIDE

**EXCLUSIVE AND AVAILABLE ON ALL POLARIS®** VEHICLES, LOCK & RIDE® ACCESSORIES LET YOU QUICKLY CHANGE FROM ONE TASK TO

WITH THE FLIP OF A LEVER, LOCK & RIDE" PLUNGERS USE OUTWARD PRESSURE TO EXPAND FOR A SECURE FIT.









ANOTHER WITH HUNDREDS OF OPTIONS.









hoxes and more

LOCK & RIDE TIP-DOWN

· Tip-down feature converts from rear

cab protection to versatile bed rack

accessories, including coolers, storage

**HEADACHE RACK** 

Designed to accept multiple

## CARGOMAX SYSTEM

- · Comes standard with a support bar that ties the two sides together for a sturdy cargo hold
- · Adjustable utility hooks provide more options for hanging tools, cords or gear
- Two sides and a support bar included

#### » 2882177

CARGO MAX

SYSTEM

EV LI-ION '18, EV LI ION '16, EV '15-18, ETX '15-16, CREW 570-4 '15-18, 570 '15-18,

#### LOCK & RIDE BED RAILS

- · Heavy-duty steel construction with a rugged powdercoat finish
- Features several additional tie-down points for load securing options
- · Works with Tip-Down Headache Rack
- » 2882053

EV LI-ION '18, EV LI ION '16, EV '15-18, ETX '15-16, CREW 570-4 '15-18, 570 '15-18, 500 '17-18

#### LOCK & RIDE BED EXTENDER/DIVIDER

- Installs in any location in the box to secure any cargo
- · Use it to extend or divide the cargo box
- » 2879977

EV '15–18, EV LI-ION '18, EV LI ION '16, ETX '15–16, CREW 570–4 '15–18, 570 '15–18, 500 '17–18

#### LOCK & RIDE CARGO BOX

- · Rugged roto-molded construction locks for security and is water-resistant
- · Low-profile design retains additional hauling capacity on top of vault
- · Sliding drawer features foam padding and adjustable dividers
- · Fits perfectly in the bed of your RANGER", pickup box or full-size SUV

#### » 2877033

EV '11-18, EV LI-ION '18, EV LI ION '16, ETX '15-16, CREW 570-4 '14-18, CREW 500-4 '13, 800 '13-14, 570 '14-18, 500-4 '11, 500 '11-18, 400 '11-14

#### **CARGO BED MAT**

- · Non-slip surface to better secure loads
- · Protect the cargo bed from scratches and
- · Lifts out & is easy to clean
- · Can be cut to access factory tie-down cleats

#### » 2881485

EV '11–18, EV LI-ION '18, EV LI ION '16, ETX '15–16, CREW 570–4 '14–18, CREW 500–4 '13, 800 '13–14, 570 '14–18, 500–4 '11, 500 '11–18, 400 '11–14

#### LOCK & RIDE XL STORAGE BOX

- Extra large storage capacity box with lid secured by four rubber clasps
- Includes internal dividers and reversible lid
- Use with internal storage bags to organize your gear
- Dimensions: 94 x 41 x 53 cm

#### » 2881128-070

EV LI-ION '18, EV LI ION '16, EV '11-18, ETX '15-16, CREW 570-4 '14-18, CREW 500-4 '13, 800 '12-14, 570 '14-18, 500-4 '11-12, 500 '11-18, 400 '11-14

Insert up to 3 XL accessory bags in box for additional organized storage



#### XL SOFT SIDE **COOLER**

» 2881428

#### **XL TRAIL BAG**

» 2881130

# **XL TOOL BAG**

» 2881129



65

» 2881131





#### FIRE **EXTINGUISHER** HOLDER

- · Quick-release strap allows for easy access
- » 2882158

EV LI-ION '18, EV LI ION '16, EV '15–18, ETX '15–16, CREW 570–4 '15–18, 570 '15-18, 500 '17-18



#### TIE-DOWN **RATCHET STRAPS**

- » RED 2859047-01
- » BLACK 2859047-02





#### RIDE & REPAIR **ESSENTIALS KIT**

» 2881207

ALL RANGER® MODELS



# STORAGE BOX

570/500/ETX '15-17, LI-ION EV & EV '15-17, CREW 570 '15-17



LOCK & RIDE CHAINSAW MOUNT

» 2879354

EV LI-ION '18, EV LI ION '16, EV '11-18, ETX '15-16, CREW 570-4 '14-18, CREW 500-4 '13, 800 '13-14, 570 '14–18, 500–4 '11, 500 '11–18, 400 '11–14

# WHEN ON THE HUNT







Polaris® is proud to partner with Kolpin Outdoors®, an industry leader in off-road accessories and the premier name in gun boots and mounts. Our line of Kolpin® accessories is designed to fit and tested to work perfectly with your Polaris RANGER®.

**ELEVATE YOUR GAME with Lock** & Ride® hunting gear for your RANGER®. Prepare yourself for the pursuit by keeping your gear secure, organized and easily accessible for the day ahead.

#### LOCK & RIDE DOG KENNEL

- High-tension spring door opens from either side for versatility and removal
- · Drain holes in the bottom
- · Rubber feet seamlessly fit in the indentations of the RANGER® Gear Vault for
- · Lightweight with a molded handle in the top for easy carrying
- Ideal for medium or large breed hunting dogs and family pets
- Measures 86 x 61 cm, allowing you to fit two side-by-side

#### » 2882354

EV LI-ION '18, EV LI ION '16, EV '15-18, ETX '15-16, CREW 570-4 '15-18, 570 '15-18, 500 '17-18



# **GRIP® XL BY KOLPIN®**

**RATCHETING RHINO** 

» 2881575

ALL RANGER® MODELS



#### RHINO GRIP® XL BY KOLPIN®

» 2881574

ALL RANGER® MODELS



#### RHINO GRIP® RUBBER STRAPS BY KOLPIN®

» 2881621



#### POLARIS' GUN BOOT' BY KOLPIN'

- Works with shotgun or rifle
- Padded interior, dustproof, water-resistant
- » BLACK 2872677
- » MOSSY OAK® BREAK-UP® 2872677-419

Fits Polaris® Lock & Ride® Gun Scabbards



#### POLARIS PURSUIT® CAMO SXS FIELD COVER

EV LI-ION '18, EV LI ION '16, EV '11-18, ETX '15-16, CREW 500-4 '13, 800 '13–14, 570 '14–18, 500 '11–18, 400 '11–14




#### LOCK & RIDE GUN RACK 6

- Adjustable to store guns at an angle or vertical (shown at angle)
- · Holds 6 rifles or shotguns securely with soft rubber V-grips
- · Stock is secured in place with a soft molded rubber inlay along
- $\bullet$  Rack can be adjusted into 3 positions based on the height of your firearms

#### » 2882159

XP 900 '13–18, XP 570 '15–16, XP 1000 '17–18, XP 1000 HL '18, DIESEL '14–17, CREW XP 900 '14–18, CREW XP 570 '15–16, CREW XP 1000 '17–18, CREW DIESEL '16–17, CREW 570–6 '17,





# 28.4, 56.8, 99.4 LITERS FEATURES



Carry a fully















### POLARIS NORTHSTAR® COOLER ACCESSORIES



Divider doubles as a cutting board

**DIVIDERS** 

2882184 • 56.8 LITERS

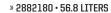


» 2882179 • 56.8 LITERS • **SHOWN** 

» 2882507 • 28.4 LITERS



**COOLER WHEELS** 



SEAT CUSHION





» 2882183 ALL COOLERS



STRAPS » 2859047-01 • RED

TIE-DOWN

LOCK & RIDE QUICKSTRAP

» 2882187

ROXES

ALL COOLERS, POLARIS


ALL COOLERS


2859047-02 • BLACK

# DEPENDABLE. TOUGH. BUILT FOR THE OFF-ROAD.
















Hook With Strap











2882438 • 28.4 LITERS



COMES WITH 2882186 • 28.4 LITERS

COMES WITH ONE









ALL COOLERS

Winch ready to install out of the box

PREASSEMBLED

WINCHES

# PREMIUM FEATURES FOR TOP-OF-THE-LINE POWER



PRO HEAVY DUTY SERIES

#### **WIRELESS REMOTE**

- · Included with all Pro HD winches
- · Up to 50' range with LED indicator

#### **ALUMINUM FAIRLEAD**

· Extends rope life, corrosion-resistant

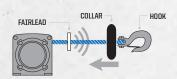
#### SYNTHETIC ROPE

· Superior flexibility, great strength, lightweight

#### **AUTO-STOP TECHNOLOGY**

- · Stops winch at end of pull, prevents driveline stress
- · Great for plowing, prevents overlifting Winch stops when collar on rope

contacts fairlead



#### Winch stops when

# PULLING POWER FOR EVERYDAY USE & PERFORMANCE



**HEAVY DUTY SERIES** 

Tested 1,200+ pulls at max load, so

Built to withstand 29°C temperatures

it works when you need it to

- · Cut steel gears for improved durability
- · Steel spool can handle extreme loads
- · 40% quieter near-silent free spooling
- · Sealed motor and drivetrain
- · High-powered contactor
- Integrated wiring and mount plates ensure perfect fit

#### **FULL-SIZE**

#### POLARIS° PRO HD 6,000 LB. (2,722 KG) WINCH

- · Our most powerful winch ever, perfectly matched to your machine
- · Already wired to easily install winch
- » **// 1// 2882716** XP 1000 '18

AVAILABLE FALL 2017

• 15.2 m synthetic rope

vehicle frame

vehicle frame

· 15.2 m synthetic rope

» 2881668 XP 1000 '17, XP 900 '13-18, XP 570 '16, DIESEL '14-18, 570 FULL-SIZE '15, CREW XP 1000 & 900 '13-18, CREW DIESEL '14-18, CREW 570 FULL-SIZE '15

Mounts in designated locations on the

Mounts in designated locations on the

#### **FULL-SIZE** MID-SIZE & 570 FULL-SIZE

#### POLARIS® PRO HD 4,500 LB. (2,041 KG) WINCH

- Low-voltage operation preserves the battery charge life of your RANGER\*
- · Already wired to easily install winch controls

CREW XP 570 '16, CREW DIESEL '14-18,

» **// 1// 2882715** 

XP 1000 '18 AVAILABLE FALL 2017

» 2881666

XP 1000 '17. XP 900 '13-18. XP 570 '16 DIESEL '14–18, 570 FULL-SIZE '15, CREW XP 1000 & 900 '13-18.

» 2881670 570 FULL-SIZE '16-18,

CREW 570 FULL-SIZE '16-18. 570/500/ETX '15–18, LI-ION EV & EV '15–18, CREW 570 '15–18



#### **FULL-SIZE**

#### POLARIS® HD 4,500 LB. (2,041 KG) WINCH TOPSELLER

Wired remote included

 Reliable pulling power with 4.500 lb. (2,041 kg) pull rating Steel cable and steel roller fairlead

· Already wired to easily install winch controls

» **// N=W** 2882714

XP 1000 '18 AVAILABLE FALL 2017 » 2881667

XP 1000 '17, XP 900 '13-18, XP 570 '16, DIESEL '14–18, 570 FULL–SIZE '15, CREW XP 1000 & 900 '13–18, CREW XP 570 '16, CREW DIESEL '14-18, CREW 570 FULL-SIZE '15

#### MID-SIZE & 570 FULL-SIZE

#### POLARIS® HD 3,500 LB. (1,588 KG) WINCH

• 3,500 lbs. (1,588 kg) pulling capacity

. Fully sealed contactor, motor, and

steel cable

· Durable corrosion-resistant finish

15.2 m of 5.5 mm high-strength

#### » 2881669

drive gears

570 FULL-SIZE '16—18, CREW 570 FULL-SIZE '16—18, 570/500/ETX '15—18, LI-ION EV & EV '15—18, CREW 570 '15—18

#### **UPGRADE** YOUR POLARIS® HD WINCH WITH THESE ACCESSORIES



CREW 570 FULL-SIZE '15

#### **POLARIS® WIRELESS** WINCH REMOTE

- Allows for remote operation of Polaris\* HD winch
- » 2879316



#### **POWER CONTROLLER**

- fingertips » 2883247
- XP 1000 '18 NEW
- AVAILABLE FALL 2017
- CREW XP 570 '16, CREW DIESEL '14-18, CREW 570 FULL-SIZE '15



#### **AUTO-STOP WINCH UPGRADE KIT**

Works with 2881667 & 2881669



#### SYNTHETIC **WINCH ROPE**

» 2879187 4500 WINCH SERIES

» 2879188 3500 WINCH SERIES

» 2878888 NEW

#### **WINCH WIRING KIT**

» 2881684

#### POLARIS® PRO HD WINCH UPGRADE

- Machined from billet aluminum and weighs less than common steel fairleads
- · Installs easily in place of stock fairlead
- Not included but requires winch rope (not compatible with steel cable)

#### » 2881693

XP 900 '13–18, XP 570 '15–16, XP 1000 HL '18 XP 1000 '17, EV LI–ION '18, EV LI ION '16, EV '11–18, ETX '15–16, DIESEL '11–16, CREW XP 900 '14–18, CREW XP 570 '15–16, CREW XP 1000 '17–18

#### ▲ **REQUIRED** FOR POLARIS® PRO HD & POLARIS® HD WINCH INSTALLATION

\* NOT REQUIRED FOR 2018 XP 1000 WINCHES

#### **BATTERY CONNECTION CABLES**

 Necessary component to connect your accessory busbar to the vehicle battery

your vehicle to minimize slack

• Wires are cut to the precise length of

#### XP 900 '13-18, XP 570 '15-16,

XP 1000 HL '18, XP 1000 '17, DIESEL '14-17, CREW XP 1000 '17

» FULL-SIZE • 2879388

» FULL-SIZE CREW • 2879685

CREW XP 900 '14-18, CREW XP 570 '15-16, CREW XP 1000 '17-18 CREW DIESEL '16-17

#### » MID-SIZE • 2879990 ETX '15-16, 570 '15-18, 500 '17-18

» MID-SIZE CREW • 2880929 ETX '15-16, CREW 570-4 '15-18, 570 '15-18, 500 '17-18



#### THE POLARIS ENGINEERED ADVANTAGE

#### INSTALLATION

With the integrated Lock & Ride® attachment points, you can easily drive up to the plow frame, attach and b plowing in moments.



#### ROBUST PLOW FRAME

Constructed of heavy-duty steel with e-coated rust protection, giving you a durable system you can rely on season after season.




#### SHEAR PIN PROTECTION

Engineered to protect your vehicle, shear pins act as a fail-safe point in the instance of accidental collision or over- exertion of the plow system.



#### **BLADE MATERIAL**

Durable poly and steel blades are designed to push more. Choose a steel blade for longevity and increased rigidity or a lightweight non-stick, poly blade that's easier on plowing surfaces.



#### **CONVENIENT CONTROL**

Lift and angle your blade right from the driver seat with the addition of hydraulics on the Glacier® Pro HD Plow System.



ANGLE YOUR BLADE
RIGHT FROM YOUR SEAT
WITH THE GLACIER PRO
PLOW HYDRAULIC
ANGLE SYSTEM

# \*GLACIER RB

PLOW SYSTEM

HYDRAULIC CONTROL FOR EXTREME

A robust frame and tough blades, combined with a convenient hydraulic angle system. allow your Glacier® Pro HD to move serious snow while you remain comfortable. Thanks to Lock & Ride® technology, the Pro HD comes standard with a convenient kickstand attachment to the plow frame, giving you the easiest attachment.

#### LOCK & RIDE

#### DRIVE-UP. LINK UP.

The auto-retracting frame kickstand allows for convenient drive-in plow frame hook-up.




#### **OPTIONAL HYDRAULIC CONTROL**

Control the blade without leaving the comfort of your cab by adding hydraulic lift and angle systems exclusive to Glacier® Pro HD.



#### **FULL-SIZE**

XP 1000 '18, XP 1000 '17, XP 900 '13–18, XP 570 '16, DIESEL '14–18, 570 FULL-SIZE '15, CREW XP 1000 & 900 '13–18, CREW XP 570 '16, CREW DIESEL '14–18, CREW 570 FULL-SIZE '15



#### MID-SIZE + 570 FULL-SIZE



#### STEP 1 SELECT A MOUNT

#### GLACIER® PRO HD PLOW MOUNT

NOT REQUIRED FOR XP 1000 '18 2879106

#### STEP 2 SELECT A FRAME

GLACIER° PRO HD PLOW PUSH FRAME ANAWA » 2883255

ALL FULL-SIZE RANGER®

REPLACEMENT SHEAR PIN » 2204829

PLOWING WITH TRACKS?

GLACIER® PRO HD TRACK EXTENSION » 2879871

#### STEP 3 **CONFIGURE PLOW**

SELECT A LIFT METHOD

GLACTER\* PRO HD PLOW HYDRAULTC LIFT SYSTEM » 2883410 XP 1000 '18

» 2879220

ALL OTHER FULL-SIZE

POLARIS° PRO HD 6000 LB. WINCH SEE WINCHES FOR FITMENT P. 70-71

#### STEP 4 SELECT A BLADE

ADD AN ANGLE SYSTEM GLACIER° PRO HD PLOW » 2879317 HYDRAULIC ANGLE SYSTEM

» 2879874

ALL OTHER FULL-SIZE

GLACIER® PRO HD PLOW BLADE - 182.9 CM POLY

GLACTER® PRO HIT PLOW

BLADE - 182.9 CM STEEL

#### SELECT ACCESSORIES

POWER CONTROLLER

» 2883247 XP 1000 '18

» 2879227



Lift and change the angle of the plow blade with the Power Controller

Hydraulic Systems

#### STEP 1 SELECT A MOUNT

MID-SIZE GLACIER®

PRO HD PLOW MOUNT » 2880261

» 2880260

SELECT A FRAME

MID-SIZE GLACIER®

PRO HD PUSH FRAME

REPLACEMENT SHEAR PIN » 2205527

#### **CONFIGURE PLOW**

SELECT A LIFT METHOD POLARIS® PRO HD 4500 LB. WINCH

> POLARIS" HD 3500 LB. WINCH SEE WINCHES FOR FITMENT P. 70-71

ADD AN ANGLE SYSTEM GLACIER® PRO HD PLOW HYDRAULIC ANGLE SYSTEM » 2880266

PLOW MARKER

· Helps driver monitor

#### » 2880270 GLACIER® PRO HD PLOW

SELECT A BLADE

182.9 CM STEEL BLADE

167.6 CM POLY BLADE

» 2880269

GLACIER® PRO HD PLOW 167.6 CM STEEL BLADE

#### STEP 5 SELECT ACCESSORIES

#### POWER CONTROLLER

» 2879227



the plow blade with the Power Controller

# SELECT ACCESSORIES

#### **PLOW BLADE** SNOW DEFLECTOR

- » 167.6 cm 2879866 » 152.4 cm • 2871808
- **OUICK RELEASE** SKID SHOES
- Helps prevent blade wear
- · Hardened steel for industrial strength

» 2883409

» 2879224

XP 1000 '18

ALL OTHER FULL-SIZE

#### COIL SPRING SPACER

- Keep the front end of the vehicle up and improve ride quality when using
- » 2872655

#### **WEAR BARS**

- Protect your plow blade and minimize wear on the actual blade by installing Wear Bars
- » 182.9 cm · 2879864

2879875

- » HD 182.9 cm » HD 167.6 cm ·
- » 167.6 cm · 2879867

2879868

- » 152.4 cm ·
  - 2871806 » 132.1 cm ·

- plow blade position · Sold in pairs
- » 2872726

- **PLOW LINK**
- » 2204974

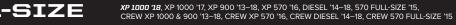
# \*GLACIER HD PLOW SYSTEM

# MAKE QUICK WORK OF THE SMALLER JOBS

Move some snow with the robust and capable Glacier® HD plow system, and discover why a major snowfall can be a the highlight of your week. With a robust frame, beefy poly and steel blade options, convenient Lock & Ride® mounting and dismounting and amazing value, Glacier® HD is a great choice in the dead of winter.







167.6 CM POLY BLADE





#### MID-SIZE + 570 FULL-SIZE

570 FULL-SIZE '16-18, 570/500/ETX '10-18, LHON EV & EV '15-18, CREW 570 '10-18. CREW 570 FULL-SIZE '16-18







STEP 1	STEP 2	STEP 3	STEP

# **SELECT A MOUNT**

NOT REQUIRED FOR XP 1000 '18

» 2879106

GLACIER® HD PLOW MOUNT

GLACIER® HD PLOW FRAME AND IN » 2882927

> REPLACEMENT SHEAR PIN » 2204829

#### SELECT LIFT METHOD

#### POLARIS® HD 4500 LB. WINCH

SEE WINCHES FOI FITMENT P. 70-71

#### SELECT A BLADE

GLACIER® HD PLOW BLADE -182.9 CM STEEL » 2880270

GLACIER° HD PLOW BLADE - 167.6 CM POLY » 2880269

GLACIER® HD PLOW BLADE - 167.6 CM STEEL » 2880268

#### STEP 1 SELECT A MOUNT

GLACIER® HD PLOW MOUNT » 2879105

#### GLACIER® HD PLOW FRAME

REPLACEMENT SHEAR PIN » 2205527

STEP 2

» 2882927

SELECT A FRAME

#### STEP 3 SELECT A LIFT METHOD

POLARIS° HD 3500 LB. WINCH SEE WINCHES FO

» 152.4 cm ·

2871806

2877210

#### GLACIER® HD PLOW BLADE - 167.6 CM POLY

STEP 4

SELECT A BLADE

resistant blade is best for impact absorption needed for serious

» 2880269

GLACIER® HD PLOW BLADE - 167.6 CM STEEL » 2880268

# SELECT ACCESSORIES

PLOW BLADE SNOW DEFLECTOR

- » 167.6 cm 2879866
- » 152.4 cm 2871808
- QUICK RELEASE SKID SHOES
- · Helps prevent blade wear
- · Hardened steel for industrial strength

#### COIL SPRING SPACER

- · Keep the front end of the vehicle up and improve ride quality when using
- » 2872655

#### **WEAR BARS**

- Protect your plow blade and minimize wear on the actual blade by installing Wear Bars
- » 182.9 cm · 2879864

» HD 182.9 cm •

2879875

- » 167.6 cm · 2879867
- » HD 167.6 cm » 132.1 cm · 2879868

#### PLOW MARKER

- · Helps driver monitor plow blade position
- · Sold in pairs » 2872726
- » 2204974

**PLOW LINK** 

Polaris® and Pro Armor® developed a deep partnership thanks to having similar histories and a passion for producing products that enhance vehicle performance. Each wheel and tire Pro Armor® designs and engineers for Polaris® off-road vehicles performs perfectly in the intended environment for its intended use. Developed, tested and

#### TRIPLE-BELTED SIDEWALLS

produced in partnership so you can tackle the terrain ahead.

Sidewalls can be a vulnerable area of any off-road tire. Rocks jump out at your machine and tear into sidewalls. Thanks to reinforced construction in this critical area, Pro Armor® resists when others fail.

# 10-PLY

Pro Armor® builds the toughest tires to keep you running when the terrain turns tough. A higher ply rating means added protection. Choose your tire and ply rating based on use and overall performance needs.

#### DUAL COMPOUNDS

You don't ride or drive in just one type of terrain, so Pro Armor® builds certain tires with multiple wear zones. A dual-durometer design allows the tire to wear better with softer outer lugs and harder inner lugs.

Pile on the miles with Pro Armor tires. Every tire is designed and constructed with longevity in mind. With ratings of 4,828 kilometers and beyond, you are assured long life and performance.

TIRE: DUAL-THREAT

WHEEL: BUCKLE ACCENT

#### **KNOW YOUR TIRES**

DIMENSIONS 28" × 9" R14

TIRE TIRE WHEEL HEIGHT WIDTH DIAMETER

TREAD DEPTH

A lighter tire makes means more grip and for improved vehicle cleaner performance performance

PLY RATING Indicates the overall the tire

SIDEWALL BELTS Sidewall belts resistance to

sidewall punctures

LOAD RATING Tires with higher load ratings can handle more weight

Increases grip in the sand

# TRAIL



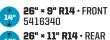
#### PRO ARMOR® **DUAL-THREAT**

- Dual-compound technology and radial construction offer
- Softer durometer rubber on outer edge for overall superior grip and feel
- Harder durometer rubber in the middle for increased traction during acceleration and longer tread life

		TREAD DEPTH	TIRE WEIGHT	PLY RATING	SIDEWALL BELTS	LOAD RATING
2001//	FRONT		12.2 kg			413 kg
26R14	REAR	10	13.6 kg	10	3	503 kg
2001//	FRONT		10	3	503 kg	
29R14	REAR		15.9 kg			599 kg

FRONT

REAR



- 29" × 9" R14 · FRONT 5416342
- 29" × 11" R14 · REAR 5416343

		TREAD DEPTH	TIRE WEIGHT	PLY RATING	SIDEWALL BELTS	LOAD RATING
0001#	FRONT		12.2 kg			413 kg
26R14	REAR	16mm	13.6 kg	10	3	503 kg
2001//	FRONT	10000	13.6 kg	10	3	503 kg
29R14	REAR		15.9 kg			599 kg





#### PRO ARMOR® ATTACK 2.0 NIN

- · Engineered for excellent hard-pack performance
- · Dual-compound technology and radial construction offer performance in all terrains
- · Tight tread pattern for quieter ride

V X A

• Unique, full-face tread design



	TREAD DEPTH	TIRE WEIGHT	PLY RATING	SIDEWALL BELTS	LOAD RATING
FRONT	25	10 F I	10	_	E02 I
REAR	25mm	14.5 kg	10	3	503 kg

PRO ARMOR® ATTACK

· Wider spaced lugs provide more grip in softer terrain

• The best all-purpose tire for all-season traction in any terrain

· Harder durometer lugs promote extended wear, increasing tire life



WHEEL SIZE

#### TREAD PATTERN



#### ATTACK 2.0 VS. ATTACK

- Tighter Tread Pattern = hard pack
- Dual-Durometer Lug = Increased grip & traction ride in all terrain
- 10-Ply Rated = Increased
- Larger size offering in 28" = More ground clearance & trail traction

#### TREAD PATTERN





	TREAD DEPTH	TIRE WEIGHT	PLY RATING	SIDEWALL BELTS	LOAD RATING
FRONT		12.7 kg	_	_	413 kg
REAR	23mm	14.5 kg	8	3	599 kg

# UTILITY



#### PRO ARMOR® HARVESTER™

- · All-around work horse with tread life of 5 000 miles
- Tread pattern designed to withstand anything from the farmyard to the pastures and the trail
- With 10-ply, it can carry the load day in and day out







28" × 10" R14 · REAR



26" × 10" R12 · REAF
5415966 •

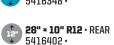
		TREAD DEPTH	WEIGHT	PLY RATING	SIDEWALL BELTS	LOAD RATING
26R12	FRONT		10.9 kg	5 kg 599 kj	388 kg	
SOKIS	REAR	10	14.5 kg		3	599 kg
27R14	FRONT	16 <sub>mm</sub>	14.5 kg	10		599 kg
28R10	REAR		15.4 kg			599 kg



# X Q

#### PRO ARMOR® PRESERVE™ **■**N=W**■**

- Turf-friendly for areas where low-impact from tire tread is needed
- Rounded profile and special tread pattern to limit footprint







26" × 8" R12 · FRONT 5416403 •

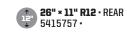
	TREAD DEPTH	WEIGHT	PLY RATING	SIDEWALL BELTS	LOAD RATING
27R14		10.9 kg			388 kg
26R14	16 <sub>mm</sub>	11.8 kg	10	3	599 kg
26R12		12.7 kg			630 kg

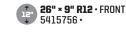




#### PRO ARMOR® XD-K

- 26" Aramid fiber-belted tire to tackle any terrain
- Unique full-face tread design
- · Harder durometer lugs promotes





TREAD DEPTH	WEIGHT	PLY RATING	SIDEWALL BELTS	LOAD RATING
FRONT	12.7 kg		3/1	424 kg
REAR 31.7mi	n 14.5 kg	8	KEVLAR°	499 kg



# ROCK



#### PRO ARMOR® CRAWLER XR

- $\boldsymbol{\cdot}$  Wanna race? This tire grips it all, from the trail to the rocks
- · Square block profile for even surface contact
- $\boldsymbol{\cdot}$  A tougher durometer than the XG to take on the toughest



14" 28" \* 10" R14 · FRONT/REAR · 5415536

DEPTH	WEIGHT	RATING	BELTS	RATING
16mm	14.5 kg	8	3	<b>517</b> kg



#### SINGLE-DUROMETER

Smaller lug height and single-durometer gives this high-speed tire added construction and lateral stability when cornering. Its unique lug design excels in hard-packed,





#### PRO ARMOR® CRAWLER XG

- Big or small, these tires crawl them all
- · A soft, sticky compound makes this tire ideal for both rock crawling and desert running
- · 8-ply, triple-belted ballistic sidewalls resist punctures



15" 28" × 10" R15 · FRONT/REAR · 5416346

TREAD	WEIGHT	PLY	SIDEWALL	LOAD
DEPTH		RATING	BELTS	RATING
20mm	14.5 kg	8	3	<b>503</b> kg



#### **DUAL-DUROMETER**

With its taller lug height and dual-durometer construction, this tire has the perfect balance between high-speed performance, durability and flex in order to grip slick rock.





#### PRO ARMOR® DAGGER

27" × 9" R14 · FRONT 5415617 ·

- · From the trails to the pits, this tire gets you through
- · Deep, self-cleaning lugs and wide tire design for exceptional mud pit
- 27" × 11" R14 · REAR Rounded profile and full lug pattern for on-trail comfort



























#### **A AMPLIFY**

ACCENT: FROM 14" × 7" · 1522956-266
REAR 14" × 8" · 1522957-266
MATTE BLACK: FROM 14" × 7" · 1522956-458
REAR 14" × 8" · 1522957-458

#### **B** BUCKLE

ACCENT: FRONT 14" × 7" • 1522544-266
REAR 14" × 8" • 1522545-266
MATTE BLACK: FRONT 14" × 7" • 1522544-458
REAR 14" × 8" • 1522545-458

© COMBAT NEW

ACCENT: MATTE BLACK:

14" × 7" · 1523284 14" × 7" · 1523283

CYCLONE NEW

MATTE BLACK:

LUGS

15" × 7" • 1523184-266 15" × 7" • 1523184-458

#### **■ FLARE NEW**

MATTE BLACK:

F HALO NEW (BEADLOCK RINGS INCLUDE

ACCENT: MATTE BLACK:

G HEXLR (BEADLOCKS SOLD SEPARATELY)

MATTE BLACK: 15" × 7" · 1522435-458

H REBLR (BEADLOCKS SOLD SEPARATELY)

MATTE BLACK: FRONT 14" × 7" • 1522238-458 REAR 14" × 8" • 1522239-458

#### I SIXR

MATTE BLACK: FRONT 14" × 7" · 1521507-521
REAR 14" × 8" · 1521508-521

LUSTER: FRONT 14" × 7" · 1521507-410
REAR 14" × 8" · 1521508-410

#### ① SHACKLE

ACCENT: FRONT 14" × 7" · 1522546-266

REAR 14" × 8" · 1522547-266

MATTE BLACK: FRONT 14" × 7" · 1522546-458

REAR 14" × 8" · 1522547-458

**⊗** SPLIT

MATTE BLACK: FRONT 14" × 6" · 1522542-458 REAR 14" × 8" · 1522543-458

#### **□** WYDE

MATTE BLACK:

#### » ORANGE CRUSH

#### REPLACEMENT CAPS





#### 12MM × 1.5 SPLINED LUG NUTS

- » 2879332 16 SPLINED LUG NUTS WITH
- » 2879331 · 4 SPLINED LUG NUTS WITHOUT WRFNCH
- » 2204966 SPLINED LUG WRENCH

ALL RANGER™ MODELS





#### POLARIS® CAPS

- » 1521509-410 · LUSTER
- » 1521509-521 MATTE BLACK AMPLIFY, BUCKLE, COMBAT, CYCLONE, FLARE, HALO, REBLR, SHACKLE, SIXR, SPLIT,
- » 1522243-410 · LUSTER
- » 1522243-458 MATTE BLACK





#### PRO ARMOR® CAPS

- » 5453209-410 · LUSTER
- » 5453209-458 MATTE BLACK
- AMPLIFY, BUCKLE, COMBAT, CYCLONE, FLARE, HALO, REBLR, SHACKLE, SIXR, SPLIT, WHITEOUT
- » 1523015-410 · LUSTER
- » 1523015-458 MATTE BLACK
- » 1523063-458 MATTE BLACK WYDE



#### 14" FORGED **BEADLOCK RINGS**

- · Only used on REBLR wheels
- BEADLOCK rings sold individually
- » VOODOO BLUE 1522244-619
- » MACHINED
- 1522244-266 » WHITE 1522244-133
- » INDY RED
- 1522244-293 » ORANGE CRUSH 1522244-589

#### 15" FORGED BEADLOCK RINGS NOT SHOWN

- Only used on HEXLR wheels
- Beadlock rings sold individually
- » BRIGHT WHITE 1522240-133
- » MACHINED 1522240-266
- » INDY RED 1522240-293
- 1522240-589 » VOODOO BLUE 1522240-619

#### REPLACEMENT FORGED BEADLOCK **RINGS - BLACK**

- Only used on COMBAT and HALO wheels
- » 14" 1523146-458 » 15" • 1523147-458

#### TIRE SEALANT

- » 946 ML 2830484
- » 3.8 L 2830485
- » 18.9 L 2830486
- » 18.9 L PUMP



TIRES >	ATTACK *ALL RANGER	DAGGER *ALL RANGER	DUAL-THREAT 26" *ALL RANGER	DUAL-THREAT 29" *MY18 XP 1000 ONLY	PRESERVE 27" *RANGER XP	HARVESTER 27" *RANGER XP	HARVESTER 28" *MY18 XP 1000 ONLY	CRAWLER XR 28" *MY18 XP 1000 ONLY
AMPLIFY Accent	2882390	2882392	2883138	2883146	2883208	2882388	2883225	2882394
AMPLIFY Matte Black	2882391	2882393	2883139	2883147	2883209	2882389	2883226	2882395
BUCKLE Accent	2881335	2881337	2883140	2883148	2883203	2882383	2883220	2881343
BUCKLE Matte Black	2881336	2881338	2883141	2883149	2883204	2882384	2883221	2881344
COMBAT Accent *BEADLOCKS PRE- MOUNTED			2883217	2883219				2883213
COMBAT  Matte Black *BEADLOCKS PRE- MOUNTED			2883216	2883218				2883212
REBLR Matte Black *BEADLOCKS SOLD SEPARATELY	2881381	2881383						2881386
SHACKLE Accent	2881347	2881349	2883142	2883150	2883205	2882385	2883222	2881355
SHACKLE Matte Black	2881348	2881350	2883143	2883151	2883206	2882386	2883223	2881356
SIXR Luster	2881359	2881362						2881371
SIXR Matte Black	2881360	2881363	2883144	2883152	2883207	2882387	2883224	2881372
SPLIT Matte Black	2881404	2881405	2883145	2883153				
THRASHER Matte Black	2881378	2881380						
-	—,,						~~~	i i i i i i i i i i i i i i i i i i i

# SETS

TIRES >	*MY18 XP 1000 ONLY	*MY18 XP 1000 ONLY
CYCLONE ccent	2883160	2883188
YCLONE Matte Black	2883159	2883187
LARE ccent	2883158	2883186
LARE Natte Black	2883157	2883185
IALO ccent beadlocks re-mounted	2883162	2883190
IALO Matte Black BEADLOCKS RE-MOUNTED	2883161	2883189
IEXLR Matte Black BEADLOCKS SOLD EPARATELY	2883154	2883182
VYDE ccent	2883156	2883184
VYDE Natte Black	2883155	2883183

#### TRACKS





• Polaris\* exclusive optimized hub geometry that minimizes feedback and eases steering effort

PROSPECTOR PRO®

TRACK SYSTEM

- Flexible lug design for the highest level of deep snow performance by lifting up in deep snow as opposed to digging down
- Lightweight design with slight weight reduction over Camoplast kit provides for better flotation, eases steering effort and provides better vehicle control



- Install this track system mounting hardware in place of tires and wheels. Tracks » 2879621
- XP 900 '13-18, XP 570 '15-16, XP 1000 '17, DIESEL '14–18, CREW XP 900 '14–18, CREW XP 570 '15–16, CREW
- » 2880071 ETX '15-16, 570 '14-18, 500 '17-18, CREW 570 '15-18
- » 2882783 **NEW** XP 1000 '18

#### PROSPECTOR PRO® TRACK

#### » 2880757

XP 1000 (NON-EPS) '16-17, XP 900 (NON-EPS) '16-18, CREW XP 1000 (NON-EPS) '16-18, CREW XP 900 (NON-EPS) '16-18, XP 900 '13-15, CREW 900 '14-15, XP 570 '15-16, 570 '14-16, 570 (NON-EPS) '17-18, DIESEL (NON-EPS) '14-18, CREW DIESEL (NON-EPS) '16-18

#### » 2880758

XP 1000 (EPS) '16-17, XP 900 (EPS) '16-18, CREW XP 1000 (EPS) '16-18, CREW XP 900 (EPS) '16-18, 570 (EPS) '17-18, DIESEL (EPS) '14-18, CREW DIESEL (EPS) '16-18

#### » 2883313 XP 1000 '18

If using Glacier® Pro Plow System with tracks, Track Plow Extension is required (2889267)

For year around use, Polaris recommends the use of Intake Update Kit (2880673) on any Ranger XP 900 '13-18, RANGER XP" 1000 '17, RANGER XP" 900/1000 CREW '14-18 with tracks installed. To keep intake system working optimally, this kit pre-filters our fine snow and dust.

#### **ADVANCED TECH**

RIGID® lights are driven by Aluminum PCB Smart Boards® with copper thermal conductive pads, gold-plated electrical contacts, 6063-T5 aircraft aluminum extruded housings treated with Alodine® corrosion preventive and Tiger Drylac® UV protection polyester powdercoating.

#### **EXCLUSIVE OPTICS**

RIGID® hand-selects the brightest high-tech LEDs from the best manufacturers. The LEDs shine through patented optics that maximize total light output and efficiency. RIGID® lights feature impact-resistant polycarbonate lenses for a 100% water/dustproof seal.

#### RIGID' LIMITED

**LIFETIME WARRANTY\*** 

If you own a RIGID® light and it breaks, we will replace or repair it for life.\*



√ PÜLSE RIGID LIGHTS ARE POLARIS PULSE™ READY

#### ADAPT LED **LIGHT BARS**

FALL AVATLARTITTY NEW

MATCH YOUR STYLE

Choose from any color in the spectrum to reflect your style or current mood

CONTROL FROM

controller allows you to control the beam pattern and color.



#### SR-SERIES PRO LED LIGHT BARS NEW

These single-row LED light bars provide a sleek, powerful, low-profile lighting solution that measures less than 5 cm tall. The SR-Series is designed to project light at extreme distances while consuming very little power. Rugged, durable and ready for anything.



#### D-SERIES PRO NEW

Adjust the lighting pattern for your needs via

the in-dash controller. As your speed changes, you can dial in the light from spot to flood.

These lights produce extremely high output while consuming very little power. The compact size and shape allow the D-Series LED light to fit almost anywhere and be used for virtually any lighting application.

#### **RUGGED STYLING DURABLE CONSTRUCTION**

Pro Armor® lights are designed to be big and beefy with an aggressive style all their own. Housed in IP67 marine-grade rated UV polyester powdercoated with precisioncast end panels and oversized, extruded aluminum heat sinks to keep

#### **EXCLUSIVE** OPTICS

Counting up to 66 3-5 watt CREE® LEDs, Pro Armor® builds bright lights designed for any riding experience. All that power is directed through heat-dissipating aluminum printed circuit boards for streamlined heat management.



PRO ARMOR® LIGHTS ARE POLARIS PULSE™ READY

PRO ARMOR



#### **DUAL-ROW LED LIGHT BARS**

For the most spread and the farthest illumination downrange, Pro Armor® Dual-Row Light Bars are easy to mount and perform beyond expectations. Choose from several lengths and configurations.



#### SINGLE-ROW LED LIGHT BARS

Powerful and compact, these low-profile light bars look sleek and let you light up the night. Choose from several lengths and configurations to extend your ride.



#### **CUBE LED LIGHTS**

Small and powerful, these cube lights can be mounted in strategic locations for added illumination.

#### **8 BEAM PATTERNS**

Select from 15 to 90 degreesthe pattern changes when and how you want.

#### BEAM ADAPTS TO ANY SITUATION

10" ADAPT

2883125

Available Fall 2017

D-SERIES DRIVING

2883128

Comes in a pair

2883126

Comes in a pair

D-SERIES D-SERIES FLOOD SPOT

2883127 Comes in a pair

RAW LUMENS: 3168

SR-SERIES 32"

2883124

10" SPOT

2883121

SR-SERIES

SR-SERIES 10" FLOOD

2883122

SR-SERIES

10" COMBO

2883123

DUAL-ROW DUAL-ROW 30" 20" СОМВО COMBO

DUAL-ROW

10"

FLOOD

SPOT

DUAL-ROW

10"

2882313

SINGLE-ROW

11"

FLOOD

SINGLE-ROW 11" SPOT

SINGLE-ROW

33"

COMBO

COMBO

SINGLE-ROW

40"

FLOOD

DUAL-ROW

CUBE

DUAL-ROW

CUBE

SPOT

#### WIRING HARNESSES REQUIRED FOR INSTALLATION OF RIGID' & PRO ARMOR' LIGHTS

LEARN MORE ABOUT POLARIS PULSE ON P. 86

#### 2018 RANGER XP® 1000 WITH POLARIS PULSE®

Battery Connection Cable factory installed on RANGER XP® 1000 '18

#### ROOF MOUNTED LIGHTS

#### 1 LIGHT WITH 1 SWITCH

· Roof (2882911, 2882912, 2882913) - **See p. 18** • Polaris Pulse™ Roof <u>6 • 2882904</u>

• Polaris Pulse" Wiring Harness - 1 LED Light Bar • 2883230

#### 2 LIGHTS WITH 1 SWITCH

- Roof (2882911, 2882912, 2882913) See p. 18
- · Polaris Pulse™ Roof 6 · 2882904
- Polaris Pulse" Wiring Harness 1 LED Light Bar 2883230
- · Y-Harness · 2879860

#### FRONT BUMPER MOUNTED LIGHTS

#### 1 LIGHT WITH 1 SWITCH

• Polaris Pulse™ Wiring Harness - 1 LED Light Bar • 2883230

#### 2 LIGHTS WITH 1 SWITCH

- Polaris Pulse" Wiring Harness 1 LED Light Bar 2883230
- Y-Harness 2879860

#### OTHER RANGER®

#### BATTERY CONNECTION CABLES • Full-Size 2/3 Seat • 2879388

- Full-Size Crew 287968
- Mid-Size 2 Seat 2879990
- Mid-Size Crew 2880929

#### 1 LIGHT WITH 1 SWITCH • LED Harness • 2882209

**2** LIGHTS WITH **1** SWITCH

# POLARIS ENGINEERED®






# MADE EASY

POLARIS PULSE" IS A
REVOLUTIONARY way to provide
additional power locations on
your vehicle, and makes adding
electrical accessories a snap.
Installation of any accessories
- such as light bars, dome lights
or audio are easier to install on
the roof or cab by eliminating
the need to run wires through
the hood area or through the
vehicle cage.

- To install accessories, simply plug the harness into the Polaris PULSE\* hub
- No need to remove nuts and stack wire terminals like a three-post terminal setup
- Using the Polaris PULSE plug in place of ring terminals removes the opportunity for arching, unlike a three-post terminal setup
- By plugging in your accessories, a secure connection is guaranteed every time

LOOK FOR THE POLARIS PULSE" LOGO THROUGHOUT THE CATALOG IDENTIFYING POLARIS PULSE" READY ACCESSORIES.







# POLARIS® INTERACTIVE DIGITAL DISPLAY 2.0

#### FEATURES

- Exporting capabilities for created tracks and waypoints from the display to USB drive
- Course-up arrow option with rotating background map now available
- Distance to a selected waypoint shown on the map screen
- Automatic day/night brightness change based on time of day and day of year
- New riding screen with increased visibility of
- · Gear indicator enlarges on gear change
- High resolution, 4.3" full color LCD display
- Bluetooth connectivity allows you to pair your smartphone and check missed calls, text messages, battery life and signal strength
- GPS connectivity offers exact location information including elevation, latitude/longitude and compass bearings

#### » 288155

XP 1000 '17, XP 900 '13-18, XP 570 '16, DIESEL '14-18, 570 FULL-SIZE '15, CREW XP 1000 & 900 '13-18, CREW XP 570 '16, CREW DIESEL '14-18, CREW 570 FULL-SIZE '15 REQUIRES RANGER. install kit (2880567)

EXTENSION HARNESS REQUIRED FOR CREW (2413116)

#### POLARIS' INTERACTIVE DIGITAL DISPLAY INSTALL KIT

 Includes all-new instrument panel, necessary mounting hardware, wiring harness, etc. to install the Polaris' Interactive Digital Display

#### » 2880567

XP 1000 '17, XP 900 '13-18, XP 570 '16, DIESEL '14-18, 570 FULL-SIZE '15, CREW XP 1000 & 900 '13-18, CREW XP 570 '16, CREW DIESEL '14-18, CREW 570 FULL-SIZE '15

#### **AUXILIARY BATTERY KIT**

- Recommended to use up to two batteries
- » 2880555

EV '15-18, EV LI-ION '18, EV LI ION '16

#### **EV QUICK CHARGING KIT**

» 2880556

EV '15-18, EV LI-ION '18, EV LI ION '16

#### SPEEDKEY

#### » 2879988

XP 900 '14–18, XP 570 '15–16, XP 1000 '17–18, XP 1000 HL '18, ETX '15–16, CREW XP 900 '14–18, CREW XP 570 '15–16, CREW XP 1000 '17–18, CREW 570–4 '15–18, 570 '15–18, 500 '17–18



#### **DIESEL BLOCK HEATER**

- Provides heat to the engine for sure starting in extreme cold
- Includes thermostat for auto shut-off to prevent overheating
- » 2880826

DIESEL '14–18, CREW XP 900 '15,



#### EPS (ELECTRONIC POWER STEERING) KIT

Enjoy smooth, responsive, automotive-quality power steering

#### » 2880083

XP 900 '13–18, XP 570 '15–16, XP 1000 '17, XP 1000 HL '18, CREW XP 900 '14–18, CREW XP 570 '15–16, CREW XP 1000 '17–18

» 2879970

CREW 570-4 '15-18, 570 '15-18, 500 '17-18



#### SPECIFIC NEEDS, SPECIFIC OILS

Polaris® invests millions in engine development, and part of that investment is making sure its lubricants-critical to engine performance-are the right formula for your specific engine. The amount of testing data and engineering resources used in developing Polaris® lubricants would overwhelm an aftermarket company. Therefore, the aftermarket must spec an oil to an industry-wide standard that must account for a variety of operating parameters.

PS-4 is designed specifically for Polaris® 4-cycle engines and has high film strength and wear protection under extreme loads and temperatures. Exclusive anti-wear additives protect engine parts with extra rust and corrosion protection.

#### **PS-4 FULL-SYNTHETIC OIL**

- PS-4 is optimal for ambient operating -40° C to 38° C
- » .95 L 2876244
- » 3.8 L 2876245 » 60.6 L • 2876247
- » 208 L 2876246 » 1249 L • 2878814

#### **PS-4 OIL CHANGE KIT**

- Contains the correct amount of oil for your vehicle and correct oil filter
- » 2202166 SINGLE 570, TWIN 600, TWIN 700, TWIN 800

15W40 SUMMER

**DIESEL ENGINE OIL** 

- » 2879323 RANGER\*/RZR\*
- » 2880913
- » 2877473 330-500, SPORTSMAN' 550/850/1000
- POLARIS ACE®/ETX 325
  - » 2879NN4
- Contains the correct amount of oil for your vehicle and correct oil

**OIL CHANGE KIT** 

**PS-4 EXTREME-DUTY** 

**FULL-SYNTHETIC OIL** 

PS-4 EXTREME-DUTY

• PS-4 Extreme Duty is

optimal for ambient

-18° C to 54.4° C

» .95 L • 2878920

» 3.8 L • 2878919

operating temperatures of

- SINGLE 570, TWIN 600, TWIN 700, TWIN 800
- » 2878924 330-500, SPORTSMAN

» 60.6 L • 2879003

» 208 L • 2879002

» 1249 L • 2879001

- » 2879324 RANGER\*/RZR\* 900/1000
- » 2881697 RZR\* TURBC

#### **5W40 ALL-SEASON DIESEL ENGINE OIL**


- ».95 L 2879832
- » 3.8 L 2881083

#### **ORV MAINTENANCE KIT**

- Includes: 1.4 L AGL, .95 L Angle Drive Fluid, .5 L Demand Drive Fluid, 29.5-88.7 mL tube of All-Season Grease
- » 2880425

».95 L • 2882515


#### POLARIS<sup>®</sup> PS-4



Polaris\* PS-4 oils exceed the latest industry protection standard as set by the API. Our proprietary additives clean and protect critical ne parts under high operating temperatures.



When tested against competitive oils, camshaft bearing races and lobes exhibit less wear when protected by Polaris' PS-4 oil.



stronger viscosity protection for gears, cams and

PS-4

WHY VISCOSITY MATTERS: Polaris® engines are designed to operate using oils rated at a specific viscosity. Viscosity is the measure of an oil's nce to flow and shear and a way to gauge an oil's "film strength", which is a critical component in preserving engine life when an oil is subject to high heat or heavy loads.

#### **ENGINEERED TO** MAXIMIZE THE LIFE OF YOUR RIDE

All Polaris® fluids-from anti-Trust the only fluids perfectly

#### **AGL**

A proprietary blend of additives designed to optimize Polaris® ORV transmission life. Extreme pressure additives protect gears, drive chain and bearings from scoring and wear. Unlike typical gear case oils, AGL's unique viscosity range allows instant flow and film protection in extreme cold or high heat environments

- » .95 L · 2878068
  - » 9.5 L 2878070
- » 3.8 L · 2878069 » 208 L • 2879594

will ensure optimal vehicle performance Please refer to your owner's manual for

freeze to brake fluid-are developed for your vehicle. engineered for your needs.

#### U-JOINT GREASE

Polaris" U-Joint Grease is a heavy-duty lubricant formulated with molybden: disulfide to accept the high shock applications of Polaris" ATV shaft drive universal inints

» 88.7 ML • 2871515 » 414 ML • 2871551

#### **DOT 4 BRAKE FLUID**

Polaris" DOT 4 Brake Fluid is a high-quality brake fluid designed for use in Polaris' hydraulic brakes. Superior high-temp characteristics plus anti-corrosive additives extend the life of brake system components and provide consistent, positive braking

» 355 ML. • 2872189

#### ANTI-FREEZE

Polaris® Extended Life Coolant contains organic acid technologies to prevent corrosion on metal components. eliminate scaling and maximize cooling

- » .95 L 2880514
- » 9.5 L 2880513
- » 208 L 2880512

#### **DEMAND DRIVE FLUID**

Engineered specifically for Polaris® ORV front drive systems. Provides positive 4WD engagement in extreme cold or high heat conditions. Unique friction additives protect internal components under heavy loads and promote positive engagement

- ».95 L 2877922
- » 9.5 L 2877923

#### **LUBE ACCESSORIES**



#### GREASE **GUN KIT**

» 2871312



# SIPHON

- Use with gas, water, oil, and other
- » 2830513



#### **2D BATTERY-**OPERATED PUMP

- Liquid transfer pumps 4.7-5.7 L/min



Convenient easy pour flex spout fits all Polaris" quart, gallon and 9.5 L bottles

SPOUT

FIFX

» 2871285



#### PUMP



» 2870465 ATTACHES TO 3.8- OR 9.5- LITER BOTTLE FOR EASY,




#### SHOCK OIL ».95 L • 2870995

PREMIUM GAS

### FLUID

CASE SYSTEMS



#### CHAIN LUBRICANT

» 473 ML. AEROSOL 2872348

ALL-SEASON GREASE

TUBE

- » 88.7 ML 2871322 » 473 ML. • 2871423
- SPORTSMAN®, RANGER® RZR° ANGLE DRIVE GEAR



#### SCENTED **ADVANCED FUEL** TREATMENT

- 29.5 mL pouch treats 18.9 liters
- Scented formulas provide pleasant fragrance through the exhaust system
- · Alcohol free: safe for all powerports application
- » MINT 2881418 » STRAWBERRY • 2881419
- » UNSCENTED 2881420
- EACH FORMULA 2881421

#### Polaris" Carbon Clean prevents ethanol corrosior stabilizes fuel. cleans fuel injectors, piston ring lands, intake systems and chambers. Helps maintain peak HP » 355 ML • 2881413

#### **CARBON** CLEAN



#### **FUEL** TREATMENT Advanced Fuel

Treatment prevents ethanol corrosion and stabilizes fuel for up to 2 vears. Dualantioxidant formula protects against gum and varnish for easy

**ADVANCED** 

» 355 ML • 2881416 » 9.5 L • 2881417



# FOR THE LIFE OF YOUR RIDE

#### THE KEY TO KEEPING YOUR POLARIS® OFF-ROAD VEHICLE PERFORMING

as well as the day you brought it home is proper maintenance. Items like belts, filters and batteries represent only a few of these critical items engineered specifically by Polaris<sup>®</sup>.

# POLARIS ENGINEERED™ **DRIVE BELTS**

Polaris Engineered<sup>™</sup> belts deliver unmatched performance for your off-road vehicle. Our belts are developed and tested on all our engines for all environments and conditions. This ensures it doesn't merely fit your vehicle—it outperforms your expectations.

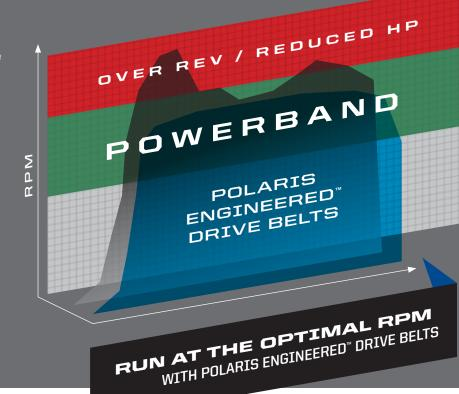


#### TESTED, PERFECTED

We test each belt on the intended vehicle
- we don't try to make an existing belt
"just work." The tolerances are tighter
than aftermarket alternatives, meaning
less heat for your engine, and you won't
have to recalibrate your clutch in order
to run at the engine's optimal RPM.
Aftermarket belts fluctuate in and out
of the optimal power band, which means
more wear on your clutch and more
maintenance needed to maintain power.

#### **OUR INVESTMENT**

We average of field testing and thousands of dyno hours on each engine to ensure the Polaris drive belt on your machine gives you peak performance with each and every ride.



#### MAINTENANCE SCHEDULE

25 HRS/805 KM

# BREAK-IN MAINTENANCE

ENGINE OIL: CHANGE

GENERAL LUBRICATION: ALL FITTINGS, PIVOTS, CABLES, ETC.

AIR FILTER:
INSPECT & CLEAN
REPLACE AS NEEDED

100 HRS/1609 KM

MONTHS

ENGINE OIL: CHANGE

DRIVE BELT:
INSPECT & ADJUST
REPLACE AS NEEDED

TRANSMISSION FLUID: CHANGE 18
MONTHS

150 HRS/2414 KM

ENGINE OIL: CHANGE

BATTERY:
TEST, CLEAN &
CHECK FLUID LEVEL

**DRIVE BELT:** INSPECT & ADJUST

REPLACE AS NEEDED

TIRES:
INSPECT CONDITION
& PRESSURE

24

200 HRS/3219 KM

SERVICE ITEMS AND VEHICLE SPECIFIC TIMING

CHECK VOUR OWNER'S MANUAL FOR ADDITIONAL RECOMMENDED

ENGINE OIL: CHANGE

BRAKE PADS & FLUID: INSPECT & CLEAN

> SPARK PLUGS: INSPECT

> > REPLACE AS NEEDED

30 MONTH

350 HRS/5633 KM

ENGINE OIL: CHANGE

BATTERY:
TEST, CLEAN &
CHECK FLUID LEVEL
REPLACE AS NEEDED

DRIVE BELT:
INSPECT & ADJUST
REPLACE AS NEEDED

REPLACE AS

GENERAL LUBRICATION: ALL FITTINGS, PIVOTS, CABLES. ETC. 36

500 HRS/8047 KM

ENGINE OIL: CHANGE

AIR FILTER: INSPECT, CLEAN

REPLACE AS NEEDED

COOLANT: CHECK LEVEL REPLACE EVERY 2 YEARS

**GEARCASES:** CHECK OIL LEVEL



POWERFUL, PORTABLE, DURABLE. These digital inverter generators are built to match your outdoor lifestyle, and are tested to the same rigorous standards as every Polaris® product. The 1000-watt generator is best for running a single device with low wattage requirements. The 2000-watt generator runs multiple devices with added surge protection and start-up wattage. The 3000watt generator handles high-output needs and runs multiple devices. It also includes electric start for ease of use when needed.

#### WHICH GENERATOR FITS YOUR NEEDS?

START by adding up the running watts of everything you might power at the same time. (Use the chart on below)



NEXT, pick the device with the highest running watts, and add its starting watts to the previous total.



NOW you have the total amount of watts you need from your generator. Select a generator with a slightly higher wattage.

Startup Running Wattage Wattage 55" LCD TV 150 0 CROCK POT 500 RADIO 50-200 LAPTOP 200-250 625W MICROWAVE 625 FRIDGE OR FREEZER 700 700 COFFEE MAKER 1300 800 SUMP PUMP: 1/3 HP 1300 800 BLENDER 1000 1000 ELECTRICAL GRIDDLE 1500 71/4" CIRCULAR SAW 1700 1400



**POLARIS POWER® INVERTER GENERATORS** 

» 1000 WATT • P13GDGANA

» 2000 WATT • P13GDGBNA

» 3000 WATT • P13GDGCNA



#### **POLARIS POWER® CABLE KIT**

Use a parallel cable kit to easily connect two Polaris Power' generators together to increase the total power available to a load

» 3410281

AIR CONDITIONER



#### **POLARIS POWER®** TIE-DOWN LEADS

 Secure your Polaris Power Generator by inserting the Lock & Ride Tie Down Leads into the handle and running a strap across to tie down the generator

· Secures Lock & Ride" accepting gear

• Safely provides a point for 2.5 cm wide

» 2880959

1500



POLARIS POWER® COLD

Ensure smooth running of your Polaris
 Generator in sub-zero temperatures

Prevents ice blockage in the crankcase breather tube, which may lead to operational issues including oil leakage

disconnect for warm weather operation

• Installation required, no need to

Exclusively designed for use with Polaris\* P1000i & P2000i inverter

**WEATHER KIT** 

» 2881433

# **GENERATOR OIL**

 Corrosion inhibitors protect against rust and oxidation during long-term storage

**POLARIS POWER®** 

» .95 LITERS • 2879383

#### **POLARIS POWER**<sup>®</sup> **GENERATOR** STORAGE COVERS

Keep your generator looking like new with a strong, durable cover that is resistant to mold, mildew, tears and abrasions

COVER • 2686441

COVER • 2686443

» 2000 WATT COVER • 2686442





12,000 mAh capacity. Two 5V/2.1A USB outputs, 200-lumen flashlight and a digital battery life monitor. Includes storage case, smart jumper cables, car charger, wall charger and user quide. 1-year limited warranty.

» 2830495



Never let a dead vehicle battery slow you down again. The Polaris® Flex Jumpstarter is a compact solution that provides the power to get your ride started. Flex is small enough to be stored in your glovebox, and holds its charge so you can count on it when it's needed. In addition to being able to jumpstart ATVs, ORVs, snowmobiles, motorcycles, cars & trucks, Flex can also charge any USB capable device through its dual USB outlets. Flex has the ability to jumpstart up to a 6.4L engine.

# **BatteryMINDer®**

Make sure your vehicle's battery is properly maintained and ready when you need it the most with a BatteryMINDer®. A tired battery is waiting for the perfect time to ruin your day, so make sure it gets charged and cycled properly. Easily one of the most essential pieces of equipment every garage needs.

#### BATTERYMINDER® 1510 1.5-AMP

- · Recovers weak batteries
- · Ambient temperature sensor with wide operating range ensures the battery will never be overcharged or undercharged regardless of temperature extremes
- Extends battery life up to four batteries not being properly charged or maintained over their lifetime
- · Automatic full-time high frequency (not high voltage)
  pulse type desulfation
- · Reverse polarity, short circuit protection

» 2830404

#### BATTERYMINDER® 2012 AGM 2-AMP

- Designed for High-Performance Speci AGM Sealed Batteries
- Guaranteed to never overcharge, regardless of how long connected
- Temperature compensation ensures proper charge in hot or cold environments
- Ambient temperature sensor with wide operating range ensures the battery will never be overcharged or undercharged regardless of temperature extremes
- Maximizes battery life and capacity, reconditions weak batteries
- » 2830438

#### BATTERYMINDER® 1.5 AMP CONVERTIBLE

- BatteryMINDer \* 1.5 amp On-board or Benchtop
- Complete with two mounting brackets for multiple vehicles/locations, fully-insulated battery clips and ring terminal-assembly for permanent direct-to-battery attachment.
- · Charges, maintains, recovers 12-volt batteries
- · Maintains up to four batteries at a time
- · Attaches to battery while in vehicle or for Guaranteed to never under- or overcharge
- Recovers and reconditions deeply discharged batteries automatically, using high-frequency pulse type desulfation circuitry
- · Can extend battery life up to four times

#### BATTERYMINDER® EZ CONNECT

- Allows for quick and easy connecting and disconnecting of your BatterMINDer, includes a set of ring terminals
- » 2830411

» 2830511

#### BATTERYMINDER® 3.7 M CABLE

- Made with heavy-duty 16 gauge black zip cord featuring automotive SAE bullet connectors
- » 2830410

#### BATTERYMINDER® SPLITTER

- A simple, safe and affordable way to connect two batteries simultaneously for easy battery maintenance, cap includes a set of ring terminals
- » 2830409

#### BATTERYMINDER® **RING TERMINAL**

- Features 61 cm long 18-gauge wire
- Plug has standard 5/16" negative and 3/8"
- · Replaceable 15-amp in-line fuse for circuit protection
- Uses SAE quick connector and cap
- » 2830437

# TOOL STORAGE SOLUTIONS

Give your tools a dedicated spot with a properly sized rolling base. Extra-deep drawers are great for storing power tools and bulky items.



CHOOSE YOUR TOP

#### CHOOSE YOUR BASE I



#### POLARIS® 76 CM 5-DRAWER ROLLER CABINET

- · 78cm W x 104cm H x 52cm D
- » TEXTURED FINISH 2830406\*



#### **POLARIS**<sup>®</sup> **76 CM PORTABLE** WORKSTATION

- 78cm W x 52cm H x 45cm D
- » TEXTURED FINISH



#### POLARIS® 104 CM PORTABLE WORKSTATION

- 104cm W x 55cm H x 45cm D
- » TEXTURED FINISH 2830407\*



POLARIS® 104 CM



#### POLARIS® 104 CM STANDARD TOP CHEST

- 103cm W x 52cm H x 50cm D
- » HIGH-GLOSS FINISH

# POLARIS

Three extra-long drawers provide

storage for tools of all shapes and sizes

#### POLARIS<sup>®</sup> 183 CM 19-DRAWER **ROLLER CABINET**

- 183cm W x 119cm H x 64cm D
- » HIGH-GLOSS FINISH

#### POLARIS<sup>®</sup> 183 CM STAINLESS STEEL TOP

- 183cm W x 2.5cm H x 64cm D

#### \* Tools not included

#### DON'T FORGET THE **FINISHING TOUCHES**



UPGRADE



#### **POLARIS POWER® TOOL CADDY**

- · Hangs from fence rail of roller tool cabinets
- » SILVER 2830430\*



#### **POLARIS® HAND TOOL CADDY**

» SILVER • 2830431\*



#### **BADGES**

- » RANGER\* 2830413
- » RZR° <u>мот яномм</u> 2830412

#### FINISH YOUR GARAGE



#### **POLARIS® MAGNETIC PARTS TRAY**

» SILVER • 2830432



#### POLARIS® 84 CM **TELESCOPIC MAGNET**



#### POLARIS® 30.5 CM HI-TORQUE RATCHETING DRIVER

» BLACK / BLUE • 2830434



#### POLARIS<sup>®</sup> LED POCKET **FLASHLIGHT**

» BLACK • 2830436



#### **POLARIS® HEAVY-DUTY SCRUBBER**

» 90 COUNT • 2830441



#### POLARIS® SHOP TOWELS

- » 200 COUNT SHOP TOWEL ROLL WITH DISPENSER 2830402 SHOWN
- » 200 COUNT REFILL
- » 64 COUNT SHOP TOWEL

# POLARIS

NEW

#### **ROLL IT WHERE** YOU NEED IT

Inspired by the carts that top racing teams use, this cart offers the best in storage and portability. Whether in the shop or out in the field, your tools go where you need them the most.

#### **TOOL CART**

- Rolling design allows for maximum portability
- · Large tires for performance in all types of terrain
- Take your tools where you need them easily and securely
- » 79 cm W X 49 cm H X 100 cm D 2830512

**LIFTS** 

q

# ELEVATE

YOUR WORK





· Raises vehicle up to

maintenance faster

• Dual-locking safety

latch for added

81.3 cm to make repairs &

and easier

safety

#### **POLARIS® VEHICLE LIFT**

- to the underside of
- Manual and pneumatic operation available
- » 1205 LBS (547 kg) » 2300 LBS (1043 kg) 2830425 2830424

#### **VEHICLE LIFT ATTACHMENTS**

- » RZR°/RANGER° 2830428
- » ATV/POLARIS ACE® 2830427
- » SNOWMOBILE 2830426



**POLARIS® X3 CREEPER** 

· Three positions: flat, 45-degree angle

· Helps you perform any repair with ease

· Stay dry and warm away from cold, wet

· Easily stores away when not in use

or seated work stool

» BLACK • 2830429

#### **PREMIUM TIRE SEALANT**

- bead leaks and punctures up to 1/4" on standard tires and
- Helps maintain air pressure fo the life of the tire
- Helps seal the tire bead
- 100% water soluble for
- 95 L 2830484 » 3.8 LITERS • 2830485
- » 18.9 LITERS 2830486

- · Will not rust, corrode or
- Remains fluid and effective in
- Easily installed through existing tire valve stem with valve core removed
- » 18.9 LITER PUMP 2830487
- » 208 LITERS 2830489
- » 1041 LITERS 2830488

#### HOW IT WORKS

Tire sealant remains liquified inside your tire until a leak develops in the tire or wheel.

Once a leak occurs, the tire sealant rushes out of the tire and quickly creates a permanent, solid plug.



The permanent solid plug pressure of the tire continue vour ride

# KEEP IT CLEAN

#### PRE-TREAT

#### MUD SHIELD PRE-TREATMENT

- Inhibits the adhesion of dirt, mud and snow, making cleaning your vehicle faster and easier.
- » 473 ML AFROSOL

#### **NEVER RUST SPRAY®**

- Synthetic formula highly resistant to water protects against rust and corrosion while
- » 473 ML AEROSOL

- lubricating metal surfaces.

#### CLEAN

#### XP WASH®

- · Foaming, highly concentrated wash easily removes the most stubborn and intense dirt
- » 946 МІ

#### XP SPRAY WASH®

- Effortless biodegradable, high-performance wash ideal for removing dirt, oils and carbon—simply spray on, spray off and go.
- » 946 МІ

#### ALL-PURPOSE **CLEANER**

- non-streak, foam formula cuts through grease, dirt and film -leaving an invisible, dirtlong-lasting results.

#### GLASS CLEANER

- Heavy-duty foam non-streak formula cuts through grease, dirt. dried bugs and film, leaving a crystal-clear dirt-resistant barrier for long-lasting
- » 473 ML

#### POLARIS® POLISH

- Easy protection and shine—spray on, wipe off and go. For ideal use on painted and plastic surfaces. Contains carnauba wax.
- » 473 ML

#### **INSTANT SHINE & DETAILER**

- Spray and wipe formula-cleans, polishes and
- » 473 ML

» 473 ML

#### SHOP CLEANERS

#### ALL-PURPOSE **CLEANER PLUS**

#### VEHICLE & **EQUIPMENT WASH**

- Concentrated, professional-grade formula powers through vehicle buildup dirt and grease with a spot-free rinse. Treat up to 121 liters. Biodegradable.
- » 3.8 L 2830417 » 18.9 L 2830422

#### HD CLEANER **& DEGREASER**

#### TRAILERING

SHINE

#### RampPro BY **CALIBER**<sup>™</sup>

- Designed for ATVs and UTVs up to
- · Integrated grip glides for ultimate traction
- · Sides fold for compact transportation
- » 132 cm × 229 cm 2883005

#### **ALUMINUM ARCHED LOADING RAMPS**

- » 2,000 LB. (907 KG) CAPACITY 193 CM × 30.5 CM 2875384
- » 3,000 LB. (1361 KG) CAPACITY 224 CM × 30.5 CM

#### **LIGHTWEIGHT TRI-FOLD RAMPS**

- · Capacity up to 1,500 lb. (680.7 kg) · Safety straps included
- » 183 CM × 130 CM 2875385
- » 208 CM × 130 CM 2875860

#### · Ramp folds up for transport · Ramp folds up for transport

- Capacity up to 1,500 lb. (680.7 kg) · Safety straps included

**ARCHED RAMPS** 

» 224 CM × 30.5 CM • 2875387

**FOLDING ALUMINUM** 

#### **RECEIVER HITCH**

- » 2" (5 cm) RECEIVER 2875320
- » FRONT HITCH RECEIVER 2878846



#### **TRAILER BALL** 34" SHANK

- » 17/8" 2877602
- » 2" 2877603



#### **TIE-DOWN RATCHET STRAPS**

- 1½" (3.8 cm) shockstrap ratchet wit
- » 2859047-01 · RED
- » 2859047-02 BLACK



#### TRAILERING COVERS BY POLARIS®

- 570 '15-18, ETX '15-18, EV '15-18, EV LI-ION '18
- CREW 570 '15-18, CREW XP 1000 & 900 '14-18, CREW DIESEL '15-18
- XP 1000 & 900 '13-18, 4X4, XP, HD '09-13, 4X4, XP, 2X4 '05-08, XP 570 '15-18, DIESEL '15-18



#### **TENACITY** HELMET

- Injection-molded plastic
- 1450 grams
- 14 intake and 8 exhaust vents for airflow
- DOT and ECE Certified
- » 2868624 PINK XS-2XL

#### COOLING SHIRTS

- 100% poly, chemical-free patented fabric from CoolCore®
- Moisture wicking to keep
- Moisture transportation to keep you cool
- UPF 45+
- » MEN'S 2868753 GRAY/ORANGE • S-3XL
- » WOMEN'S 2868755 GRAY/PINK S-3XL



#### 509° ALTITUDE HELMET

- Thermo poly alloy shell
- 1260 grams
- 8 intake/exhaust vents for airflow
- DOT and ECE2205 Certified
- » 2868539 LIME S-4XL

#### ORV RIDING JERSEY

- 100% poly
- Side mesh panels for venting
- » 2868711 BLUE/LIME S-3XL

#### **ORV RIDING** GLOVES

- Lycra panels provide flexibility in grip
- Soft flex graphics on knuckles for protection
- Lightly padded palm for comfort
- Machine washable
- » 2868712 BLUE/LIME S-3XL





#### **CAMO TRUCKER CAP**

» 2868750 • CAMO • ONE SIZE

#### **HUNTER HOODIE**

- » MEN'S 2868716 OLIVE HEATHER
- » WOMEN'S 2868721 (NOTSHOWN) OLIVE HEATHER S-3XL

#### CAMO HOODIE

- » WOMEN'S 2867898 CAMO
- » MEN'S 2867879 [NOTSHOWN] CAMO • S-3XL



#### 'MERICA RETRO CAP

» 2867757 • BLUE/RED • ONE SIZE

#### MEN'S RETRO TEE

» 2868571 • GRAY • S-3XL

#### **WOMEN'S RETRO CAP**

» 2868617 • GRAY • ONE SIZE

#### **WOMEN'S 3/4 BASEBALL TEE**

» 2868584 • GRAY/PINK • S-3XL








#### **MEN'S ROSEAU** HOODIE

» 2868576 • OLIVE S-3XL

#### WOMEN'S RETRO HOODIE

» 2868592 • BERRY S-3XL



PINT GLASS

SET OF 2

» 2866265

**RETRO CLOCK** 

» 2868662

» 2867766 • BLACK • ONE SIZE

#### **MEN'S EST TEE**

» 2868570 • BLACK • S-3XL

#### **MEN'S HEX TEE**

» 2868568 • NAVY • S-3XL

#### **WOMEN'S SCRIPT**





**WOMEN'S FULL ZIP** RETRO HOODIE » 2868595 • CHARCOAL HEATHER

# POLARIS

#### **HEX CAP**

#### **CREW SWEATSHIRT**





#### **WOMEN'S ROSEAU TEE**

» 2868586 • BLACK • S-3XL

#### MEN'S MFG CO TEE

» 2868776 • BLACK • S-3XL



ORANGE/CAMO ONE SIZE

MEN'S

# **CAMO TEE**

» 2868757 • CAMO S-3XL

#### **MEN'S TEXTILE** RIDING JACKET

» 2867875 • COFFEE S-3XL





#### CAMO **WATER BOTTLE**

» 2867962

CAMO CAN

KOOZIE

#### CAMO STEERING WHEEL **COVER**

» 2867961

» 2867963

#### CAMO CAMO COFFEE **BOTTLE** TRAVEL MUG KOOZIE

» 2867964

CAMO BOTTLE **OPENER** 

» 2868663

» 2867965