



XTREME PERFORMANCE





RZR[®] XP TURBO EPS WALKER EVANS[®] RZR[®] XP TURBO EPS FOX[®] EDITION

TRAIL



RZR° 570

4-SEAT



RZR[®] XP 4 1000 EPS



































































RZR[®] XP 1000 EPS HIGH LIFTER EDITION

SPECIAL EDITION

SPORT





RZR[®] XP 4 1000 EPS HIGH LIFTER EDITION

















RZR[®] S 1000 EPS







RZR S 900 EPS









- THE JOURNEY TO 02 EXTREME PERFORMANCE SHOW & SHINE **N**4 CONQUER ANY **D6** START YOUR BUILD LIGHTING 10 STAY CONNECTED 18 AUDIO 20

 - WHEELS & TIRES 32



















R78" XP 4 TURBO EPS 168 WALKER EVANS





48	WINDSHIELDS	62
50	STORAGE	64
52	POLARIS NORTHSTAR® COOLERS	65
54	WINCHES & PLOWS	66
56	TRACKS	67
58	SEAT HARNESSES/ ETC.	68
61	570/170	69
	GARAGE	70
	APPAREL	80

THE POWER OF COLOR BARRICADE CAGE ROOFS BUMPERS PROTECTION

DOORS

MIRRORS

11 - 11 1 168.42

THE JOURNEY TO EXTREME PERFORMANCE

88.87

DESIGNED

ONLY POLARIS ENGINEERED ACCESSORIES" are conceived, designed and fabricated in lockstep with the Polaris *RZR*[®] development process. As the vehicle progresses from concept to production, so do the accessories. This ensures a perfect fit and optimal performance.

TESTED


THE POLARIS[®] TESTING PROCESS is rigorous and unforgiving. We put every vehicle and accessory through extreme-use conditions both in the lab and in the field–in all environments, and in locations spanning the continent. If it doesn't pass our standards, it's not ready for your Polaris® vehicle. Only the best accessories make it to production.



POLARIS[®] PARTNERS WITH THE BEST

We choose our partners carefully, selecting only the best in off-road. Every accessory is rigorously tested and validated at Polaris® standards to ensure seamless integration and performance.







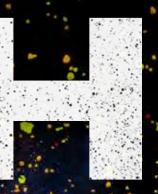



ENGINEERED PARTS ACCESSORIES & APPAREL

TRUSTED DEVELOPING THE BEST, MOST PREMIUM accessories in the industry is our passion. Only Polaris[®] can combine decades of industry-leading experience, innovation and off-road expertise. Have confidence in your Polaris Engineered Accessories", because we know the lifestyle and live it every day.



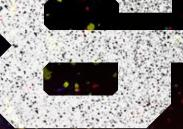






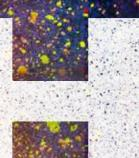


FACTORY COLOR-MATCHED PAINT




PERFECT FIT & INSTALL













BUILD YOURS NOW, STARTING ON P.48

1

1000



ENGINEERED PARTS ACCESSORIES & APPAREL



CONQUER ANY ENVIRONMENT

LIGHTING BY RIGID[®] | PRO ARMOR[®] | POLARIS[®]

LIGHT BARS P.12

LED HEADLIGHTS & ACCENTS P.16

PRO ARMOR[®] WHEELS & TIRES

WHEELS P.44 TIRES p.36



OFF-ROAD GRADE AUDIO BY MB QUART®

SYSTEM KITS P.26

HEAD UNITS & SPEAKERS P.24

BUMPERS P.54 ROOFS p. 52

WHEEL & TIRE SETS P.46



PROTECTION P.56 DOORS P.58

FROM

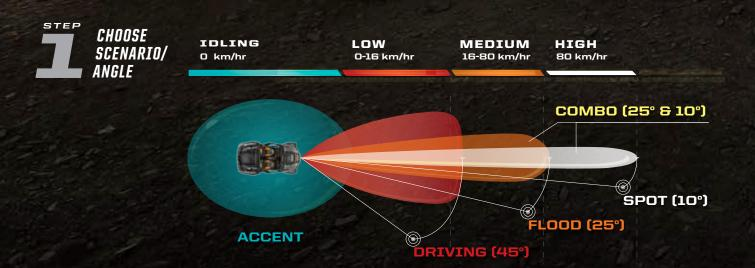
Every light bar from RIGID[®] and Pro Armor[®] is rigorously tested and validated by Polaris[®] standards to ensure seamless integration and performance. Extend your ride time and be more visible to others, with the brightest light bars in the industry. More than 20 options are available, making it easy to determine the right solution for your Polaris RZR[®]. *Accessory availability varies by market

NEW FIGID LIGHT BARS

A trusted name in the off-road lighting industry, RIGID® delivers unmatched technology and superior performance.

Pro Armor[®] gives you sleek styling, rugged protection, and lighting solutions for your riding needs.

CHOOSE LIGHTING BASED ON YOUR NEEDS





ACCENT

P. 16-17

'TIL







FLOOD (25°)

P. 12-15





10

PRO ARMOR. LIGHT BARS

P&LARIS HEADLIGHTS AND ACCENTS

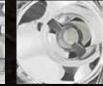
Replace your stock headlights, add more lumens to the trail, and keep the ride going into the night. The Trailblazer light features changeable custom-color bezels and LEDs that adjust from spot to flood for optimal light distribution.

COMBO (25%10°)



P. 12-15





P. 12-15



1 LED LIGHT ON 1 SWITCH

» LED HARNESS • 2879859



Ideal for attaching two lights to bumper or roof

- » LED LIGHT HARNESS 2879859
- » Y-HARNESS 2879860

INTRODUCING



ADAPT NEW

The most advanced lighting solution on the market. Adjust the lighting pattern for your needs via the in-dash controller. As you change speed and terrain, you can dial in the light from spot to flood.

D-SERIES PRO

These lights produce extremely high output while consuming very little power. The compact size and shape allow the D-Series LED Light to fit almost anywhere and be used for virtually any lighting application.

RIGID

ADVANCED TECH

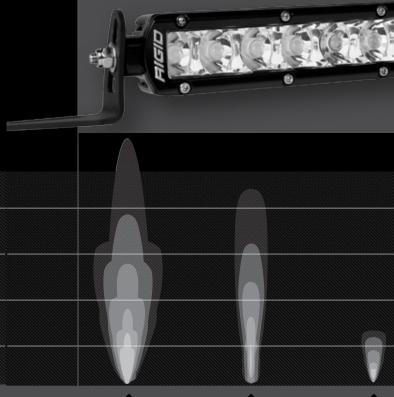
RIGID[®] lights are driven by Aluminum PCB Smart Boards" with copper thermal conductive pads, gold-plated electrical contacts, 6063-T5 aircraft aluminum extruded housings treated with Alodine* corrosion preventive, and Tiger Drylac® UV protectant polyester powder coating.

EXCLUSIVE OPTICS

RIGID[®] hand-selects the brightest hightech LEDs from the best manufacturers. The LEDs shine through patented optics that maximize total light output and efficiency. RIGID[®] lights feature impactresistant polycarbonate lenses for a 100% waterproof /dustproof seal.

SR-SERIES PRO NEW

These single-row LED Light Bars provide a sleek, powerful, low-profile lighting solution that measures less than 5 cm tall. The SR-Series is designed to project light at extreme distances while consuming very little power. Available in a wide range of lengths and configurations.



8 BEAM PATTERNS

Select from 15 to 90 degreesthe pattern changes when and how you want.

BEAM ADAPTS TO ANY SITUATION

controller allows you

to control the beam

pattern and color.

	MATCH YOUR STYLE	10" ADAPT [™]	D-SERIES DRIVING	D-SERIES FLOOD	D-SERIES SPOT		-series ' COMBO	SR-SERIES 10" SPOT	SR-SERIE 10" FLOO
- Dece	Choose from any color in the spectrum to reflect your								
	style or current mood.	RAW LUMENS: 7,360	RAW LUMENS: 4,752	RAW LUMENS: 3,168	RAW LUMENS: 3,168	RAW	/ LUMENS: 20,064	RAW LUMENS: 7,920	RAW LUMENS: 7,920
RIGID	CHANGE FROM	2883125	2883128	2883126	2883127		2883124	2883121	2883122
• //////////// •	THE DASH	Available Fall 2017	Comes in a pair	Comes in a pair	Comes in a pair				
1 (0 (0) 2	A hacklit molded dash								

SEE P. 11 FOR LIGHTING & BUSBAR HARNESSES

LIGHTING

RIGID[®] LIMITED LIFETIME WARRANTY

If you own a RIGID[®] light and it breaks, we will replace or repair it for life.*



* If RIGID® determines, in its sole discretion, that your product is defective in material

or workmanship, RIGID® will

honor vour warrantv claim. In some cases, the product

ES OD

10" COMBO

SR-SERIES

RAW LUMENS: 7,920

2883123

will be replaced, depending on the specific timeframe of the purchase. If the product is repaired, all parts, labor, and return shipping may be covered by RIGID®.

PRDARMDR_®



RUGGED STYLING. **DURABLE CONSTRUCTION**

Pro Armor[®] lights are designed to be big and beefy with an aggressive style all their own. Housed in IP67 marine-grade rated UV Polyester powder-coated with precision-cast end panels and oversized, extruded aluminum heat sinks to keep the temperature down.

DUAL-ROW LED LIGHT BARS

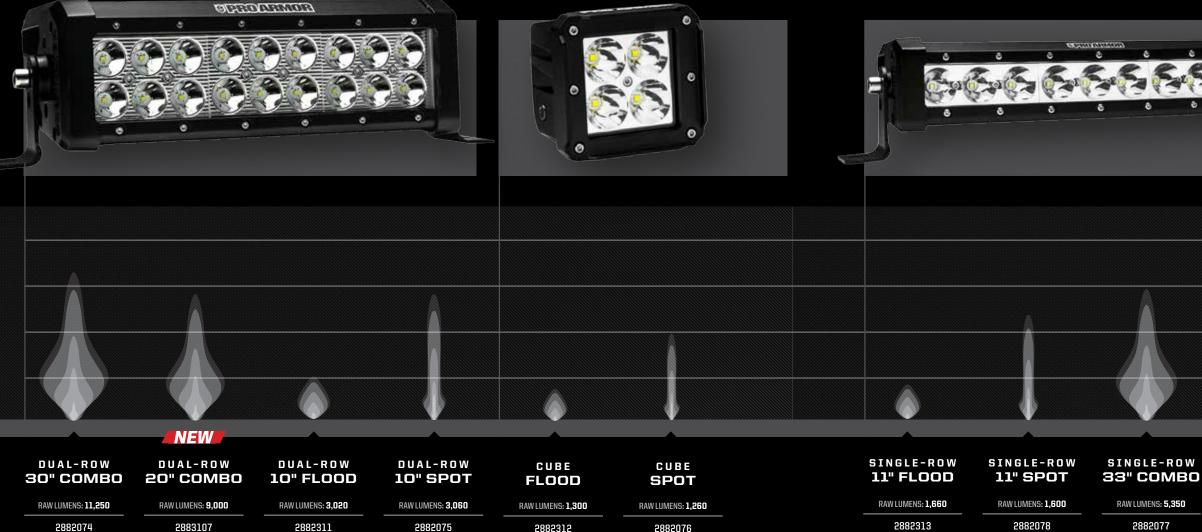
For the most spread and the farthest illumination downrange, Pro Armor[®] Dual-Row Light Bars are easy to mount and perform beyond expectations. Choose from several lengths and configurations.

CUBE LIGHTS

Small and powerful, these cube lights can be mounted in strategic locations for added lighting.

SINGLE-ROW LED LIGHT BARS

Powerful and compact, these low-profile light bars look sleek and let you light up the night. Choose from several lengths and configurations to extend your ride.



EXCLUSIVE OPTICS

Counting up to 66 3-5 watt CREE® LEDs, Pro Armor[®] builds bright lights designed for any riding experience. All that power is directed through heat-dissipating aluminum printed circuit boards for streamlined heat management.

BLAZE YOUR TRAIL

WITH 6,000 LUMENS OF OPTICAL POWER



TRAILBLAZER LED HEADLIGHTS

Direct replacement for factory headlight 6,000 lumen total output; 20-watt CREE® XHP LED Chips Durable construction

is waterproof dustproof, and fade

Adjustable beam pattern (outer two lights) allows for customized light patterns, from spot to

flood, based on riding style and preference Integrated LED

davtime running light Includes six black bezels

» BLACK BEZEL • 2882073

XP 4 1000/TURBO '14–18, XP 1000/TURBO '14–18, S 900 '15–18, 900 '15–18, 4 900 '15–18, S 1000 '16–18

CONTROL BEAM PATTERNS

1000



MIX & MATCH COLOR BEZELS



Personalize the look of your Trailblazer lights with interchangeable color-matched bezels. Choose from a variety of colors, or mix and match.

2-PACK
2882479-293
2882479-689
2882479-133
2882479

SHOWCASE YOUR STYLE

Be a shining beacon of color when you ride at night. With our colorful line of LED accent lights and headlight bezels, you can stand out from the rest of the pack and create an iconic ride.



ACCENT LIGHTS

- Kit includes four LEDs and all harnessing/switching required. Single lights can be added to the kit (kit required)
- Durable off-road ready construction that is both dust and water resistant

BLUE

GREEN

Control hub and complete instructions included

COLOR	LIGHTING KIT (4 LIGHTS)	SINGLE LIGHT
RED	2880500	2880532
BLUE	2880506	2880533
WHITE	2881119	2881176
GREEN	2882378	2882379

XP 4 1000/TURBO '14-18, XP 1000/TURBO '14-18, S 900 '15-18, 900 '15-18, 4 900 '15-18, S 1000 '16-18

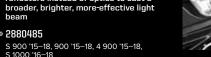
LED HEADLIGHT KIT

- Replaces the stock headlights and provides brighter, more powerful lighting
- These lights use innovative angled reflectors instead of optics to cast a broader, brighter, more-effective light

» 2880485







* P&LARIS RIDECOMMAND

REVOLUTIONIZING THE OFF-ROAD EXPERIENCE



KEEP TRACK OF YOUR FRIENDS ON THE TRAIL



HOLD A CONVERSATION WITHOUT HAVING TO SHOUT



MONITOR YOUR PHONE WHILE KEEPING IT STOWED



CONTROL YOUR GoPro® REMOTELY 6 21





SHARE

TOTAL CONTROL

RIGHT

AT YOUR

FINGERTIPS

YOUR RIDE WITH YOUR FRIENDS

RIDE COMMAND[®] 7" DISPLAY

verything you need at he touch of your finger	 Full GPS capabili (w/GPS puck)
isplays fuel level, oolant temp, battery oltage	 Save tracks/trail (import/export) v or Bluetooth[®]
M/HR - RPM	• AM & FM tuner
rip 1 / Trip 2	• Preset station &
uddy Tracking	 Front and rear (I cameras (sold)

 GoPro[®] integration Missed call/text message icons I USB Cell phone battery life icon Cell phone signal

strength enre l-Lit)

separately)

» 2882900

XP 4 1000/TURBO '14–18, XP 1000/TURBO '14–18, 900 XC '15–17, S 900 '15–18, 900 '15–18, 4 900 '15–18, S 1000 '16–18

RIDE COMMAND[®] 7" DISPLAY MOUNT • Mount your 7" touchscreen to RZR* Replaces dash for seamless fit and finish Includes front and rear cameras with mounts • Comes with wiring harnesses needed for *RZR*[®] and accessory components, including all audio adapter harnesses

» 2883114

XP 4 1000/TURBO '14-18, XP 1000/TURBO '14-18, 900 XC '15–17, S 900 '15–18, 900 '15–18, 4 900 '15–18, S 1000 '16–18



POLARIS[®] 4.3" INTERACTIVE DISPLAY

- Backup camera (2881653) & forward camera (2882381) available (both sold separately).
- Exporting capabilities for creating tracks and Wavpoints from the display to USB drive, GPS
- Connectivity offers exact location information

» 2881554

- Distance to a selected Waypoint shown on the map screen
- Automatic day/night screen brightness
- Bluetooth[®] connectivity for smartphone, text messages, battery life, & signal strength
- Diagnostics screen displays vehicle fault codes

XP 4 1000/TURBO '14-18, XP 1000/TURBO '14-18, 900 XC '15-17, S 900 '15-18, 900 '15-18, 4 900 '15-18, S 1000 '16-18. Requires Polaris® Interactive Digital Display Install Kit (2880497).

POLARTS[®] 4.3" INTERACTIVE DISPLAY INSTALL KIT

» 2880497

XP 4 1000/TURBO '14-18, XP 1000/TURBO '14-18, 900 XC '15-17, S 900 '15-18, 900 '15-18, 4 900 '15-18, S 1000 '16-18, This is required for installing the Polaris® Interactive Digital Display (2881554).



- Two person intercom with built-in two-way radio
- One unit for compact easy use
- No FCC license required to communicate with other VHF radios

COMLINK RTX **INTERCOM RADIO**

- Great radio range of up to 5 miles
- Intercom expandable: up to 8 positions
- Easily connect your phone or MP3 player to receive calls or listen to music

» 2881319

XP 4 1000/TURBO '14–18, XP 1000/TURBO '14–18, 900 XC '15–17, S 900 '15–18, 900 '15–18, 4 900 '15–18, S 1000 '16–18

COMI TNK IN-HELMET HEADSET

- Ride and talk with your helmet on
- Headset mounts inside vour helmet and works with the **Comlink RTX Radio**

» 2881550

XP 4 1000/TURBO '14–18, XP 1000/ TURBO '14–18, 900 XC '15–17, S 900 '15–18, 900 '15-18, 4 900 '15-18, S 1000 '16-18

COMLINK RTX MOUNTING KIT

- Seamlessly integrate you Comlink RTX into your *RZR**
- Easily mounts inside Din Box area

» 2881320

XP 4 1000/TURBO '14-18 XP 1000/ TURBO '14–18, 900 XC '15–17, S 900 '15-18, 900 '15-18, 4 900 '15-18, S 1000 '16-18

4-PASS INTERCOM UPGRADE KIT

 Add your rear seat passengers to the conversation

» 2882016

XP 4 1000/TURBO 14-18, 4 900 '15-18

OFF-ROAD GRADE AUDIG

When you research audio solutions for your Polaris *RZR*[°], you'll see manufacturers bragging about how their audio equipment is "Marine Grade". Or worse yet, you'll discover for yourself that they are repackaged components built for automotive applications. MB Quart[°], combined with Polaris[°], engineers Off-Road Grade Audio equipment that's proven to deliver the loudest, crispest sound in the harshest conditions. Rain, snow, mud, heat, cold, dust– ANY PLACE YOUR *RZR*[°] EXCELS, SO WILL YOUR AUDIO.

SNOW

RAIN

20



Click.

MUD

SURROUNDED BY SOUND

POLARIS[®] **AND MB QUART**[®] partner to bring you an audio experience that is powerful and comprehensive. A full offering of solutions if available for your ultimate RZR[®] audio build. Choose from loud to louder. Each component is designed and engineered to enhance your surround sound experience while surviving the harshest environments.



2C

AMPLIFIER P. 25


HEAD UNITS P. 24

BUILD YOUR SYSTEM L SELECT YOUR HEAD UNIT P. 24

EPŠ

AUDIO ROOFS P. 24





HEAD UNITS + SPEAKERS

These solutions get you well on your way to hitting the trails with your favorite tunes. Each feature head-units, allowing you to control audio delivery. Both audio roofs and sound bars are all-in-one solutions that can serve as the base of an expanded system with more speakers.

SPEAKERS

Build your dream audio system. From a simple setup with only door speakers, to complex system with door speakers, audio pods and a subwoofer-BUILD IT YOUR WAY.

AUDIO ROOFS

Add a Premium Audio Roof to your RZR® and get an all-in-one solution for your sound. Easy to install and integrate into your build, this roof comes complete with an LED push-button stereo and high-efficiency 6.5" (16.5 cm) coaxial speakers for unbeatable sound.

S4 AUDIO ROOF

SOUND BAR 8

two dedicated tweeters

easy installation

ALL RZR® MODELS


» 2881465

• Six mid-range/mid-bass speakers and

· Integrated, self-powered amplifier for

» 2882064 XP 1000/TURBO '14-18, 900 XC '15-17, S 900 '15-18, 900 '15-18, S 1000 '16-18 » 2882065 XP 1000/TURBO '14-18, 900 XC '15-17, S 900 '15-18, 900 '15-18, S 1000 '16-18

S8 AUDIO ROOF



S10 AUDIO ROOF

» 2882066 XP 1000/TURBO '14-18, 900 XC '15-17, S 900 '15-18, 900 '15-18, S 1000 '16-18

510	58	54	MUDEL:
×	×	×	BUILT-IN STEREO W/ BLUETOOTH°, M/FM RADIO AND AUX
×	×	×	MODULAR DESIGN FOR IMPROVED SERVICEABILITY AND ACCESS
×	×	×	(4) 6.5" (16.5 CM) COAXIAL SPEAKERS
×	×		(4) 6.5" (16.5 cm) COMPONENT SPEAKERS MIDS & TWEETERS
×			(2) 6" X 9" (15.2 CM X 22.9 CM) COAXIAL SPEAKERS
×	×		4-CHANNEL 2-OHM 300W AMPLIFIER
	×		33" (84 cm) SINGLE-ROW PRO ARMOR® LIGHT BAR
×			30" (76 CM) DUAL-ROW PRO ARMOR® LIGHT BAR
×	×		DOME LIGHT

C/I

co



SPEAKER BAR HARNESS

 Power connection for soundbars • Used to connect soundbar to accessory

busbar for power

» 2882280 Busbar Harness required, see p. 27

• 3.5mm AUX jack for direct

connection to music source

• Mount in an any open siwtch

EXTREME AUDIO PODS

• Two 8" (20.3 cm) coaxial speakers with 1" (2.5 cm) titanium tweeters in weatherproof enclosures

Self-amplified 200-watt per speaker output

» 2881227

XP 4 1000/TURBO '14-18, XP 1000/TURBO '14-18, 900 XC '15–17, S 900 '15–18, 900 '15–18, 4 900 '15–18, S 1000 '16–18. Requires audio harness (2882167), see p. 27.



EXTREME AUDIO POD MOUNTING BAR

» 2881473

XP 4 1000/TURBO '14–18, XP 1000/TURBO '14–18, 900 XC '15–17, S 900 '15–18, 900 '15–18, 4 900 '15–18, S 1000 '16–18



DOOR SPEAKERS

• High performance 6.5" (16.5 cm) component speakers with 1.9 cm titanium dome tweeters

• Harnessing included to connect to audio amplifier

» FRONT • 2881989

XP 4 1000/TURBO '14-18, XP 1000/TURBO '14-18, 900 XC '15-17. S 900 '15–18, 4 900 '15–18, S 1000 '16–18

2883116 XP 4 1000/TURBO '14-18, 4 900 '15-18. Requires Front Door Speakers (2881989)

Works with Polaris" lower door kits

Requires Audio Amplifier (2882122)

or Polaris" aluminum door kits

amplifier. No additional Harnessing included. AUDIO AMPLIFIER

This amplifier is a 200-watt TDA-

based full-range Class D amplifier with fixed connections for power, ground and turn-on and Delphi connectors for door speakers

» 2882122

XP 4 1000/TURBO '14-18, XP 1000/TURBO '14–18, 900 XC '15–17, S 900 '15–18, 900 '15–18, 4 900 '15–18, S 1000 '16-18

» REAR (4-SEAT ONLY)

Connects directly to 2882122 audio



DASH RADIO

XP 4 1000/TURBO '14–18, XP 1000/TURBO '14–18, 900 XC '15–17, S 900 '15–18, 900 '15–18,

 A seamlessly integrated source unit to control all your audio needs Easy installation and

4 900 '15-18, S 1000 '16-18

great fit and finish

» 2881988

Remote mounted USB / 3.5mm plug for external device connection Bluetooth connectivity



RADIAL BLUETOOTH®

A head unit controls all aspects of your sound system. It lets you choose what you want

• Keep your phone stowed away and play your favorite tunes through your *RZR**

• Includes two (2) audio outputs for easy addition of audio components

panel. Control music via the easy to use joystick. Turn the dial for volume control and toggle left/right or up/down Bluetooth[®] 4.0 connectivity for track selection. Push dial for power and pause/play

» 2883113

XP 4 1000/TURBO '14–18, XP 1000/TURBO '14–18, 900 XC '15–17, S 900 '15–18, 900 '15–18, 4 900 '15–18, S 1000 '16–18



Speaker Bar Harness (2882280) required, see right. Busbar Harness required, See p. 27


SOUND BAR 4

A head unit controls all aspects of your sound system. It lets you choose we to hear, when you want to hear it, and how loud you want the audio output.

» 2881230



 Waterproof speakers and controls Large, easy-to-use external controls



• Two mid-range/mid-bass speaker and two dedicated tweeters ALL RZR° MODELS

12" (20.3 CM) MAXBOOST SUBWOOFER

- High strength molded enclosure for optimal acoustics and superior fit
- Lock & Ride[®] connectivity to cargo bed
- Integrated 250-watt Class D amplifier
- Deep bass 12" (20.3 cm) subwoofer with 2" (5 cm) voice coil
- Wiring harness included

» 2882063

XP 4 1000/TURBO '14-18, XP 1000/TURBO '14-18, 900 XC '15-17, S 900 '15-18, 900 '15-18, 4 900 '15-18, S 1000 '16-18



SYSTEM KITS

HEAD UNIT: AUDIO ROOFS



S4 AUDIO ROOF

The RZR® Audio Roof S4 delivers a factory look but with the benefit of a 160-watt, AM/FM Bluetooth® stereo system with fou 6.5-inch (16.5 cm) coaxial speakers designe

S8 AUDIO ROOF When your ride demands sound and lights, the RZR® Audio Roof S8-L is the best choice. This step-up system delivers a factory-look roof with more power.

LOUDEST

HEAD UNIT

2882064 S4 Audio Roof 2882065 S8 Audio Roof 2882066 S10 Audio Roof

SPEAKERS





HARNESSES

2882167 Rear Audio Harness 2883269 **Y-Audin Harness** Line Out Audio 2881652 Harness

S4 ROOF TOTAL

S8 ROOF TOTAL S10 ROOF TOTAL

SBAR HARNESS MAY BE REQUIRED SEE OPPOSITE PAGE

26




HEAD UNIT

2882064 S4 Audio Roof 2882065 S8 Audio Roof 2882066 S10 Audio Roof

SPEAKERS



2881989 Door Speakers 2882122 Audio Amp 12" (30.5 cm) 2882063 Subwoofer



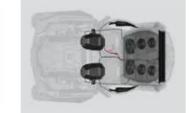
HEAD UNIT

2882064 S4 Audio Roof 2882065 S8 Audio Roof 2882066 S10 Audio Roof

SPEAKERS



2881227 Extreme Audio Pods 12" (30.5 cm) 2882063 Subwoofer




HEAD UNIT

2882064 **S4 Audio Roof** 2882065 2882066

SPEA



2882122 Audio Amp 2881227 Extreme Audio Pods



S8 Audio Roof	
S10 Audio Roof	
KERS	



HARNESSES

HARNESSES

No additional harnesses required



S4 ROOF TOTAL	S4 ROOF TOTA
S8 ROOF TOTAL	S8 ROOF TOTA
S10 ROOF TOTAL	S10 ROOF TOT
BUSBAR HARNESS MAY BE REQUIRED. SEE ABOVE	BUSBAR HARNESS MAY BE REQU SEE ABOVE

BUSBAR HARNESS MAY BE REQUIRED. SEE OPPOSITE PAGE

BUSBAR HARNESS MAY BE REQUIRED SEE OPPOSITE PAGE

BUSBAR HARNESS MAY BE REQUIRED. SEE OPPOSITE PAGE

SEE ABOVE



HEAD UNIT

2882064 S4 Audio Roof

2882065 S8 Audio Roof

2882066 S10 Audio Roof

SPEAKERS

HEAD UNIT

2882064 S4 Audio Roof 2882065 S8 Audio Roof 2882066 S10 Audio Roof





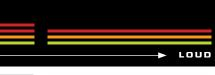
2881227 Extreme Audio Pode

12" (30.5 cm) 2882063 Subwoofer

S10 AUDIO ROOF

Take a seat under more sound and more lights. The RZR® Audio Roof S10-L is the top of the line choice for audio and LED lighting integrated into a RZR® roof. This top-tier system delivers a factory-look roof with more power in a 300 watt, AM/FM Bluetooth® system with ten MB Quart speakers and includes an 11,250-Lumen LED Lightbar.









HEAD UNIT

2882064	S4 Audio Roof
2882065	S8 Audio Roof
2882066	S10 Audio Roof

SPEAKERS



2881989 Door Speakers 2882122 Audio Amp

HARNESSES

2881652 Line Out Audio Harness



BUSBAR HARNESS

Depending on your vehicle model, you may need to add a busbar harness and audio harnesses specific to your vehicle.

V	E	ŀ	II	[[31	LI	E	
F	Ι	T	N	/1	E	N	17	Γ

XP TURBO '17-18, XP 1000 '18

XP TURBO '16, XP 1000 '16-17. S 1000 '16-18, 900/\$ 900 '16-18. 900 XC '16-17

XP 1000 '14-15, 900/S 900/900 XC '15

XP 4 TURBO '16. XP // 1000 '16-17 4 900 '16-18

XP 4 1000 '14-15, 4 900 '14-15

2882861

2881646

PART/ PRICE

Harness not

required, included on

machine

2881551

2882862



- Y-Harness splits the audio signal and turn-on wire to allow for additional audio components to be added
- » 2883269



- Harness designed to connect audio components mounted on the rear of the vehicle. Contains power connection as well as audio (JST and remote on) connections. Required for audio pods » 2882167

LINE OUT AUDIO HARNESS



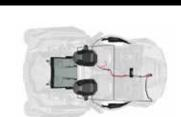
- Harness designed to extend JST audio signal. Use to run JST audio signal from rear of audio roof(s) to the front of the vehicle
- » 2881652

SYSTEM KITS HEAD UNIT: DASH RADIO




 A SEAMLESSLY INTEGRATED SOURCE UNIT TO CONTROL ALL YOUR AUDIO NEEDS

 BLUETOOTH[®] CONNECTIVITY EASY INSTALLATION AND GREAT FIT AND FINISH



LOUDEST



2881988 Dash Radio

SPEAKERS



12" (30.5 cm)

Subwoofer

HARNESSES

Y-Audio

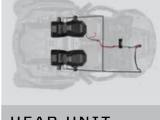
Harness (x2)

Rear Audio Harness

2882063

2882167

2883269



HEAD UNIT

2881988 Dash Radio

SPEAKERS



2881227 Extreme Audio Pods 2881227 Extreme Audio Pods



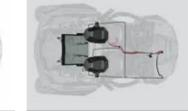
SPEAKERS

2881989 Door Speakers Rear Door Speakers 2883116 (4-seat only) 2882122 Audio Amp 12" (30.5 cm) 2882063

Suhwoofer

HARNESSES

2881651 Y-Audio Harness



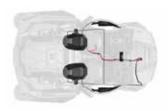
HEAD UNIT

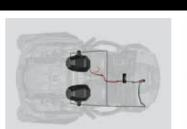
2881988 Dash Radio

SPEAKERS



12" (30.5 cm) 2882063 Subwoofer





HEAD UNIT

2881988 Dash Radio

SPEAKERS

SPEAKERS

HEAD UNIT

2881988 Dash Radio





2881227 Extreme Audio Pods

2881989	Door Speakers
2883116	Rear Door Speakers (4-seat only)
2882122	Audio Amp
2881227	Extreme Audio Pods

HARNESSES

2882167 Rear Audio Harness

HARNESSES

2882167 Rear Audio Harness

2883269 Y-Audio Harness



2-SEAT TOTAL: **4-SEAT TOTAL:** TOTAL: FITS 2-AND 4-SEAT MODELS

BUSBAR HARNESS MAY BE REOUIRED. SEE ABOVE

BUSBAR HARNESS MAY BE REQUIRED. SEE ABOVE

BUSBAR HARNESS MAY BE REQUIRED, SEE OPPOSITE PAGE

2-SEAT TOTAL:

4-SEAT TOTAL:

BUSBAR HARNESS MAY BE REQUIRED, SEE OPPOSITE PAGE

HARNESSES

2883269 Y-Audio Harness

TOTAL: FITS 2-AND 4-SEAT MODELS

2882167

Rear Audio

Harness (x2)

2-SEAT TOTAL: 4-SEAT TOTAL: BUSBAR HARNESS MAY BE REQUIRED,

SEE OPPOSITE PAGE

TOTAL: FITS 2-AND 4-SEAT MODELS BUSBAR HARNESS MAY BE REQUIRED.

HARNESSES

2882167 Rear Audio Harness

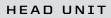
2883269 Y-Audio Harness

SEE OPPOSITE PAGE

• REMOTE-MOUNTED USB / 3.5MM PLUG FOR EXTERNAL DEVICE CONNECTION



LOUD



2881988 Dash Radio

SPEAKERS



2881989	Door Speakers
2883116	Rear Door Speakers (4-seat only)
2882122	Audio Amp

BUSBAR HARNESS

Depending on your vehicle model, you may need to add a busbar harness and audio harnesses specific to your vehicle.

VEHICLE FITMENT	PART/ PRICE
XP TURBO '17-18, XP 1000 '18	Harness not required, included on machine
XP TURBO '16, XP 1000 '16-17, S 1000 '16-18, 900/S 900 '16-18, 900 XC '16-17	2881551
XP 1000 '14-15, 900/S 900/900 XC '15	2882862
XP 4 TURBO '16, XP 4 1000 '16-17, 4 900 '16-18	2881646
XP 4 1000 '14-15, 4 900 '14-15	2882861



- Y-Harness splits the audio signal to allow for additional audio components to be added
- » 2883269



- Harness designed to connect audio components mounted on the rear of the vehicle. Contains power connection as well as audio (JST and remote on) connections. Required for audio pods
- Works on 4-seat
- » 2882167

HARNESSES

INCLUDED WITH SPEAKER KIT



BUSBAR HARNESS MAY BE REQUIRED. SEE ABOVE

SYSTEM KITS


HEAD UNIT: RADIAL BLUETOOTH[®] REMOTE

• KEEP YOUR PHONE STOWED AWAY AND PLAY YOUR FAVORITE TUNES

• MOUNT IN AN ANY OPEN SWITCH PANEL.

 CONTROL MUSIC VIA THE EASY TO USE JOYSTICK.

 TURN THE DIAL FOR VOLUME CONTROL AND TOGGLE LEFT/RIGHT OR UP/DOWN FOR TRACK SELECTION.



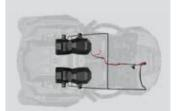
LOUDEST

HEAD UNIT

Radial Bluetooth[®] 2883113 Remote

SPEAKERS





HEAD UNIT

2883113 Remote





2881227 Extreme Audio Pods



Rear Audio 2882167 Harness (2)



HEAD UNIT Radial Bluetooth* 2883113 Remote

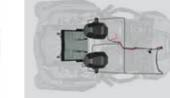
SPEAKERS



2881989 Door Speakers **Rear Door Speakers** 2883116 (4-seat only) 2882122 Audio Amp 12" (30.5 cm) 2882063 Suhwoofe

HARNESSES

No harness required



HEAD UNIT

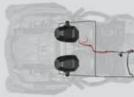
2883113 Remote

SPEAKERS



12" (30.5 cm) 2882063





HEAD UNIT

Radial Bluetooth° Remote 2883113

SPEAKERS

Remote SPEAKERS

Radial Bluetooth®

HEAD UNIT

2883113





-	
2881989	Door Speakers
2883116	Rear Door Speakers (4-seat only)
2882122	Audio Amp
2881227	Extreme Audio Pods

HARNESSES 2882167 Rear Audio Harness

HARNESSES

2882167 Rear Audio Harness

2-SEAT TOTAL:

2882167 Rear Audio Harness

2883269 Y-Audio Harness

4-SEAT TOTAL:

BUSBAR HARNESS MAY BE REQUIRED, SEE OPPOSITE PAGE

TOTAL: FITS 2-AND 4-SEAT MODELS BUSBAR HARNESS MAY BE REQUIRED, SEE OPPOSITE PAGE

each

4-SEAT TOTAL: BUSBAR HARNESS MAY BE REQUIRED, SEE OPPOSITE PAGE

2-SEAT TOTAL:



BUSBAR HARNESS MAY BE REQUIRED. SEE OPPOSITE PAGE

HARNESSES

2882167 Rear Audio Harness

BUSBAR HARNESS MAY BE REQUIRED. SEE ABOVE

2-SEAT TOTAL:

4-SEAT TOTAL:

BUSBAR HARNESS MAY BE REQUIRED. SEE ABOVE

TOTAL:

30

- PUSH DIAL FOR POWER AND PAUSE/PLAY
- BLUETOOTH[®] 4.0 CONNECTIVITY
- 3.5MM AUX JACK FOR DIRECT CONNECTION TO MUSIC SOURCE





HARNESSES

Included with Speaker Kit



BUSBAR HARNESS

Depending on your vehicle model, you may need to add a busbar harness and audio harnesses specific to your vehicle.

FITMENT

XP TURBO '17-18,

XP TURBO '16, XP 1000 '16-17. S 1000 '16-18, 900/S 900 '16-18, 900 XC '16

Harness not required, included on

PART/PRICE

machine

2881551

2882862

XP 1000 '14-15. 900/S 900/900 XC

XP 4 TURBO '16. XP 4 1000 '16-17, 4 900 '16-18

2881646

2882861



- Y-Harness splits the audio signal to allow for additional audio components to be added
- » 2883269



- Harness designed to connect audio components mounted on the rear of the vehicle. Contains power connection as well as audio (JST and remote on) connections. Reco nded fo audio pods
- Works on 4-seat
- » 2882167

PROARMOR. (

CONQUER ANY TERRAIN WITH PRO ARMOR[®] TIRES.

As an industry leader in premium off-road accessories for more than a decade, Pro Armor[®] delivers purpose-built tires with superior durability and ultimate performance for the environment you ride. Developed and tested with Polaris[®] engineers-ensuring the perfect fit and optimal performance mile after mile.

WAYS TO _____ PURCHASE ____

INDIVIDUAL WHEELS & TIRES (PP. 36-45) - OR - COMPLETE SETS (P. 46)

DOMINATE ANY ENVIRONMENT

CHECK OUT THE FOLLOWING PAGES TO FIND YOURS





Polaris[®] and Pro Armor[®] developed a deep partnership thanks to having similar histories and a passion for producing products that enhance vehicle performance. Each wheel and tire Pro Armor[®] designs and engineers for Polaris[®] off-road vehicles performs perfectly in the intended environment for its intended use. Developed, tested, and produced in partnership so you can tackle the terrain ahead.



Pro Armor[®] builds the toughest tires to keep you running when the terrain turns tough. A higher ply rating means added protection. Choose your tire and ply rating based on use and overall performance needs.

DUAL

You don't ride or drive in just one type of terrain, so Pro Armor[®] builds certain tires with multiple wear zones. A dual-durometer design allows the tire to wear better with softer outer lugs and harder inner lugs.

TIRE: DUAL-THREAT

WHEEL: BUCKLE ACCENT

KNOW YOUR TIRES

DIMENSIONS 28" × 9" R14 TIRE TIRE WHEEL HEIGHT WIDTH DIAMETER TREAD DEPTH A deeper tread means more grip and cleaner performance

WEIGHT A lighter tire makes for improved vehicle performance

PLY RATING Indicates the overall load capability of the tire

SIDEWALL BELTS Sidewall belts increase vour resistance to sidewall punctures

LOAD RATING Tires with higher load ratings can handle more weight

R

PADDLE DEPTH Increases grip and performance in the sand

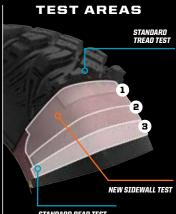
TIRES

TRIPLE-BELTED SIDEWALLS

Sidewalls can be a vulnerable area of any off-road tire. Rocks jump out at your machine and tear into sidewalls. Thanks to reinforced construction in this critical area, Pro Armor® resists damage.

TORTURE-TESTED TOUGH SIDEWALLS

Most tire makers only test puncture resistance in the tread and along the bead. In the toughest terrains you're more likely to puncture the sidewall. Pro Armor[®] builds its tires with triple-belted sidewalls, minimizing the chance of a puncture in that area.







Pile on the miles with Pro Armor[®] tires. Every tire is designed and constructed with longevity in mind. With ratings of 4,828 kilometers and beyond, you are assured long life and performance.

Dual-compound tires feature both a softer durometer rubber on the outer edge of the tire, and a harder durometer rubber in the middle. This gives the tire the perfect balance between high-speed performance with durability and excellent flex in order to grip slick rock or hard pack.

PRO ARMOR[®]

Engineered for excellent hard-pack performance

	30" × 10" R15 ·
10	5416345

28R15

30R15

28" × 10" R15 · FRONT/REAR FRONT/REAR

17 kg

	14.5 kg			504 kg
TREAD DEPTH	TIRE WEIGHT	PLY RATING	SIDEWALL BELTS	LOAD RATING

5416344

560 kg

з

 Dual-compound technology and radial construction offers performance in all terrains

FEATURES

TREAD PATTERN





PR	O A	ARMO	JR ®	FEA	TURES		
DUAL-THREAT				 Softer durometer rubber on outer edge for overall superior grip and fee 			
Dual-c and ra	adial co perfo	und techn onstructic rmance in	on 📑	mido acce TRE	lle for incre leration ar	ter rubber in the eased traction o ad longer tread	luring
1/10	3" × 11" 16343	R14 · REAR		1/10	" × 11" R14 16341	• REAR	6
	9" × 9" F 16342	R14 • FRONT			" × 9" R14 16340	• FRONT]
		TREAD DEPTH	TIRE WEIGHT	PLY RATING	SIDEWALL BELTS	LOAD RATING	
26R14	FRONT		12 kg			413 kg	P
EON14	REAR	16mm	14 kg	10	3	504 kg	
0001//	FRONT	TOWW	14 kg	10	3	504 kg	

16 kg

29R14

REAR

8 with this multi-terrain tire

5415615

599 kg

HEEL SIZE

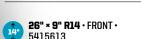
15"

TREAD DEPT **20**mm 16 kg

PRO ARMOR® ATTACK The best all-purpose tire for all-season traction in any terrain

WHEEL SIZE

14"



26" × 11" R14 · REAR • 5415614



FEATURES

• Unique, full-face tread design Harder durometer lugs promote extended wear, increasing tire life • Wider spaced lugs provide more grip in softer terrain

TREAD PATTERN







FRONT

REAR

VHEEL SIZE 14"

PRO ARMOR® HAMMER


Tame the roughest trail and high desert conditions

30" × 9.5" R15 · FRONT/REAR

FEATURES

 High-durometer compound withstands high temperatures and abusive environments

TREAD PATTERN





192

PRO ARMOR® DUNES

28" flotation across the dunes



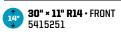
FEATURES

 Lightweight 12-paddle rear tires tout a flexible sidewall 	
for flotation and acceleration • 3-tiered front tire design	FRO
delivers hard-turning bite	RE
and straight-line tracking	

	TREAD DEPTH	TIRE WEIGHT	PLY RATING	SIDEWALL BELTS	LOAD RATING
FRONT	12.8mm	9 kg		-	288 kg
REAR	31 mm	9 kg	8	2	438 kg



30" and 16 paddles optimized to carve up the biggest dunes



LOVES .

30" * 14" R14 · REAR 5415252

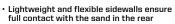
tracking

FEATURES



 16 paddles directly deliver the HP to the sand for high-performance dune riding Unique 3-tiered front tire design delivers hard-turning bite and straight-line

	TREAD DEPTH	TIRE WEIGHT	PLY RATING	SIDEWALL BELTS	LOAD RATING
FRONT	12.8mm	14 kg	8	_	547 kg
REAR	31mm	12 kg	4	2	499 kg



16 PADDLES

WHEEL SIZE

14"

ETAICHE

PRO ARMOR® CRAWLER XR FEATURES

Wanna race? This tire grips it all from the trail to the rocks

32" × 10" R15 · Front/Rear 5416114

28" * 10" R14 · FRONT/REAR 5415536

	TREAD DEPTH	TIRE WEIGHT	PLY RATING	SIDEWALL BELTS	LOAD RATING
28" R14	10	15 kg		-	517 kg
32" R15	16 mm	18 . kg	8	3	608 kg

even surface contact • A tougher durometer than the XG to take on

Square block profile for

the toughest the trail has to offer TREAD PATTERN





PRO ARMOR® CRAWLER XG FEATURES Big or small, these tires crawl them all

z (o i o j %



	TREAD DEPTH	TIRE WEIGHT	PLY RATING	SIDEWALL BELTS	LOAD RATING
28" R15		14.5 kg			517 kg
30" R14	~~	18 kg		_	581 kg
30" R15	20mm	18.1 kg	8	3	581 kg
32" R14		19.1 kg			644 kg

TALL LUG, **DUAL-DUROMETER**

With its taller lug height and dual-durometer construction, this tire has the perfect balance between high-speed performance, durability and flex in order to grip slick rock.

SHORT LUG, SINGLE DUROMETER

Smaller lug height and single durometer gives this high-speed tire added rigidity and lateral stability when cornering. Its unique lug design excels in hard-packed, fast terrain.

• A soft, sticky compound makes this tire ideal for both rock crawling and desert

• 8-ply, triple-belted ballistic sidewalls resist punctures

TREAD PATTERN





PRO ARMOR® ANARCHY

Take on any mud pit with the Mud Master

29.5" × 9" R14 · FRONT/REAR · 5415535

LOAD RATING 18 kg 531 kg 8 з

• Ultra deep lugs for maximum mud traction • Deep, evenly spaced out lugs help channel the muck out so you can keep going

FEATURES

100



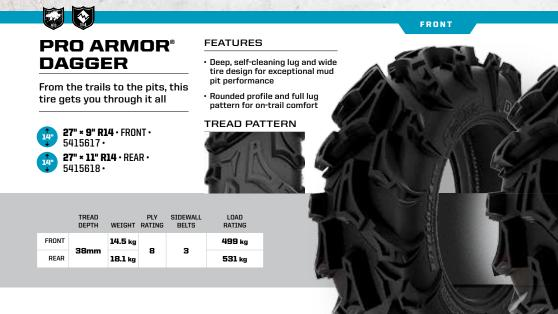




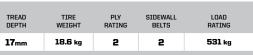
REAR

WHEEL SIZE

14"









MORE SURFACE AREA FOR BETTER FLOTATION ON SNOW

Snow-specific tire for trails and deep powder. Features an extra wide, bias-ply construction that can run at low pressures for maximum flexibility. High-flotation performance maintains critical vehicle ground clearance in the snow.



TREAD PATTERN



FEATURES

 Cross-hatched tread pattern designed for superior snow traction with limited digging

 2-ply sidewall designed to balloon for maximum use of its 15" wide contact patch



WHEEL SIZE 15"

14" WHEELS

θ

õ

AI	И	Р	LT	4	7

A. ACCENT:	FRONT 14" × 7" • 1522956-266
	REAR 14" × 8" • 1522957-266
B. MATTE BLACK:	FRONT 14" × 7" • 1522956-458
	REAR 14" × 8" • 1522957-458

BUCKLE

C. ACCENT:	FRONT 14" × 7" • 1522544-266
	REAR 14" × 8" • 1522545-266
D. MATTE BLACK:	FRONT 14" × 7" • 1522544-458
	REAR 14" × 8" • 1522545-458

COMBAT /	NEW (BEADLOCK RINGS INCL
E. ACCENT: F. MATTE BLACK:	FRONT & REAR 14" × 7" • 1523284 FRONT & REAR 14" × 7" • 1523283
REBLR (BEAD	LOCK RINGS SOLD SEPARATELY)

FRONT 14" × 7" • 1522238-458 REAR 14" × 8" • 1522239-458 G. MATTE BLACK:

SHACKLE

e)

à

ACCENT:	FRONT 14" × 7" • 1522546-266
	REAR 14" × 8" • 1522547-266
MATTE BLACK:	FRONT 14" × 7" • 1522546-458
	REAR 14" × 8" • 1522547-458

SIX'R	
MATTE BLACK:	

K. LUSTER:

FRONT 14" × 7" • 1521507-521 Rear 14" × 8" • 1521508-521 FRONT 14" × 7" • 1521507-410 REAR 14" × 8" • 1521508-410

SPLIT L. MATTE BLACK:

Ĥ

FRONT	4" ×	6" ·	1522542-458	
REAR 1	4" ×	8" ·	1522543-458	

15" WHEELS

CYCLONE NEW

M. ACCENT: FRONT & REAR 15" × 7" • 1523184-26 N. MATTE BLACK: FRONT & REAR 15" × 7" • 1523184-45

HALO NEW (BEADLOCK RINGS INCLUDE

FRONT & REAR 14" × 7" • 1523282 FRONT & REAR 14" × 7" • 1523266 O. ACCENT: P. MATTE BLACK:

HEXLR (BEADLOCK RINGS SOLD SEPARATELY)

T. ACCENT:

	WHITEOUT
6 68	Q. MATTE BLACK: FRONT & REAR 15" × 10" • 1523149-458
	WYDE (BEADLOCK RINGS SOLD SEPARATELY)
))	R. ACCENT: FRONT & REAR 15" × 7" • 1522550-266 S. MATTE BLACK: FRONT & REAR 15" × 7" • 1522550-458

Â

44



FRONT & REAR 15" × 7" • 1522435-458

BE	ZA	D		۲	5

🕒 FORGED BEADLOCK RINGS

VOODOO BLUE:	14" • 1522244-619 15" • 1522240-619
MACHINED:	14" • 1522244-266 15" • 1522240-266
WHITE:	14" • 1522244-133 15" • 1522240-133
INDY RED:	14" • 1522244-293 15" • 1522240-293
ORANGE CRUSH: Halo/Combat Replacement	14"•1522244-589 15"•1522240-589
(MATTE BLACK):	1523146-458 1523147-458

WHEEL & TIRE SETS

These wheel and tire sets by Pro Armor[®] are paired to deliver maximum performance for your RZR[®]. The chart lists all possible combinations that work together and each of the vehicles on which they fit. Choose your preferred tire along the top, and pair it with your preferred wheel on the side. The corresponding square lists the part number for a complete four wheel & tire set.

SETS

TIRES WHEELS	ANARCHY *Rzr xp1000/ turbo	ATTACK *all rzr	DAGGER "All rzr	DUAL THREAT 26" *all rzr	DUAL THREAT 29" *RZR XP1000/ TURBO	DUNES *ALL RZR EXCEPT 570 & 50"	SAND *RZR XP1000/ TURBO	PRESERVE 27" *ALL RZR EXCEPT 570 & 50"	HARVESTER 27" *ALL RZR EXCEPT 570 & 50"	HARVESTER 28" *ALL RZR EXCEPT 570 & 50"	CRAWLER XR 28" *ALL RZR EXCEPT 570 & 50"	CRAWLER XG 32" *rzr xp1000/turbo	CRAWLER XG 30" *rzr xp1000/turbo
AMPLIFY Accent	2882402	2882390	2882392	2883138	2883146	2882400	2882398	2883208	2882388	2883225	2882394	2882452	2882396
AMPLIFY Matte Black	2882403	2882391	2882393	2883139	2883147	2882401	2882399	2883209	2882388	2883226	2882395	2882451	2882397
BUCKLE Accent	2881341	2881335	2881337	2883140	2883148	2881345	2881339	2883203	2882383	2883220	2881343	2882448	2881560
BUCKLE Matte Black	2881342	2881336	2881338	2883141	2883149	2881346	2881340	2883204	2882384	2883221	2881344	2882447	2881561
COMBAT Accent *BEADLOCKS PRE- MOUNTED				2883217	2883219						2883213	2883215	2883210
COMBAT Matte Black *BEADLOCKS PRE- MOUNTED				2883216	2883218						2883212	2883214	2883211
REBLR Matte Black *BEADLOCKS SOLD SEPARATELY		2881381	2881383			2881387	2881384				2881386		2881382
SHACKLE Accent	2881353	2881347	2881349	2883142	2883150	2881357	2881351	2883205	2882385	2883222	2881355	2882450	2881558
SHACKLE Matte Black	2881354	2881348	2881350	2883143	2883151	2881358	2881352	2883206	2882386	2883223	2881356	2882449	2881559
SIXR Luster		2881359	2881362				2881365				2881371		2881564
SIXR Matte Black	2881369	2881360	2881363	2883144	2883152	2881375	2881366	2883207	2882387	2883224	2881372	2882453	2881563
SPLIT Matte Black		2881404	2881405	2883145	2883153	2881407	2881406						
THRASHER Matte Black	2881446	2881378	2881380										

SETS

TIRES	CRAWLER XG 30" *rzr xp1000/turbo	ATTACK 2.0 28" *all rzr except 570 & 50"	ATTACK 2.0 30" *rzr xp1000/turbo	CRAWLER XG 28" *ALL RZR EXCEPT 570 & 50"	CRAWLER XR 32" *RZR XP1000/TURBO	HAMMER *rzr xp1000/turbo	WHITEOUT 30" *rzr xp1000/turbo
CYCLONE Accent	2883179	2883160	2883169	2883188	2883194	2883200	
CYCLONE Matte Black	2883178	2883159	2883168	2883187	2883193	2883199	
FLARE Accent	2883177	2883158	2883167	2883186	2883192	2883198	
FLARE Matte Black	2883176	2883157	2883166	2883185	2883191	2883197	
HALO Accent *Beadlocks pre- mounted	2883181	2883162	2883171	2883190	2883196	2883202	
HALO Matte Black *BEADLOCKS PRE- MOUNTED	2883180	2883161	2883170	2883189	2883195	2883201	
HEXLR MATTE BLACK *BEADLOCKS SOLD SEPARATELY	2883173	2883154	2883163	2883182	2882444	2881388	
WYDE Accent	2883175	2883156	2883165	2883184	2882446	2881402	
WYDE Matte Black	2883174	2883155	2883164	2883183	2882445	2881403	
WHITEOUT R15 Matte Black							2883172

LUGS

12MM X 1.5 SP	LINED LUG NUTS		3/8
» 16 SPLINED LUG NUTS WITH WRENCH 2879332	» 4 SPLINED LUG NUTS WITHOUT WRENCH 2879331	» SPLINED LUG WRENCH 2204966 XP 1000/TURBO,	» 16 F 287 570
XP 1000/TURBO, 900	XP 1000/TURBO, 900	900	

REPLACEMENT CAPS



» 2881205-458

POLARIS[®] CAPS » LUSTER 1521509-410 ALL WHEELS EXCEPT THRASHER, WYDE &

» LUSTER 1522243-410 THRASHER & HEXLR » MATTE BLACK 1522243-458

THRASHER & HEXLR



PREMIUM TIRE SEALANT

the whee

easy cleanup.

» 946 ML • 2830484

» 3.8 LITER • 2830485

» 19 LITER • 2830486

- Instantly seals and repairs rim, bead leaks, and punctures up to 6.4 mm on standard tires, and • Will not rust, corrode, or pit wheels • Creates permanent repair 19.2 mm on heavy ply tires Helps maintain air pressure for the life of the tire
- Remains fluid and effective in temperatures down to -43° C • Easily installed through existing tire valve stem with valve core Helps seal the tire bead against

removed • 100% water soluble for

» 19 LITER PUMP • 2830487

» 208 LITER • 2830489 » 1,041 LITER • 2830488 VALVES



COLBY VALVE SHORT ULTIMATE VALVE (2 PACK)



NEW


NEW

» 2883293

HEXLR » MATTE BLACK 1521509-521 ALL WHEELS EXCEPT

THRASHER, WYDE & HEXLR

PERFORMANCE/CLEARANCE



» 2880796-458



DOES NOT WORK WITH HIGH CLEARANCE A-ARMS

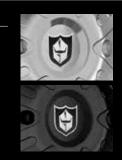
46

- 24 HEX LUG NUTS

IEX LUG NUTS

» 4 HEX LUG NUTS 2876754 570





PRO ARMOR® CAPS

- » LUSTER 5453209-410• ALL WHEELS EXCEPT THRASHER, WYDE & HEXLR
- » MATTE BLACK 5453209-458 ALL WHEELS EXCEPT THRASHER, WYDE & HEXLR
- » MATTE BLACK 1523063-458 WYDE
- » LUSTER 1523015-410 THRASHER & HEXLR
- » MATTE BLACK 1523015-458 THRASHER & HEXLR



HIGH-CLEARANCE A-ARM KIT

XP 4 1000/TURBO '14-18, XP 1000/TURBO '14-18


HIGH-CLEARANCE RADIUS RODS

» 2879523-458

XP 1000/TURBO '14-16, XP 4 1000/TURBO '14-16 2880560-XXX WILL FIT, 2879450-XXX WILL NOT FIT MY 17 RZR TURBO/1000 USE 12 MM BOLTS FOR THE RADIUS ROD AND MY16 BACK USE 10 MM, WILL NOT FIT ON MY17

T H E **P O W E R** O F

LIME SQUEEZE



VELOCITY BLUE

INDY RED











C





























WHITE

Ο



R









NO MODIFICATIONS

NEEDED FOR INSTALLATION. Add a custom look that sets you apart from the crowd. This custom cage offers all the safety standards and accessory mounting locations you need, but with a completely new look for your RZR[®]. Add even more customization with a rear plate and a roof.



» 2882558-458

BLACK	2881986-458
XP 1000/TURBC see dealer for d) '14–18. Freight charges ar etails
BARRICAD	E CAGE EXTENSI

FULL **ROHVA COMPLIANCE**

The Barricade Cage System meets ANSI/ROHVA 2016-1 ROPS standards, developed and tested by the Recreational Off-Highway Vehicle Association. VISIT ROHVA.ORG FOR MORE INFORMATION.

BARRICADE CAGE SYSTEM

- ROHVA-compliant, single-piece, fully-welded roll cage
- 7.6 cm lower profile than stock cage for true custom look
- High-quality powdercoat and E-coat finish
- Works with Polaris" Poly Half Windshield
- BLACK 2881986-458 ·

XP 1000/TURBO '14-18

BARRICADE **CAGE SYSTEM -**ROOF

- Protect yourself from the elements while adding style and color to your custom cage
- Easy installation with integrated fastening points
- High-quality powdercoated finish
- Lightweight aluminum

DLAGK	EUDEITE-4JU	
LIME SQUEEZE	2882172-630	
INDY RED	2882172-293	
VELOCITY BLUE	2882172-689	
BRIGHT WHITE	2882172-133	

XP 1000/TURBO '14-18

BARRICADE **CAGE SYSTEM -**EXTENSION

 High-quality powdercoat and E-coat finish • Integrated tie-down bar • Easy installation

2882171-458 BLACK


XP 1000/TURBO '14-18

BARRICADE CAGE SYSTEM -**REAR PLATE**

• Precision cut and formed from a rugged steel plate • Attaches quickly and easily to integrated fastening points

BLACK	2882173-458	•
LIME SQUEEZE	2882173-630	•
INDY RED	2882173-293	
VELOCITY BLUE	2882173-689	
BRIGHT WHITE	2882173-133	•

XP 1000/TURBO '14-18





EVERY POLARIS[®] ROOF IS ENGINEERED IN TANDEM WITH YOUR RZR[®]

to guarantee the best fit, finish and style in the industry. A roof is essential for keeping the elements at bay while you ride your favorite trails in comfort.

POLY

LOCK & RIDE POLY SPORT ROOF

Rigid injection-molded design to eliminate warping in highheat conditions

 Integrated mounting locations for lighting • Rugged, textured polyethylene construction for impact and abrasion resistance

 Aggressive styling to match the RZR* design

GRAPHIC SPORT ROOF

• Weighs only 5 kg (30% lighter than aluminum) • Easy installation

• Won't bend or break upon impact

with debris or other obstacles

• Sun roof lets some sunlight

through while keeping you shaded from the heat


ALUMINUM

ALUMINUM ROOF TOP SELLER

• Give your *RZR* ^{*} a sharp look with this brushed aluminum roof • Seals to the vehicle frame for the best protection and great integration with other RZR*

accessories

 Strong and durable 5051 aluminum construction for long-lasting, reliable protection





CANVAS ROOF

- Durable, heavyweight 652 grams polyester canvas construction
- Mold-resistant and UV-stable to resist fading for longlasting performance
- Installs quickly and easily with provided straps

4-SEAT

	2-SEAT	4-SEAT
BLACK	2880561	2880610
2-SEAT: 900 XC '15-	-17, S 900 '15–18, 900 '15-	-18, S 1000 '16–18

4-SEAT: XP 4 1000/TURBO '14-18, 4 900 '15-18

111





REAR FITMENTS XP 4 1000/TURBO '14-18, XP 1000/TURBO '14-18

REAR FITMENTS XP 4 1000/TURBO '15-18, XP 1000/TURBO '15-18

SPECTRA ORANGE	2881591-446	2881590-446
BRIGHT WHITE	2881591-133	2881590-133

REAR FITMENTS 900 XC '15–17, S 900 '15–18, 900 '15–18, 4 900 '15–18, S 1000 '16–18 Requires Low Profile Front Bumper

[2879449-XXX, 2881583-XXX]

REAR FITMENTS XP 4 1000/TURBO '14-18, XP 1000/TURBO '14-18 Requires Low Profile Rear Bumper (2880560-XXX, 2881589-XXX)

ANCHOR MOUNTS

Tougher than conventional nuts and bolts, Expansion Anchor Mounts are engineered into every RZR[®], allowing for a fast install.





BUMPER ANCHOR PACK

- 4 anchors and 2 Bumper End Caps included
- » 2205114



ALL POLARIS ENGINEERED" **BUMPERS HAVE BUILT-IN MOUNTING LOCATIONS** FOR LIGHTS. NO DRILLING NECESSARY.

 Connects the Upper Cab Frame Extension (2880411) with rear bumper, each sold separately

900 XC '15–17, S 900 '15–18, 900 '15–18, 4 900 '15–18, S 1000 '16–18

INTRUSION BAR

» 2879181

XP 4 1000/TURBO '14-18, XP 1000/TURBO '14-18, 900 XC '15--'17, S 900 '15-18, 900 '15-18, 4 900 '15-18, S 1000 '16-18 Will not work with any full windshield.

REAR CAB FRAME EXTENSION

» UPPER • 2880411 900 XC '15-17, S 900 '15-18, 900 '15-18, S 1000 '16-18

» LOWER • 2880412 900 XC '15-17, S 900 '15-18, 900 '15-18, S 1000 '16-18

TOUGH **.95 cm THICK** DESIGN WITHSTANDS THE TOUGHEST IMPACTS

111

111

11

////

111

HMW FRONT A-ARM **GUARDS**

» 2879454 XP 1000/TURBO '14-18, XP 4 1000/TURBO '14-18 » 2880274

S 1000 '16-18, 4 900 '15-18, S 900 '15-18, 900 XC 15-17 » 2880170 900 '15-18

HMW REAR TRAILING ARM **GUARDS**

» 2879496 XP 1000/TURBO '14-18, XP 4 1000/TURBO '14-18

WHEN PUSHING LIMITS

~

С Л

in punishing off-road environments, keep your RZR[®] protected from harsh hits and damage with an added layer of protection and peace of mind.

122

CUSTOM CONTOURED FOR A PERFECT FIT TO **RETAIN MAXIMUM GROUND CLEARANCE**

HMW SKID PLATE

» 2-SEAT • 2880290 900 XC '15-17, S 900 '15-18, 900 '15-18, 4 900 '15-18, S 1000 '16-18

» 2-SEAT • 2881615 XP 1000/TURBO '14-18 » 4-SEAT • 2880291 4 900 '15-18 » 4-SEAT • 2881725 XP 4 1000/TURBO '14-18


REAR A-ARM **GUARDS**

» 2880171 900 XC '15-17, S 900 '15-18, 4 900 '15-18, S 1000 '16-18 » 2880172 900 '14-18


LOW PROFILE **ROCK SLIDERS - STEEL**

• Plate steel construction, durable powdercoat finish

• Easy installation with expanded anchor mount



LOW PROFILE: NO LOSS IN GROUND CLEARANCE



	2-SEAT	4-SEAT
BLACK	2879498-458	2879940-458
LIME SQUEEZE	2881587-630	2881593-630
INDY RED	2881587-293	2881593-293
VELOCITY BLUE	2881587-689	2881593-689
SPECTRA ORANGE	2881587-446	2881593-446
BRIGHT WHITE	2881587-133	2881593-133

2-SEAT 2-SEAT XP 1000/TURBO '14–18, 900 XC '15–17, S 900 '15–18, 900 '15–18, S 1000 '16–18 4-SEAT XP 4 1000/TURBO '14–18, 4 900 '15–18



XXL FENDER FLARES

• Keep the mud, dirt, and debris from launching off the tires and into your face

• Includes 2

(FRONT ONLY)

» 2881985

XP 4 1000/TURBO '14-18, XP 1000/TURBO '14-18, 900 XC '15-17, S 900 '15-18, 900 '15-18, S 1000 '16-18

• Includes 2

» 2879938 XP 4 1000/TURBO '14–18, XP 1000/TURBO '14–18, 900 XC '15–18, S 900 '15–18, 4 900 '15–18, S 1000 '16–18

56


EXTREME KICK-OUT ROCK SLIDERS - STEEL

• Rugged steel protection and raceinspired styling

• Low-profile mounting location will not diminish ground clearance



4.45 CM DIAMETER STEEL TUBE CONSTRUCTION



	2-SEAT	4-SEAT
BLACK	2879456-458	2882079-458
LIME SQUEEZE	2881586-630	2882079-630
INDY RED	2881586-293	2882079-293
VELOCITY BLUE	2881586-689	2882079-689
SPECTRA ORANGE	2881586-446	2882079-446
BRIGHT WHITE	2881586-133	2882079-133

2-SEAT

2-SEAT XP 1000/TURBO '14–18, 900 XC '15–17, S 900 '15–18, 900 '15–18, S 1000 '16–18

4-SEAT XP 4 1000/TURBO '14–18, 4 900 '15–18



MUDFLAPS (FRONT ONLY)

FENDER FLARE KIT

- Stock replacement for 900 Models.
- Front & Rear Fender Flares (includes 4)
- » 2879434
- 900 '15–18

POLARIS **ALUMINUM DOORS**

 Single-piece stamped aluminum maximizes quality, fit and finish • More cockpit room with wide berth

 Gasket design eliminates rattling and creates a firm seal Available with RZR^{*}-matched graphics

» 2-SEAT • 2879510 XP 1000/TURBO '14-18, S 900 '15-18, S 1000 '16-18, 900 XC 15-17 » 4-SEAT • 2879943 XP 4 1000/TURBO '14-18, 4 900 '14-18

POLARIS[®] ALUMINUM DOOR GRAPHICS

	2-SEAT	4-SEAT	
TITANIUM METALLIC	2882129		
WHITE LIGHTNING	2882127	2882128	
TURBO CRUISER BLACK	2882126	2882125	
TURBO TITANIUM	2882124	2882123	
TURBO MATTE SUNSET RED	2882096	2882095	
TURBO VELOCITY BLUE	2883129	2883118	
BLACK PEARL	2883131	2883130	
TURBO BLACK PEARL	2883134		

2-SEAT: XP 1000/TURBO '17-18; 4-SEAT: XP 4 1000/TURBO '17-18



NEW





TITANTUM









TURBO

TITANIUM



LOWER DOOR

» 2-SEAT

2880207 ·

900 '15-18

• Covers the bottom of the door opening, shutting out water and dust

Durable plastic construction with steel frame

» 2-SEAT 2879509· XP 1000/TURBO '14-18, S 900 '15–18, S 1000 '16–18

» 4-SEAT 2879942 · XP 4 1000/TURBO '14-18, 4 900 '15–18



LOWER DOOR LINERS

» FRONT • 2879432 900 '15–18. Works with Lower Door Inserts (2880207).

» FRONT • 2879433 XP 4 1000/TURBO '14–18, XP 1000/ TURBO '14–18, 900 XC '15–17, S 900 '15–18, S 1000 '16–18. Works with Lower Door Inserts (2879509).

» REAR • 2880704 XP 4 1000/TURBO '14–18, 4 900 '15–18. Works with Lower Door Inserts (2879942).



UPPER DOOR LINERS

» FRONT • 2879996 900 '15-18

» FRONT • 2879431

XP 4 1000/TURBO '14–18, XP 1000/ TURBO '14–18, 900 XC '15–17, S 900 '15–18, 4 900 '15–18, S 1000 '16–18 » REAR • 2880703

XP 4 1000/TURBO '14-18, 4 900 '15-18



CANVAS UPPER HALF DOORS

- » 2-SEAT 2879902 XP 1000/TURBO '14–18, 900 XC '15–17, S 900 '15–18, S 1000 '16–18
- » 4-SEAT 2879946 XP 4 1000/TURBO '14-18, 4 900 '15-18

2015

UPPER DOOR NETS

» 2881654

XP 1000/TURBO '14-18, 900 XC '15-17, S 900 '15-18, S 1000 '16-18. Does not fit 127 cm.





WATCH.

ARGE **13 CM**



1080p FRONT AND REAR VIDEO CAMERAS

SHARE.



TAKE YOUR REARVIEW MIRROR BEYOND what you thought possible with this high-tech accessory. Record and share your ride, see what is behind you when backing up with the infrared night lighting.

 Installs easily: mount bolts right into the ROPS of your vohiclo

• Hard-mounted wide-angle front camera is adjustable to

• Neck-saving rear view camera keeps riders in view and assists when backing up accommodate viewing height

 Fully-functioning mirror with behind-glass display

High-resolution screen is easy to see in high- and low-light conditions

» 2881229

XP 4 1000/TURBO '14-18, XP 1000/TURBO '14-18, 900 XC '15-17, S 900 '15–18, 900 '15–18, 4 900 '15–18, S 1000 '16–18





FOLDING SIDE MIRRORS

- Includes left and right mirrors with mounting brackets and hardware
- Hinges feature breakaway design for tight trail conditions and easy trailering
- Mounts directly to factory roll cage at the bolt location, works with windshields and doors

» 2881198

XP 4 1000/TURBO '14–18, XP 1000/TURBO '14–18, 900 XC '15–17, S 900 '15–18, 900 '15–18, 4 900 '15–18, S 1000 '16–18

CONVEX REARVIEW MIRROR TOP SELLER

- Installs easily: mount bolts into your choice of pre-designated mounting locations on vehicle frame
- Convex design provides broad, expanded view of what's behind or alongside the vehicle
- » 2881540 XP 4 1000/TURBO '14–18, XP 1000/TURBO '14–18, 900 XC '15–17, S 900 '15–18, 900 '15–18, 570 S '17, 570 '12–18, 4 900 '15–18, S 1000 '16–18



REARVIEW MIRROR TOP SELLER

- Works with all roofs, soft tops and windshields
- » 2877945

XP 4 1000/TURBO '14–18, XP 1000/TURBO '14–18, 900 XC '15–17, S 900 '15–18, 900 '15–18, 570 S '17, 570 '12–18, 4 900 '15–18, S 1000 '16–18

WIDE-ANGLE REARVIEW MIRROR

- Stamped steel frame and backing plate with large 6.4 cm x 36 cm convex mirror
- Up to 10 degrees of adjustability to adjust to rider height or view preference
- Easy over-structure installation with stamped steel mounts

» 2881199

XP 4 1000/TURBO '14–18, XP 1000/TURBO '14–18, 900 XC '15–17, S 900 '15–18, 900 '15–18, 570 S '17, 570 '12–18, 4 900 '15–18, S 1000 '16–18




CONVEX DESIGN DELIVERS WIDE REAR VIEW



QUICK GLANCE, WIDE-ANGLE VIEWING FOR MAXIMUM VISIBILITY





Lightweight and flexible material is IMPACT-RESISTANT, providing long-term value and protection. Guarantees a TIGHT SEAL to keep out rain and dust. HARD COAT provides 30x more scratch resistance than regular poly.

HARD COAT POLY



FLIP-DOWN WINDSHIELD -HARD COAT POLY

- Versatile, adjustable windshield lets you choose full protection or open-air running
- Two-position design can be adjusted quickly without the use of tools

» 2881616

XP 4 1000/TURBO '14-18, XP 1000/TURBO '14-18, 900 XC '15-17, S 900 '15-18, 900 '15-18, 4 900 '15-18, S 1000 '16-18

• Easy to install and made

of tough polycarbonate

with scratch-resistant

hard coat

HARD COAT POLY

Impact-resistant polycarbonate windshield provides great visibility and protection from the elements

New vents allow for temperature regulation

» 2883111

XP 4 1000/TURBO '14-18, XP 1000/TURBO '14-18, 900 XC '15-17, S 900 '15-18, 900 '15-18, 4 900 '15-18, S 1000 '16-18

 Full windshield reduces driver fatigue and eye strain so vou can ride longer and feel better when the ride is done Installs and removes in

just minutes with new Lock & Ride" clamps

» 2883110

resistance

components

visibility

No frame for maximum

Integrates with all cab

XP 4 1000/TURBO '14-18, XP 1000/TURBO '14-18, 900 XC '15-17, S 900 '15-18, 900 '15-18, 4 900 '15-18, S 1000 '16-18

LOCK & RIDE FULL WINDSHIELD -

• Durable, optical-grade Fully seals to cab frame polycarbonate for and hood for optimized protection maximum impact

 Installs and removes in iust minutes with new Lock & Ride" clamps

LOCK & RIDE HALF WINDSHIELD -

 Provides protection and Lock & Ride® installs

delivers optimum quickly and easily airflow into the cat without tools Strong, durable, impact-resistant polycarbonate

Fully-sealed lower section of windshield to hood

» 2883109

XP 4 1000/TURBO '14-18, XP 1000/TURBO '14-18, 900 XC '15-17, S 900 '15–18, 900 '15–18, 4 900 '15–18, S 1000 '16–18

» 2883112 XP 4 1000/TURBO '14–18, XP 1000/TURBO '14–18, 900 XC '15–17, S 900 '15–18, 900 '15–18, 4 900 '15–18, S 1000 '16–18



Polaris[®] windshields feature Lock & Ride[®] technology, thanks to the NEW Lock & Ride[®] Cage Clamp. This innovative clamp allows for easy installation and easy removal of Polaris[®] poly windshields, eliminating fear of cracked trim when tightening.



REAR PANELS





» 2881613 900 XC '15-17, S 900 '15-18, 900 '15-18, 4 900 '15-18, S 1000 '16-18 » 2881614

XP 4 1000/TURBO '14-18, XP 1000/ TURBO '14-18 » 2878752 ALL 800 '14 MODELS



REAR PANEL - CANVAS

airflow

• 23 oz. polyester canvas is mold-resistant for long-term performance and UV-stable to resist fading

» 2880608 900 XC '15–17, S 900 '15–18, 900 '15–18, 4 900 '15–18, S 1000 '16–18

62



Superior OPTICAL CLARITY for a clear view. Laminated safety glass PROTECTS FROM SCRATCHES and provides automotive-level visibility.

GLASS

VENTED WINDSHIELD -

 7.6 cm vent opens and closes with onehanded operation-provides immediate vent-out and increased cabin

- Low profile steel frame minimizes obstruction to provide driver with maximum field of view
- Windshield is gasket-sealed to the frame to provide a leak - and whistle-free ride experience

GLASS

- Installs in minutes and integrates into a designated mounting position
- Laminate safety glass for excellent scratch resistance
- Windshield surface seals directly to the visor with no additional framework needed

WINDSHIELDS

 Increased visibility with a reduction of framework

» 2879447

XP° 4 1000/TURBO '14-18, XP 1000/TURBO '14-18, 900 XC '15-17, S 900 '15-18, 900 '15-18, 4 900 '15-18, S 1000 16-18

WINDSHIELD WIPER KIT

» 2879526

XP 4 1000 '14-18, XP '14-18, S 1000 '16-18, ALL 900 '15-18

REAR PANEL - MESH

» 2880409

900 XC '15–17, S 900 '15–18, 900 '15–18, 4 900 '15–18, S 1000 '16–18

» 2879507 XP 4 1000/TURBO '14-18, XP 1000/ TURBO '14-18

REAR RACE NET

» 2880408

900 XC '15–17, S 900 '15–18, 900 '15–18, 4 900 '15–18, S 1000 '16–18

» 2879936 XP 4 1000/TURBO '14-18, XP 1000/ TURBO '14-18

TAKE IT ALL STORE IT ALL

LOCK & RIDE **COOLER BOX**

Strong one-piece rotomolded construction for extreme durability

- Lid locks securely in place with rubber latches to protect cargo. Heavy-duty hinges and a weatherproof seal block moisture and dust
- Extra thick walls with pressure-injected insulation for maximum ice retention
- Chest can keep food and beverages cool for 48 hours or longer, depending on conditions
- Cargo box is UV-resistant so it won't fade in the sun
- Lock & Ride": Installs quickly and easily • Integrated grab handles make easy to carry to and from your RZR*
- » 45 L » 48 L 2881555 2881556 XP 4 1000/ TURBO '14-18 S 1000 '16–18, ALL 900 '15–18



BED D-RINGS » 2877460

XP 4 1000/TURBO '14-18



D-RINGS

» 2881544 LOCK & RIDE PLUNGER

» 2876420

» 2881193

XP 4 1000/TURBO '14-18, XP 1000/TURBO

4 900 '15–18, S 1000 '16–18

'14-18, 900 XC '15-17, S 900 '15-18, 900 '15-18,

- Integrated rear cargo box touting 65 liters of storage
- Secure latching lid with taut rubber strap tie-downs
- Lightweight design integrates seamlessly with RZR* Rear Cargo Bed
- Includes all mounting hardware for complete installation

UNDER-HOOD STORAGE BIN

• Perfect out of the way space for a tool kit, extra belt, tow straps corner knock-outs for bungee cords (not included) secures your cargo

» 2882080

XP 4 1000 '14-18, XP 1000 '14-18, 900 XC '15-17, S 900 '15-18, 900 '15-18, 4 900 '15-18, S 1000 '16-18











WIRE BASKET » 56.8 SHOWN 2882185

» 28.4 L 2882438



*YETI" is a registered trademark of YETI COOLERS, LLC

WHEELS » 2882180 56.8 L

COOLER



OVERHEAD BAG

» 2879516

XP 4 1000/TURBO '14-18, XP 1000/TURBO '14-18, 900 XC '15–17, S 900 '15–18, 900 '15–18, 4 900 '15–18, S 1000 '16–18

UPPER DOOR STORAGE BAG

» 2880612 XP 4 1000/TURBO '14-18, XP 1000/TURBO '14-18, 900 XC 15-17, S 900 '15-18, 4 900 '15-18, S 1000 '16-18



LOWER DOOR STORAGE BAG

» 60" • 2880613

XP 4 1000/TURBO '14–18, XP 1000/TURBO '14–18, 900 XC '15–17, S 900 '15–18, 4 900 '15–18, S 1000 '16–18. Requires lower door 2879509. » 50" • 2880616

900 '15-18. Requires lower door 2880207.



POLARIS NORTHSTAR[®] COOLERS

Polaris Northstar[®] coolers can survive just about anythingfrom extreme heat to a full-on bear attack. Ice will stay cold for hours on end, and anything inside will stay locked up tight.



19 LITER

99 LITER



PolarWall

20000



- 99 L **NEW**
- » GRAPHITE 2883426
- » DESERT 2883392

57 L

- » **NEW** GRAPHITE 2883425
- » DESERT 2881259

28 L

- » **NEW** GRAPHITE 2883424
- » DESERT 2881315

20 QT. (19 L) SOFTSIDE

- » GRAPHITE 2883390
- » 887 ML 2883394
- » 592 ML 2883393





- 56.8 L » 2882507 28.4 L

BOTTLE

OPENER

» 2882183

DIVIDERS/ CUTTING BOARDS

» 56.8 L Shown 2882184

INCLUDES TWO

2882186 INCLUDES ONE

» 28.4 L







CLICK-6 HARNESSES

- Racing-quality premium construction for the greatest security and protection
- Six straps hold a driver securely in place in all riding conditions
- One-click, quick-release buckle releases straps, allows easy egress

» DRIVER SIDE • 2882244 XP 1000/TURBO '14-18, 900 XC '15-17, S 900 '15–18, 900 '15–18, S 1000 '16–18

» PASSENGER SIDE • 2882245 XP 1000/TURBO '14-18, 900 XC '15-17, S 900 '15–18, 900 '15–18, S 1000 '16–18





RZR[®] SUBZERO 4

» 2882281 XP 1000/TURBO '14-18, 900 XC '15-17, S 900 '15-18, 900 '15-18, S 1000 '16-18

» 2882282 XP 1000/TURBO '14-18, 900 XC '15-17, S 900 '15-18, 900 '15-18, S 1000 '16-18

SEAT SLIDER

» 2879460 XP 4 1000/TURBO '14-18, XP 1000/TURBO '14–18, 900 XC '15–17, S 900 '15–18, 900 '15–18, 4 900 '15–18, S 1000 '16–18



LIMITED TIME OFFER RZR[®] NEON SIGN

SEAT ADJUSTER KIT

XP 4 1000/TURBO '14, 900 '14, 570 S '17, 570 '12–18

» 2877390

» 2882478

FLAG MOUNT

» 2877502 XP 4 1000/T XP 1000/TU

OFF-ROAD JACK KIT

» 2881201 XP 4 1000/TURBO '14–18, XP 1000/TURBO '14–18, 900 XC '15–17, S 900 '15–18, 900 '15–18 570 S '17, 570 '12–18, 4 900 '15–18, S 1000 '16–18





RIDE & REPAIR ESSENTIALS KIT

HORN KIT

» 2880416 XP 4 1000/TU XP 1000/TUF 900 XC '15-1

» 2877788

» 2881207 XP 4 1000/TURBO '14–18, XP 1000/TURBO '14–18, 900 XC '15–17, S 900 '15–18, 900 '15–18, 570 S '17, 570 '12–18, 4 900 '15–18, S 1000 '16–18







HALF WINDSHIELD

 Provides protection • Retains open-air from rain, debris and branches • Installs easily and securely

» 2877684

170 '09-18

riding environment • Adds sporty style



protective

Styling and finish

complement vehicle's look

» 2877813

170 '09-18

XP 4 1000/TURBO '14–18, XP 1000/TURBO '14–18, 900 XC '15–17, S 900 '15– 900 '15–18, S 1000 '16–18 » FRONT & BACK 2880415 XP 4 1000/TURBO '14–18 4 900 '15–18

C POLARIS

RZR[®] WHIP FLAG

ALL WEATHER FLOOR MATS

» FRONT 2880414

XP 4 1000/TURBO '14–18, XP 1000/ TURBO '14–18, 900 XC '15–17, S 900

'15–18, 900 '15–18, 570 S '17, 570 '12–18, 4 900 '15–18, S 10<u>00 '16–18</u>

» 2881468

FRONT BRUSHGUARD

- Strong, tough, and Protects front end of vehicle from impact
 - Easy bolt-on installation



SOFT TOP

- Adds sporty styling and offers protection Provides shade for
- Protects against rain, overhead branches, etc.
- Easy installation
- » 2877685 170 '09-18

riders



HARNESSES / 570 / 170



SPECIFIC NEEDS, SPECIFIC OILS

Polaris[®] invests millions in engine development, and part of that investment is making sure its lubricants-critical to engine performance-are the right formula for your specific engine. The amount of testing data and engineering resources used in developing Polaris[®] lubricants would overwhelm an aftermarket company. Therefore, the aftermarket must spec an oil to an industry-wide standard that must account for a variety of operating parameters.

PS-4 is designed specifically for Polaris® 4-cycle engines and has high film strength and wear protection under extreme loads and temperatures. Exclusive anti-wear additives protect engine parts with extra rust and corrosion protection.

PS-4 FULL-SYNTHETIC OIL

PS-4 OIL CHANGE KIT

» 61 L • 2876247

» 208 L • 2876246

»1249L·2878814

POLARIS ACE/ETX 325

330-500, SPORTSMAN

»2880913

» 2877473

550/850/1000

 PS-4 is optimal for ambient operating temperatures of -40° C to 38° C »1L·2876244

• Contains the correct

filter

» 2202166

» 2879323

amount of oil for your

vehicle and correct oil

SINGLE 570, TWIN 600,

RANGER/RZR 900/1000

TWIN 700, TWIN 800

PS-4 EXTREME-DUTY FULL-SYNTHETIC OIL » 3.8 L • 2876245 » 61 L • 2879003

· F3-4	EXCLUTE DULY IS
optim	nal for ambient
opera	ting temperatures
-18° C	to 53° C
»11.5	878920
»381	• 2878919
~ 0.0 L	COLOOTO

PS-4 EXTREME-DUTY OIL CHANGE KIT

 Contains the correct amount of oil for your vehicle and correct oil filter » 2879004 SINGLE 570, TWIN 600, TWIN 700 TWIN 800

» 2878924 330-500, SPORTSMAN 550/850/1000

» 208 L. • 2879002

» 1249 L • 2879001

» 2879324 RANGER/RZR 900/1000 » 2881697 RZR TURBO

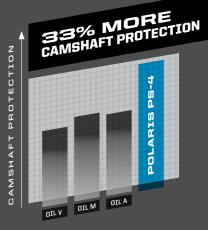
ORV MAINTENANCE KIT

• Includes: 1.4 L AGL, 1 L Angle Drive Fluid, .5 L Demand Drive Fluid, 89 ml tube of All-Season Grease » 2880425

POLARIS[®] PS-4 VS THE COMPETITION ULTIMATE ENGINE PROTECTION

nIL A OIL M DIL V

Polaris® PS-4 oils exceed the latest industry protection standard as set by the API, while the etition uses standards from years ago. Ou etary additives clean and protect critical engine parts under high operating temperatures.



When tested against competitive oils, camshaft bearing races and lobes exhibit less wear when protected by Polaris" PS-4 oil.

25% BETTER PROTECTION AT HIGH TEMPS PS-4

delivers 25% stronger viscosity protection for gears, pistons. cams and bearings vs 40wt. oils 50W

WHY VISCOSITY MATTERS: Polaris® engines are designed to operate using oils rated at a specific viscosity. Viscosity is the measure of an oil's ice to flow and shear and a way to gauge an oil's "film strength", which is a critical component in preserving engine life when an oil is subject to high heat or heavy loads.

40W

30W

ENGINEERED TO MAXIMIZE THE LIFE **OF YOUR RIDE**

All Polaris® fluids-from antifreeze to brake fluid-are developed for your vehicle. Trust the only fluids perfectly engineered for your needs.



AGL

A proprietary blend of additives designed to optimize Polaris" ORV transmission life. Extreme pressure additives protect gears, drive chain, and bearings from scoring and wear. Unlike typical gear case oils. AGL's unique viscosity range allows instant flow and film protection in extreme cold or high heat environments


»1L·2878068 » 9.5 L • 2878070 » 3.8 L • 2878069 » 208 L • 2879594

lubricant change interval schedules.

disulfide to accept the high shock universal inints

» 88.7 ML • Proper lubricant application and timing 2871515 will ensure optimal vehicle performance. Please refer to your owner's manual for

LUBE ACCESSORIES





GUN KTT

» 2871312

FITS 2871322 ALL-SEASON

AND 2871322

U-10INT 89 M

2D BATTERY-OPERATED

SIPHON PUMP Liquid transfer pumps 5.7 I /min suction

» 2830513

CARBON CLEAN

ethanol

corrosion

Polaris[®] Carbon

Clean prevents

stabilizes fuel,

systems and

combustions

and cleans fuel

injectors, piston

ring lands, intake

power • Use with gas, water, oil, and other

9.5 Liter bottles » 2871285

ADVANCED FUEL

Advanced Fuel Treatment prevents ethanol corrosion and stabilizes fuel for up to 2 years. Dualantioxidant formula protects against gum and varnish for easy starting » 355 ML • 2881416 » 9.5 L • 2881417

42200

fuel economy » 355 MI • 2881413

and improves

chambers. Helps maintain peak HP

FLEX SPOUT Convenient easy pour flex spout fits all Polaris" quart, gallon, and

DOT 4 BRAKE FLUID

Polaris" DOT 4 Brake Fluid is a high-quality brake fluid designed for use in Polaris" hydraulic brakes. Superior high-temp characteristics plus anti-corrosive additives extend the life of brake system components and provide consistent, positive braking

» 355 ML • 2872189

ANTI-FREEZE

Polaris[®] Extended Life Coolant contains organic acid technologies to prevent corrosion on metal components. eliminate scaling, and maximize cooling system performance

- »1L·2880514
- » 3.8 L 2880513
- » 208 L 2880512

DEMAND DRIVE FLUID

Engineered specifically for Polaris® ORV front drive systems. Provides positive 4WD engagement in extreme cold or high heat conditions. Unique friction additives protect internal components under heavy loads and promote positive engagement

»11.•2877922

»951.2877923

U-JOINT GREASE

Polaris" U-Joint Grease is a heavy-duty lubricant formulated with molvbder applications of Polaris" ATV shaft drive

» 414 ML • 2871551

» 2870465 ATTACHES TO 3.8 LITER OR 9.5 LITER BOTTLE FOR EASY, NO-DRIF DISPENSING

PUMP



PREMIUM GAS SHOCK OIL

» 1 L. • 2870995 » 9.5 L • 2872279 FOX® REBUILDABLE SHOCKS

10WT GAS SHOCK OIL

»1L·2874124 WALKER EVANS REBUILDABLE SHOCKS

ANGLE DRIVE FLUID

»1L·2876160 » 9.5 L • 2872276

SPORTSMAN, RANGER, RZR ANGLE DRIVE GEAR CASE SYSTEMS



CHAIN LUBRICANT

473 ML AEROSOL 2872348

ALI -SEASON GREASE TUBE

» 89 ML 2871322 » 414 ML 2871423

TREATMENT

		i i	0
POLAF	POLAS	POLARI	
	ADVA:	ADVANC	ED BEATMENT
Part California	P.D. 1998	PAL STANJES	Concession of the local division of the loca
		And and all and an and a second secon	And a second sec
PERMISSIO	POLANALDIN	PRAMILON	18 kr (29.5m) Part No. 2881438

SCENTED ADVANCED FUEL TREATMENT

- 29.5 ml pouch treats 18.9 Liters of fuel
- Scented formulas provide pleasant fragrance through the exhaust system
- Alcohol free: safe for all powerports applications
- » MINT 2881418
- » STRAWBERRY 2881419
- » UNSCENTED 2881420
- » 25 29.5 ML POUCHES OF EACH FORMULA • 2881421

FOR THE LIFE OF YOUR RIDE

POLARIS ENGINEERED[™] **DRIVE BELTS**

Polaris Engineered[™] belts deliver unmatched performance for your off-road vehicle. Our belts are developed and tested on all our engines for all environments and conditions. This ensures it doesn't merely fit your vehicle-it outperforms your expectations.



CHECK OUT OUR **PARTS FINDER ON POLARIS.COM** FOR EASY PARTS LOOK-UP. PARTS IDENTIFICATION. VIEWS OF ASSEMBLIES AND MORE!

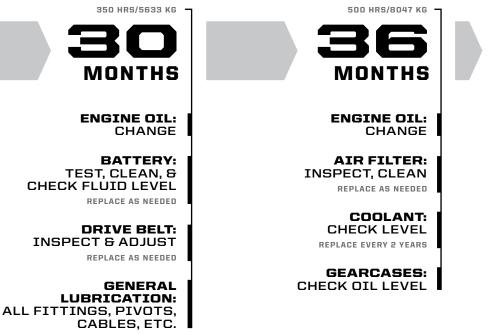
TESTED, PERFECTED

We test each belt on the intended vehicle - we don't try to make an existing belt "just work." The tolerances are tighter than aftermarket alternatives, meaning less heat for your engine, and you won't have to recalibrate your clutch in order to run at the engine's optimal RPM. Aftermarket belts fluctuate in and out of the optimal power band, which means more wear on your clutch and more maintenance needed to maintain power.

OUR INVESTMENT

We average **32,186** km of field testing and thousands of dyno hours on each engine to ensure the Polaris[®] drive belt on your machine gives you peak performance with each and every ride.

CHECK YOUR OWNER'S MANUAL FOR ADDITIONAL RECOMMENDED SERVICE ITEMS AND VEHICLE SPECIFIC TIMING



MAINTENANCE SCHEDULE



ENGINE OIL: CHANGE

BRAKE PADS & FLUID: **INSPECT & CLEAN** REPLACE AS NEEDED

> **SPARK PLUGS:** INSPECT REPLACE AS NEEDED

150 HRS/2414 KM 18

ENGINE OIL: CHANGE

MONTHS

BATTERY: TEST, CLEAN, & CHECK FLUID LEVEL REPLACE AS NEEDED

DRIVE BELT: **INSPECT & ADJUST** REPLACE AS NEEDED

TIRES: INSPECT CONDITION & PRESSURE



ENGINE OIL: CHANGE

DRIVE BELT: **INSPECT & ADJUST** REPLACE AS NEEDED

TRANSMISSION FLUID: CHANGE



ENGINE OIL: CHANGE

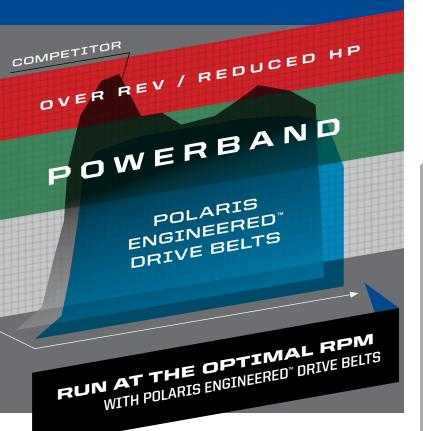
25 HRS/805 KM

GENERAL LUBRICATION: ALL FITTINGS, PIVOTS, CABLES, ETC.

> AIR FILTER: **INSPECT & CLEAN** REPLACE AS NEEDED

THE KEY TO KEEPING YOUR POLARIS® OFF-ROAD VEHICLE PERFORMING

as well as the day you brought it home is proper maintenance. Items like belts, filters and batteries represent only a few of these critical items engineered specifically by Polaris[®].



ARIS POWER



for running a single device with low wattage requirements. The 2000-watt generator runs multiple devices with added surge protection and start-up wattage. The 3000watt generator handles high-output needs and runs multiple devices. It also includes electric start for ease of use when needed.

WHICH GENERATOR FITS YOUR NEEDS?

	Startup Wattage	Running Wattage
140 CM LCD TV	0	150
CROCK POT	0	200
RADIO	0	50-200
LAPTOP	0	200-250
625W MICROWAVE	0	625
FRIDGE OR FREEZER	700	700
COFFEE MAKER	1300	800
SUMP PUMP: 1/3 HP	1300	800
BLENDER	1000	1000
ELECTRICAL GRIDDLE	0	1500
18.4 CM CIRCULAR SAW	1700	1400
AIR CONDITIONER	1500	1500

START by adding up the running watts

of everything you might power at the

same time. (use the chart on below)

NEXT, pick the device with the highest running watts, and add its starting watts to the previous total. NOW you have the total amount of watts you need from your generator. Select a generator with a slightly higher wattage.

POWERFUL, PORTABLE, DURABLE. These digital inverter generators are built to match your outdoor lifestyle, and are tested to the same rigorous standards as every Polaris® product. The 1000-watt generator is best



POLARIS POWER® INVERTER GENERATORS » 2000 WATT • P13GDGBNA

» 1000 WATT • P13GDGANA

» 3000 WATT • P13GDGCNA



POLARIS POWER[®] CABLE KIT

 Use a parallel cable kit to easily connect two Polaris Power[®] generators together to increase the total power available to a load » 3410281



POLARIS POWER® TIE-DOWN LEADS

• Secure your Polaris Power® Generator by inserting the Lock & Ride® Tie Down Leads into the handle and running a strap across to tie down the generator

- Secures Lock & Ride[®] accepting gear
- Safely provides a point for 2.5 cm wide tie down strap

» 2880959



POLARIS POWER[®] COLD WEATHER KIT

• Ensure smooth running of your Polaris® Generator in sub-zero temperatures

Prevents ice blockage in the crankcase breather tube, which may lead to operational issues including oil leakage

Installation required, no need to disconnect for warm weather operation

Exclusively designed for use with Polaris[®] P1000i & P2000i inverter

generators » 2881433



Corrosion inhibitors protect st rust and oxidation ing long-term storage. » 1 OUART • 2879383

POLARIS POWER[®] GENERATOR STORAGE COVERS

• Keep your generator looking like new with a strong, durable cover that is resistant to mold, mildew, tears and abrasions

» 1000 WATT » 3000 WATT COVER • 2686441 COVER • 2686443

» 2000 WATT COVER • 2686442





BatteryMINDer®

Make sure your vehicle's battery is properly maintained and ready for when you need it the most with a BatteryMINDer[®]. A tired battery is waiting for the perfect time to ruin your day, so make sure it gets charged and cycled properly. Easily one of the most essential pieces of equipment every garage needs.

BATTERYMINDER® 1510 1.5-AMP

rs weak batteries t temperature sensor de operating range s the battery will never charged or narged regardless of ature extremes	 Extends battery life up to four times when compared to new batteries not being properly charged or maintained over their lifetime Automatic full-time high frequency (not high voltage) pulse type desulfation 	• Bai Chi • Coi mu bai pei • Chi
	 Reverse polarity, short circuit, and over temperature protection 	• Ma » 28
0/1		

» 2830404

Performance Specialt AGM Sealed Batteries

overcharge, regardless how long connected

Guaranteed to never

• Ambier with wi

ensure be ovei

underc tempe

BATTERYMINDER® 2012 AGM 2-AMP Designed for High-

	· Amplenciemperature sensor
	with wide operating range
	ensures the battery will never
	be overcharged or
-	undercharged regardless of
f	temperature extremes
	 Maximizes battery life and
ion	

 Temperature compension ensures proper charge in hot or cold environments batteries

» 2830438



» 2830411

» 2830410

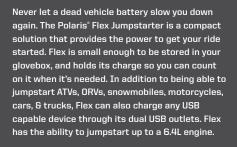


POLARIS[®] FLEX JUMPSTARTER

12,000 mAh capacity. Two 5V/2.1A USB outputs, 200-lumen flashlight and a digital battery life monitor. Includes storage case, smart jumper cables, car charger, wall charger, and user guide. 1-year limited warranty.

» 2830495





- er/Maintaine
- mplete with two mounting brackets for tiple vehicles/locations, fully-insulated ittery clips, and ring terminal-assembly for rmanent direct-to-battery attachment.
- arges. Maintains. Recovers 12-volt batteries
- tains up to four batteries at a time

30511

BATTERYMINDER® EZ CONNECT

- Allows for quick and easy connecting and disconnecting of your BatterMINDer[®], includes a set of ring terminals

BATTERYMINDER[®] 3.65 M CABLE

- Made with heavy-duty 16 gauge black zip cord featuring automotive SAE bullet cord featuring auto connectors

- Attaches to battery while in vehicle or for use on benchtop
- Guaranteed to never under- or overcharge
- Recovers and reconditions deeply discharged batteries automatically, using high-frequency pulse type desulfation circuitry
- Can extend battery life up to four times

BATTERYMINDER[®] SPLITTER

- A simple, safe, and affordable way to connect two batteries simultaneously for easy battery maintenance, cap includes a set of ring terminals
- » 2830409

BATTERYMINDER® RING TERMINAL

- Features 61 cm long 18-gauge wire
- Plug has standard .8 cm negative and .95 cm nositive terminals
- Replaceable 15-am in-line fuse for circuit protection
- Uses SAE quick connector and cap
- » 2830437

TOOL STORAGE SOLUTIONS

Give your tools a dedicated spot with a Polaris[®] offers two Complete the organizing with a properly sized rolling base. Extra-deep types of tops: strategically placed caddy. drawers are great for storing power Portable and tools and bulky items. permanent. CHOOSE YOUR BASE CHOOSE YOUR TOP UPGRADE PRILAPIE POLARIS POWER® Raise-and-**POLARIS**[®] TOOL CADDY release drawer **POLARIS**[®] 30" (76.2 см) pulls keep Hangs from fence rail of roller tool cabinets 30" (76.2 CM) PORTABLE vers secure 5-DRAWER when moving WORKSTATION al dependential ROLLER » SILVER • 2830430 CABINET • 78 cm W × 52 cm H RONNENCE Drawers use Tools not included × 44.5 cm D • 78 cm W × 104 cm H × 52 cm D » TEXTURED FINISH 2830405 Full-wic » TEXTURED FINISH * TOOLS NOT INCLUDED **POLARIS**[®] 2830406 BADGES POLARIS[®] HAND TOOL CADDY » RANGER* • 2830413 » SILVER • 2830431 **POLARIS**[®] POLARIS 41" (104 CM) PORTABLE WORKSTATION S.S. MOUND wo extra-deep drawers allow • 104 cm W × 55 cm H × 45 cm D **POLARIS**[®] POLARIS storage of large and bulky **41**" (104 CM) 11-DRAWER » TEXTURED FINISH **ROLLER CABINET** 2830407 FINISH YOUR GARAGE * TOOLS NOT INCLUDED • 104 cm W × 105cm H × 46 cm D » TEXTURED FINISH 2830408 POLARIS[®] » HIGH-GLOSS FINISH **POLARIS**[®] MAGNETIC PARTS TRAY POLARIS 2830451* **41**" (104 CM) STANDARD » SILVER • 2830432 **TOP CHEST** • 103 cm W × 52 cm H × 50 cm D POLARIS[®] 33" (84 CM) TELESCOPIC MAGNET » HIGH-GLOSS FINISH WIPES 2830450 **POLARIS**[®] » BLACK • 2830435 72" (183 см) POLARIS **19-DRAWER ROLLER CABINET** • 183 cm W × 120 cm H × 64 cm D POLARIS® 12" (30.5 CM) HI-TORQUE RATCHETING » HIGH-GLOSS FINISH 2830492* DRIVER » BLACK / BLUE • 2830434 POLARIS[®] 72" (183 CM) STAINLESS STEEL TOP • 183 cm W × 2.5 cm H × 64 cm D POLARIS[®] LED POCKET FLASHLIGHT » 2830496 2830402 Three extra-long drawers provide » BLACK • 2830436 storage for tools of all shapes and sizes 2830403 * Tools not included

DON'T FORGET THE

FINISHING TOUCHES



» RZR° <u>Not shown</u> 2830412



POLARIS® HEAVY-DUTY SCRUBBER





POLARIS" SHOP TOWELS

» 200 COUNT SHOP TOWEL Roll with dispenser

» 200 COUNT REFILL » 64 COUNT SHOP TOWEL REFILL • 2830440





ROLL IT WHERE YOU NEED IT

Inspired by the carts that top racing teams use, this cart offers the best in storage and portability. Whether in the shop or out in the field, your tools go where you need them the most.

TOOL CART

- Rolling design allows for maximum portability
- Multiple-depth drawers securely hold hand tools power tools and more • Mult
- Large tires for performance in all types of terrain
- Take your tools where you need them easily
 and securely
- » 79 CM WIDE X 49 CM DEEP X 100.3 CM HIGH 2830512

ELEVATE YOUR WORK





POLARIS[®] VEHICLE LIFT • Get fast, easy access • Raises vehicle up to to the underside of 81 cm to make your vehicle repairs & Manual and and easier pneumatic operation available • Dual-locking safety latch for added safety

» 547 KG 2830424

VEHICLE LIFT ATTACHMENTS » RZR[®]/RANGER[®] maintenance faster 2830428 » ATV/POLARIS ACE® 2830427 » SNOWMOBILE 2830426

POLARIS*

PREMIUM TIRE SEALANT

Instantly seals and repairs rim, bead leaks, and punctures up to .62 cm on standard tires,

Helps maintain air pressure foi the life of the tire

Helps seal the tire bead nst the whe

• 100% water soluble for easy clean

» 3.8 LITERS • 2830485 » 18.9 LITERS • 2830486

• Will not rust, corrode, or pit wheels • Creates permanent repair

Remains fluid and effective in eratures down to -43° C

 Easily installed through existing tire valve stem with valve core removed

» 18.9 LITER PUMP • 2830487

» 208 LITER • 2830489 »1041 LITER • 2830488

HOW IT WORKS

Tire sealant remains liquified inside your tire until a leak develops in the tire or

Once a leak occurs, the tire sealant rushes out of the tire and quickly creates a permanent solid plug.

> The sealant plug maintains the pressure of the tire so you can continue your ride.

KEEP IT CLEAN

PRE-TREAT

MUD SHIELD[®] PRE-TREATMENT

 Inhibits the adhesion of dirt, mud, and snow, making cleaning your vehicle faster and easier. » 473 ML AEROSOL

CLEAN

build-up.

» 946 MI

XP WASH[®] XP SPRAY WASH[®] Foaming, highly- Effortless biodegradable, concentrated wash easily removes the most stubborn and intense dirt

high-performance wash ideal for removing dirt, oils and carbon-simply spray on, spray off and go. » 946 MI

grease dirt and film

» 473 ML

SHINE

POLARIS[®] POLISH

• Easy protection and shine-spray on, wipe off, and go. For ideal us on painted and plastic surfaces. Contains carnauba wax. » 473 ML

» 473 ML

TRAILERING



RE

RZR[®] COVERS » 2880327 ·





POLARIS

- Three positions: flat, 45-degree angle or seated work stool
- Helps you perform any repair with ease
- Stay dry and warm away from cold, wet cement floors
- · Easily stores away when not in use
- » BLACK 2830429



» 143 KG

2830425

- and 1.91 cm on heavy ply tires

» 946 ML • 2830484



NEVER RUST SPRAY®

 Synthetic formula highly resistant to water protects against rust and corrosion while lubricating metal surfaces.

» 473 ML AEROSOL

ALL-PURPOSE CLEANER

 Professional grade, non-streak, foam formula cuts through leaving an invisible, dirt-resistant barrier for long-lasting results

GLASS CLEANER

- Heavy-duty foam non-streak formula cuts through grease, dirt, dried bugs and film leaving a crystal-clear dirt-resistant barrie for long-lasting results.
- » 473 ML

INSTANT SHINE & DETAILER

 Spray and wipe formula-cleans, polishes, and protects plastic and painted surfaces



SHOP CLEANERS

ALL-PURPOSE CLEANER PLUS

- Professional-grade formula removes built-up stains from shop floors, worl benches, and other hard surfaces. VOC-free, environmentally-friendly, and biodegradable
- » 3.8 L 2830414 » 19 L • 2830416

VEHICLE & EQUIPMENT WASH

concentrated professional grade formula powers through vehicle buildup dirt, and grease with a spot-free rinse. Treat up to 32 gals. Biodegradable.

» 3.8 L • 2830417 » 19 L • 2830422

HD CLEANER **& DEGREASER**

- sional-grade, biodegradable, aming formula dissolves and s tough stains and soils.
- » 3.8 L 2830418 » 19 L 2830420



TRI-FOLD RAMPS

- Ramp folds up for transport
- Capacity for up to 1,500 lbs (680.7 kg)
- Safety straps included
- » 183 CM × 130 CM 2875385 » 208 CM × 130 CM • 2875860

FOLDING ALUMINUM ARCHED RAMPS

- Ramp folds up for transport
- Capacity up to 1,500 lbs (680.7 kg)
- Safety straps included
- » 224 CM × 30 CM 2875387



TIE-DOWN RATCHET STRAPS

- 3.8 cm shock-strap ratchet with safety strap
- » 2859047-01 RED
- » 2859047-02 · BLACK



» 2880325 ·

» 2879373 · XP 1000

» 2879407-067 ·

79





TENACITY HELMET

- Injection-molded plastic • 1450 grams
- 14 intake and 8 exhaust
- vents for airflow • DOT and ECE Certified

» 2868624 • PINK XS-2XL

COOLING SHIRTS

• 100% Poly, chemical free patented fabric from CoolCore"

 Moisture wicking to keep you dry

Moisture transportation to keep you cool

• UPF 45+

» MEN'S • 2868753 GRAY/ORANGE • S-3XL

» WOMEN'S • 2868755 GRAY/PINK • S-3XL

509° ALTITUDE HELMET

- Thermo Poly alloy shell
- 1260 grams

• 8 intake/exhaust vents for airflow

DOT and ECE2205

Certified

» 2868539 • LIME S-4XL

ORV RIDING JERSEY

• 100% Poly

 Side mesh panels for venting

» 2868711 • BLUE/LIME S-3XL

ORV RIDING GLOVES

- Lycra panels provide flexibility in grip
- Soft flex graphics on knuckles for protection
- Lightly padded palm for comfort
- Machine washable
- » 2868712 BLUE/LIME

S-3XL

509° KINGPIN GOGGLE

• Quick-change lens technology Contoured triple layer

foam • Premium anti-fog &

anti-scratch coatings » 2868668 • ORANGE ONE SIZE

509° ALTITUDE CARBON HELMET

 Carbon fiber shell • 1100 grams

• Fidlock magnet closure

• 8 intake/exhaust vents for airflow

• DOT and ECE2205 Certified

» 2867814 • BLACK MATTE S-4XL

MEN'S SOFTSHELL JACKET

• Lined with 280 grams of fleece for warmth • Removable hood

Pit zips for venting

» 2868514 • BLACK S-3XL

FORCE HELMET

 Injection-molded plastic

- 1380 grams
- 11 intake and 4 exhaust vents for airflow
- DOT Certified
- » 2868839 BLUE XS-2XL

MID LAYERS

• Flexible pill-resistant poly fleece Ideal for layering

or on it's own » MEN'S • 2868512 BLACK • S-3XL » WOMEN'S • 2868516 BLACK • S-3XL



WOMEN'S *RZR*® VAPOR HOODIE

» 2868726 • BLUE S-3XL





WOMEN'S RZR® FULL ZIP

HOODIE » 2868722 ·

BERRY S-3XL AVAILABLE IN YOUTH

WOMEN'S **RZR**[®] CHEEKY TEE

» 2868774 · BURGUNDY HEATHER S-3XL

MEN'S RZR® DUNE TEE » 2868763 • BLUE

S-3XL

MEN'S RZR[®] MOUNTAIN SCENE CAP » 2868740 • BLACK • ONE SIZE





WOMEN'S RZR[®] DUNE TEE » 2868775 • NAVY HEATHER • S-3XL

MEN'S RZR[®] 4-SCENE TEE » 2868794 • CHARCOAL • S-3XL



MEN'S *RZR®* SOCAL CAP

» 2867892 • GRAY ONE SIZE

MEN'S *RZR®* FULL ZIP HOODIE

» 2868719 • GRAY

AVAILABLE IN YOUTH

S-3XL



MUD TEE » 2868766 • BLUE S-2XL

MEN'S *RZR®* LOGO CAP

» 2867889 • RED S/M » 2867969 • RED L/XL

MEN'S RZR® EDGE TEE

» 2868762 CHARCOAL S-3XL

» 2868772 • NAVY HEATHER S-3XL

RZR[®] PINT GLASSES

» 2866266





MEN'S *RZR*° CLASSIC TEE » 2868764 • RED S-3XL



MEN'S RZR®

MEN'S *RZR®* VAPOR HOODIE

» 2868717 • BLUE S-3XL

WOMEN'S *RZR®* TRAIL TEE



RZR[®] WATER BOTTLE

» 2866313 • BLACK

RZR° TOYS

- » 2866268 BLUE
- » 2866269 WHITE
- » 2868637 ORANGE

83



CAMO TRUCKER CAP

» 2868750 • CAMO ONE SIZE •

HUNTER HOODIE

» MEN'S • 2868716 Olive Heather S-3XL » WOMEN'S • 2868721 [Not showw] • OLIVE HEATHER

S-3XL

CAMO HOODIE

» WOMEN'S • 2867898 • CAMO • S-3XL » MEN'S • 2867879 [NOT SHOWN] CAMO · S-3XL





WOMEN'S ASYMMETRICAL HOODIE

» 2868596 • BERRY S-3XL

WOMEN'S V-NECK SCRIPT TEE

» 2868588 • GRAY S-3XL



MEN'S RETRO LOGO HOODIE » 2868577 • GRAY • S-3XL



MEN'S ROSEAU HOODIE » 2868576 • OLIVE S-3XL

WOMEN'S RETRO HOODIE » 2868592 • BERRY

S-3XL





MEN'S CAMO TEE

» 2868757 • CAMO S-3XL

MEN'S TEXTILE RIDING JACKET

» 2867875 • COFFEE S-3XL





CAMO WATER BOTTLE	CAMO COFFEE TRAVEL MUG	CAMO BOTTLE KOOZIE
» 2867962	» 2867961	» 2867964
CAMO CAN KOOZIE	CAMO STEERING WHEEL COVER	CAMO BOTTLE OPENER [NOT SHOWN]
» 2867963	» 2868663	» 2867965

RETRO CLOCK » 2868662

PINT GLASS SET OF 2

» 2866265

84

'MERICA RETRO CAP

» 2867757 • BLUE/RED • ONE SIZE

MEN'S RETRO TEE

» 2868571 • GRAY • S-3XL

WOMEN'S RETRO CAP

» 2868617 • GRAY • ONE SIZE

WOMEN'S 3/4 BASEBALL TEE

» 2868584 • GRAY/PINK • S-3XL



WOMEN'S FULL ZIP RETRO HOODIE

» 2868595 • CHARCOAL HEATHER S-3XL



HEX CAP » 2867766 • BLACK • ONE SIZE

MEN'S EST TEE

» 2868570 • BLACK • S-3XL

MEN'S HEX TEE

» 2868568 • NAVY • S-3XL

WOMEN'S SCRIPT CREW SWEATSHIRT

» 2868603 • CHARCOAL • S-2XL







WOMEN'S ROSEAU TEE » 2868586 · BLACK · S-3XL MEN'S MFG CO TEE » 2868776 • BLACK • S-3XL